

# **Contents**

	Page(s)
Corporate Information	2
Financial Highlights	3
Directors' Profile	4
Chairman's Statement	6
Management Discussion and Analysis	8
Investor Relations Report	16
Environmental, Social and Governance Report	17
Corporate Governance Report	25
Directors' Report	32
Independent Auditor's Report	38
Consolidated Statement of Profit or Loss	41
Consolidated Statement of Comprehensive Income	42
Consolidated Statement of Financial Position	43
Consolidated Statement of Changes in Equity	44
Consolidated Statement of Cash Flows	46
Notes to Financial Statements	48
Five-Year Financial Summary	122
Property Portfolio	123
Definitions	124

## **Corporate Information**

### **DIRECTORS**

### Executive directors

Mr. Cheung Chung Kiu (Chairman)
Dr. Lam How Mun Peter
(Deputy Chairman & Managing Director)
Mr. Woog Chi Koung (Deputy Chairman)

Mr. Wong Chi Keung (Deputy Chairman)

Mr. Leung Chun Cheong Mr. Leung Wai Fai

### Independent non-executive directors

Mr. Lam Kin Fung Jeffrey Mr. Leung Yu Ming Steven Dr. Wong Lung Tak Patrick

### **AUDIT COMMITTEE**

Mr. Lam Kin Fung Jeffrey (Chairman)

Mr. Leung Yu Ming Steven Dr. Wong Lung Tak Patrick

### NOMINATION COMMITTEE

Mr. Cheung Chung Kiu (Chairman)

Dr. Lam How Mun Peter Mr. Lam Kin Fung Jeffrey Mr. Leung Yu Ming Steven Dr. Wong Lung Tak Patrick

### REMUNERATION COMMITTEE

Mr. Leung Yu Ming Steven (Chairman)

Mr. Cheung Chung Kiu Dr. Lam How Mun Peter Mr. Lam Kin Fung Jeffrey Dr. Wong Lung Tak Patrick

### **AUTHORISED REPRESENTATIVES**

Dr. Lam How Mun Peter Mr. Leung Chun Cheong

### COMPANY SECRETARY

Ms. Cheung Fung Yee

### **WEBSITE**

www.ccland.com.hk

### **SECURITIES CODES**

### Shares

1224.HK

*USD300 million 5.20% guaranteed notes due 2025* 40850.HK

### **REGISTERED OFFICE**

Clarendon House 2 Church Street Hamilton HM 11 Bermuda

# HEAD OFFICE AND PRINCIPAL PLACE OF BUSINESS

25th Floor China Resources Building 26 Harbour Road Wanchai, Hong Kong

### **INDEPENDENT AUDITORS**

Ernst & Young Certified Public Accountants Registered Public Interest Entity Auditor

### **LEGAL ADVISORS**

#### Bermuda

Conyers Dill & Pearman

#### Hong Kong

Woo, Kwan, Lee & Lo Ronald Tong & Co

# SHARE REGISTRARS AND TRANSFER OFFICES

## Principal share registrar and transfer office

MUFG Fund Services (Bermuda) Limited 4th Floor North Cedar House 41 Cedar Avenue Hamilton HM 12 Bermuda

### Hong Kong branch share registrar and transfer office

Tricor Secretaries Limited Level 54 Hopewell Centre 183 Queen's Road East Hong Kong

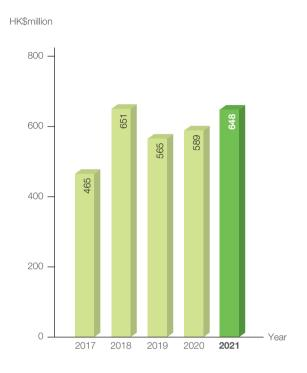
### PRINCIPAL BANKERS

The Hongkong and Shanghai Banking Corporation Limited Bank of China (Hong Kong) Limited Chong Hing Bank Limited Hang Seng Bank Limited The Bank of East Asia, Limited Industrial and Commercial Bank of China (Asia) Limited China CITIC Bank International Limited

# **Financial Highlights**

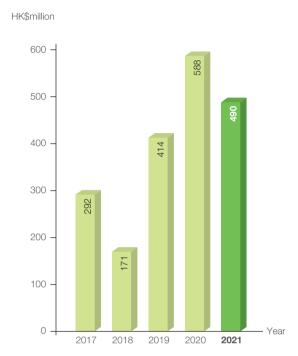
## **REVENUE**

Year ended 31 December



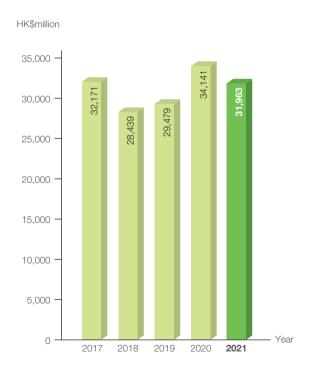
# PROFIT ATTRIBUTABLE TO SHAREHOLDERS

Year ended 31 December



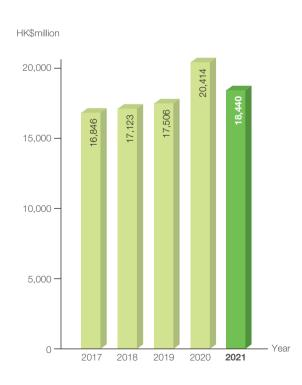
## **TOTAL ASSETS**

As at 31 December



## SHAREHOLDERS' EQUITY

As at 31 December



## **Directors' Profile**

### **EXECUTIVE DIRECTORS**

Mr. CHEUNG Chung Kiu, aged 57, was first appointed Executive Director of the Company on 22 June 2000 and became Chairman on 22 November 2006. He also serves as a Director of several subsidiaries of the Company. As Chairman, Mr. Cheung oversees the Group's entire business and is responsible for leading the Board and managing its work to ensure that the Board effectively operates and fully discharges its responsibilities. Mr. Cheung has a wide range of experience in investment and business management, including over 25 years of property development and investment experience, mainly in Hong Kong and in the PRC as well as other major cities globally including London and Sydney. In addition, Mr. Cheung is the chairman of The Cross-Harbour (Holdings) Limited ("CHH"), the shares of which are listed on the Stock Exchange. He is also a director of Windsor Dynasty Limited and Fame Seeker Holdings Limited, which are companies disclosed under the section headed "Discloseable Interests and Short Positions of Shareholders under the SFO" on page 35

**Dr. LAM How Mun Peter**, aged 74, was first appointed Executive Director of the Company on 3 June 1998 and became Managing Director and Deputy Chairman on 9 April 1999 and 22 November 2006 respectively. Dr. Lam is one of the founders of the Group established in 1989. He also serves as a Director of several subsidiaries of the Company. As Managing Director, Dr. Lam oversees the Group's business and is responsible for overseeing the Group's day-to-day management, recommending strategies to the Board, and determining and implementing operational decisions. Dr. Lam graduated from the University of Hong Kong with a bachelor's degree in Medicine and Surgery in 1972. He is a fellow of the Royal College of Surgeons of Edinburgh and the American College of Surgeons. In addition to his extensive experience in medical practice, Dr. Lam has over 30 years of extensive experience in corporate management, real estate and investment.

Mr. WONG Chi Keung, aged 66, was appointed Executive Director and Deputy Chairman of the Company on 1 March 2016. He also serves as a Director of several subsidiaries of the Company. Mr. Wong oversees the Group's property development and investment business and is responsible for recommending investment strategies to the Board. He holds a degree of Doctor of Philosophy in Business from Honolulu University and is a professional member of the Royal Institution of Chartered Surveyors, and a member of The Hong Kong Institute of Housing and the Chartered Institute of Housing. He is a fellow member of Hong Kong Institute of Real Estate Administrators and The Hong Kong Institute of Directors and an honorary fellow of Guangxi Academy of Social Sciences. Mr. Wong has held senior executive positions with various leading property companies and property consultant firms in Hong Kong in the past 30 years. In addition, Mr. Wong is currently an executive director of CHH and an independent non-executive director of Water Oasis Group Limited, the shares of which are also listed on the Stock Exchange.

Mr. LEUNG Chun Cheong, aged 72, was appointed Executive Director of the Company on 3 June 1998. He also serves as a Director of several subsidiaries of the Company. Mr. Leung joined the Group in 1995. He is mainly responsible for overseeing the Group's financial management and financial functions and governance. Prior to joining the Group, Mr. Leung had held senior positions in multi-national companies and audit profession in Hong Kong. He has over 35 years of extensive experience in taxes and auditing, due diligence and governance, and management. Mr. Leung is a fellow of the Association of Chartered Certified Accountants in the United Kingdom and an associate of the Hong Kong Institute of Certified Public Accountants.

Mr. LEUNG Wai Fai, aged 60, was appointed Executive Director of the Company on 3 December 1999. He also serves as a Director of several subsidiaries of the Company. Mr. Leung is mainly responsible for the financial planning of the Group's business as well as overseeing its corporate finance and management. Mr. Leung graduated from the University of Wisconsin-Madison, the United States of America with a bachelor's degree in Business Administration in 1985, and is a fellow of the Hong Kong Institute of Certified Public Accountants and the Association of Chartered Certified Accountants in the United Kingdom. He has over 30 years of extensive experience in planning and advisory as well as accounting and financial reporting. In addition, Mr. Leung is an executive director of CHH.

### INDEPENDENT NON-EXECUTIVE DIRECTORS

Mr. LAM Kin Fung Jeffrey, GBS, JP, aged 70, was appointed Independent Non-executive Director of the Company on 3 June 1998. Mr. Lam holds a bachelor's degree in mechanical engineering from Tufts University in the United States. He has over 30 years of experience in the toy industry and is currently the Managing Director of Forward Winsome Industries Limited which is engaged in toy manufacturing. Mr. Lam was awarded a Gold Bauhinia Star by the Government of the HKSAR in 2011. He also holds a number of public and community service positions including Member of the National Committee of the Chinese People's Political Consultative Conference, Member of the Legislative Council and Non-Official Member of the Executive Council in Hong Kong, Chairman of Independent Commission Against Corruption Complaints Committee, Director of The Hong Kong Mortgage Corporation Limited, and General Committee Member of the Hong Kong General Chamber of Commerce. In addition, Mr. Lam is currently an executive director of Hong Kong Aerospace Technology Group Limited and an independent non-executive director of Analogue Holdings Limited, China Overseas Grand Oceans Group Ltd., China Strategic Holdings Limited, Chow Tai Fook Jewellery Group Limited, the shares of all these companies are listed on the Stock Exchange.

Mr. LEUNG Yu Ming Steven, aged 62, was appointed Independent Non-executive Director of the Company on 1 October 2007. Mr. Leung holds a master's degree in Accountancy from Charles Sturt University in Australia and a bachelor's degree in Social Science from the Chinese University of Hong Kong. He is a fellow of the Institute of Chartered Accountants in England and Wales, a certified practicing accountant of CPA Australia and a fellow of the Association of Chartered Certified Accountants in the United Kingdom, the Hong Kong Institute of Certified Public Accountants and the Taxation Institute of Hong Kong. Mr. Leung is a practicing certified public accountant in Hong Kong. He previously worked in Nomura International (Hong Kong) Limited as an assistant vice-president in the International Finance and Corporate Finance Department. He commenced public practice in auditing and taxation in 1990 and is currently the senior partner of a firm of certified public accountants. He has over 30 years of experience in assurance, accounting, taxation, financial management and corporate finance. Mr. Leung is an independent non-executive director of Suga International Holdings Limited, Y. T. Realty Group Limited and CHH, the shares of all these companies are listed on the Stock Exchange.

**Dr. WONG Lung Tak Patrick**, BBS, JP, aged 74, was appointed Independent Non-executive Director of the Company on 1 October 2007. Dr. Wong is a Certified Public Accountant (Practicing) and a Certified Tax Adviser in Hong Kong and also a Chartered Secretary in the United Kingdom and in Hong Kong. He is currently the Managing Practising Director of Patrick Wong CPA Limited. He has over 40 years' experience in the accountancy profession. Dr. Wong holds a Doctor of Philosophy in Business degree, was awarded a Badge of Honour by the Queen of England in 1993 and was appointed a Justice of the Peace in 1998. He was also awarded a Bronze Bauhinia Star by the Government of the HKSAR in 2010. Dr. Wong is an independent non-executive director of Galaxy Entertainment Group Limited, Sino Oil and Gas Holdings Limited, Water Oasis Group Limited and Winox Holdings Limited, the shares of all these companies are listed on the Stock Exchange.

## **Chairman's Statement**

### To our shareholders,

I am pleased to present the annual results of the Group for the year ended 31 December 2021.

For the year ended 31 December 2021, the Group recorded a consolidated revenue of HK\$648.1 million (2020: HK\$588.8 million) and a net profit for the year of HK\$490.1 million (2020: HK\$588.2 million), representing an increase of 10.1% and a decrease of 16.7% respectively compared to those of last year. The profit attributable to shareholders for the year was HK\$490.1 million (2020: HK\$588.2 million). The basic earnings per share for the year was HK12.62 cents (2020: HK\$5.15 cents).

### **BUSINESS REVIEW**

The Group has property investment and development projects in several major cosmopolitan cities, namely, London, Melbourne, Hong Kong and key cities of the PRC.

In the first half of the year, the COVID-19 pandemic continued to create disruption to many businesses and put pressure on the sustainability of operating cash flows. The Central London lettings market was hard hit by the pandemic. With the successful implementation of the vaccination programme, the removal of lockdown restrictions is allowing the economy to recover and has boosted consumer and business confidence. The letting activities across the London office market have since steadily picked up.

The Group's two commercial properties in Central London continue to show consistent performance, being almost fully let at all times throughout the year. Rent reviews for some of the units in The Leadenhall Building and One Kingdom Street were conducted during the year. The weighted average increase in rental rates achieved was 3%. Despite the uncertainty during the pandemic, the Group's rent collection has remained strong with 97% of rent collected in 2021. This reflects the Group's close relationships and rapport with the tenants.

The Group's investment property, One Kingdom Street, met a slight fall of 2.3% in valuation as at 31 December 2021 amounting to a fair value loss of HK\$72.7 million due mainly to a relatively shorter weighted average of unexpired lease terms in the property. However, the fully-let premises with stable rental income still attained an annual rental yield of 5.3%. The Leadenhall Building, the core investment property for the Group, also performed well with its valuation slightly increasing by GBP3.0 million (HK\$31.6 million) and generating good income growth.

The Group proceeded as planned on the development of the Whiteleys Project and the Nine Elms Square Project.

For the residential property market in the UK, with affordability driven by the stamp duty holiday, buyer demand was still above average, whereas in Central London, demand is rising as international travel restrictions are lifted.

The gradual revival of consumption and investment sentiments in the PRC has helped to stabilize the Hong Kong economy. The listing boom in 2020 has strengthened Hong Kong's position as an international financial centre, which is expected to drive the rentals and sales of offices in Hong Kong.

In June 2021, the Group participated in a joint venture to develop a commercial property project located in East Kowloon, Hong Kong, The Group has a 15% effective interest in the joint venture development project. Total investment cost, net of financing, amounted to HK\$906 million as at the year end and added an attributable area of 264,000 sqf to the Group's property portfolio.

This acquisition, together with the Nine Elms Square and Whiteleys development projects in Central London, UK, will provide the solid foundation of the Group's growth over the next few years.

Post year end, the Group acquired a 32% effective interest in a residential property project in Shouson Hill Road West, Hong Kong, compsisting of 15 luxury detached houses with an approximate gross floor area of 88,000 sqf through a joint venture at an investment cost of approximately HK\$838 million.

The PRC has seen stable home demand in urban cities in locations where there are good transport connections. During the year, the Group entered into a joint venture agreement to develop a property project located in Yancheng City (鹽城市), Jiangsu Province (江蘇省), PRC. The Group's total committed investment cost amounted to RMB496 million. The Group also entered into an agreement for a 34% interest in a joint venture of a commercial and residential development project in Jiangmen City (江門市), Guangdong Province (廣東省), PRC with a total investment cost of RMB703 million.

Elsewhere, in Australia, Melbourne was locked down again in the late first half of the year. It will likely take a longer time for the office market to turn around from the downturns. With a successful vaccination rollout, stabilisation may come when the economic momentum and the labour market improve as the office workers return to work in their offices.

During the year, the Group successfully raised US\$300 million through the issue of 5.2% Guaranteed Notes due 2025 which was many times oversubscribed. The proceeds, after deducting the issue expenses, was used for the redemption of the Guaranteed Notes due June 2022 with the remaining proceeds earmarked for general working capital of the Group.

# **Chairman's Statement**

### **OUTLOOK**

The United Kingdom is stable post Brexit, economically prosperous, and as companies adapt to the new regulatory environment, there is a strong belief that London will remain as a global centre for trade and finance.

The Central London residential leasing market was once hard hit by the pandemic. As corporate relocations returned and workers moved to be closer to their offices, new tenancies concluded were above the past average. At the same time, housing demand strengthened by the stamp duty holiday has driven record levels of buyer activity. These trends appear to persist and continue to support property prices in the near term.

The office leasing market remained constrained as the impact of the pandemic continued to influence tenancy decisions. The pace of the contraction in demand slowed in late 2021. However, the leasing business of the Group is resilient as its property portfolio is nearly fully let to quality occupiers on long leases, due to the pristine quality of the portfolio and the Group's astute management.

The Hong Kong housing market is booming despite the COVID-19 and unemployment situations have improved. The Group believes that buyers' demand and momentum will remain strong in the near term.

The Hong Kong government has put heavy emphasis on infrastructure constructions in the northern part of Hong Kong which is crucial for the development of Kowloon East CBD into a viable office hub. The Group's investments in the Kowloon East CBD would appeal to tenants and benefit from the demand pickup in the future, in line with the development pace of the Kai Tak Development Area.

In the PRC, the Group will concentrate its resources in monitoring the ongoing performance of existing joint venture projects.

In response to Melbourne recovering from the lockdown, businesses are making forward plans for their operations in the period subsequent to the pandemic. Leasing activity is expected to pick up in the Melbourne CBD office leasing market.

Looking ahead, the prospect that interest rates may rise to tackle rising inflation may slow economic recovery from the pandemic. In such circumstances, the Group will adhere to its prudent strategy of achieving asset growth. The Group will continue to enhance its property business and explore global opportunities to strengthen its recurrent income base.

## **ACKNOWLEDGEMENTS**

I would like to express my sincere appreciation to the Board, management and staff for their diligence, loyalty and dedication. I am grateful to our shareholders, strategic partners and bankers for their support and trust which have contributed towards the Group's success.

Cheung Chung Kiu

Chairman

Hong Kong, 22 March 2022

### **RESULTS**

The Group achieved a consolidated revenue of HK\$648.1 million, representing an increase of approximately 10.1% compared to HK\$588.8 million in 2020. The Group's net profit for the year was HK\$490.1 million (2020: HK\$588.2 million). The profit attributable to shareholders for the year was HK\$490.1 million (2020: HK\$588.2 million). The basic earnings per share for the year was HK12.62 cents (2020: HK15.15 cents).

### FINAL DIVIDEND

The directors are pleased to recommend a final dividend of HK\$0.02 (2020: HK\$0.02) per ordinary share to shareholders who are registered on the Register of Members of the Company at the close of business on 27 May 2022. Subject to approval at the Company's forthcoming AGM, dividend warrant will be sent to shareholders on or about 6 June 2022.

## **CLOSURE OF REGISTER OF MEMBERS**

The Register of Members of the Company will be closed from Monday, 16 May 2022 to Thursday, 19 May 2022, both days inclusive, for determining the eligibility of shareholders for attending and voting at the AGM. In order to qualify for attending and voting at the AGM, all transfer documents accompanied by the relevant share certificates should be lodged for registration with Tricor Secretaries Limited at Level 54, Hopewell Centre, 183 Queen's Road East, Hong Kong no later than 4:30 p.m., Friday, 13 May 2022.

The Register of Members of the Company will also be closed from Wednesday, 25 May 2022 to Friday, 27 May 2022, both days inclusive, for determining the eligibility of shareholders for the proposed final dividend. In order to qualify for the proposed final dividend, all transfer documents accompanied by the relevant share certificates should be lodged for registration with Tricor Secretaries Limited of above address no later than 4:30 p.m., Tuesday, 24 May 2022.

### **BUSINESS REVIEW**

### **Revenue and Operating Profit**

Operating revenue for the year ended 31 December 2021 rose by 10.1% to HK\$648.1 million, which was mainly driven by the appreciation of the GBP against the HK\$ by approximately 7% during the year. Rental income amounted to HK\$512.0 million, representing 79.0% (2020: 81.7%) of the total revenue.

The rental collection throughout the year remained very strong. The Group's average rental collection rate for the year was 97% (2020: 97%). The shortfall was related to several tenants' ongoing negotiation through the rent deferral support programmes.

The Group's investment property portfolio is well positioned to withstand the disruption caused by the COVID-19 pandemic. However, there is still a certain degree of uncertainty surrounding the portfolio's year end valuation. The property portfolio valuation fell slightly by GBP3.65 million (HK\$38.4 million) or 0.3%. This was related to One Kingdom Street, due to its relatively shorter weighted average of unexpired lease terms in the property. However, One Kingdom Street is fully-let with an annual rental yield of 5.3%. The Leadenhall Building has performed well with its valuation increasing slightly by GBP3.0 million (HK\$31.6 million) and is generating good rental growth.

The treasury investment segment recorded realized losses of HK\$229.2 million (2020: realized profits of HK\$3.9 million) and fair value losses of HK\$179.8 million (2020: fair value gains of HK\$445.7 million) from its investment portfolio covering equity shares, debt instruments and fund investments during the year.

Other income and gains for the year were HK\$324.4 million (2020: HK\$781.8 million), due largely to interest received from the loan contributions to fund development expenditure of associated companies, fair value gain on interest rate swap contracts associated with financing activities, and the gain on disposal of subsidiaries. Other expenses were HK\$409.0 million (2020: HK\$116.2 million), including HK\$229.2 million realized losses and HK\$179.8 million fair value losses separately disclosed under the treasury investment segment category above.

The Group's share of joint venture profit was HK\$202.3 million (2020: HK\$71.5 million), predominantly due to higher profits from the Whiteleys Project associated with the increase in investment amount.

The Group's full year net profit decreased by 16.7% to HK\$490.1 million (2020: HK\$588.2 million) mainly due to total realized losses and unrealized fair value losses on investment portfolio of HK\$409.0 million (2020: total gains of HK\$449.6 million), and partially offset by the reversal of tax provision of HK\$599.6 million in relation to the Group's strategic disposal of the property projects in prior years.

## **Investment Properties**

As at 31 December 2021, the Group owns two high-quality commercial properties in the United Kingdom and one project in Australia through its subsidiaries and a joint venture respectively for rental income purpose. In terms of area, the United Kingdom assets accounted for 74% of the portfolio while 26% was contributed by the joint venture in Melbourne.

## **United Kingdom**

The Group's two commercial buildings, namely The Leadenhall Building and One Kingdom Street, are located in Central London, the prime financial and insurance districts in the United Kingdom. These two buildings are the Group's core rental assets and continue to contribute a strong and stable revenue income. Both buildings, with an approximate total leasable area of 875,000 sqf, were almost fully leased as at 31 December 2021.

During the year, the Group generated a rental income of HK\$512.0 million (2020: HK\$481.0 million) from its investment properties in the United Kingdom. Despite the uncertainty related to disruptions to businesses as a result of the pandemic, the Group's rent collection during the pandemic has been strong with 97% of rent collected for the year 2021 (2020: 97%). This performance reflects the quality of and the Group's strong relationship with the occupiers of its investment properties. Rent reviews in the year were settled for The Leadenhall Building and One Kingdom Street concerning a total of 119,000 sqf at an average of 2.6% and 4.9% above passing rent respectively.

The Group's asset management actions have continued to increase the resilience of its property portfolio by further improving income diversification through a diverse occupier base by types of business.

### The Leadenhall Building

The Leadenhall Building, a skyscraper with a height of 225 metres (738 feet), is one of the iconic buildings in the Central London district. The building's distinctive wedge-shaped architectural design has created a number of specific spaces to cater to the different needs of the tenants' businesses. The combination of modern offices and food experiences in the neighborhood enables tenants' businesses to enjoy stable growth and fulfill the desire of talented people to work there. This 46-storeyed office building is the trophy asset of the Group and will be held by the Group as an investment property for long term capital growth. It comprises approximately 610,000 sqf of office and retail space, and is almost fully multi-let with a weighted average unexpired lease term of approximately 9.1 years with over 7.2 years on a term-certain basis. The building's tenant base includes a number of renowned international insurance companies alongside other financial institutions, technology,



Entrance lobby of The Leadenhall Building

and professional service businesses. The current annual rental income of The Leadenhall Building is in the region of GBP39.8 million (2020: GBP39.7 million). As at 31 December 2021, 96% of the office space was leased. The rental yield is approximately 3.5% per annum.

As the pandemic continued during the year, the events team curated a series of virtual webinars and group exercise classes. The regular newsletters were updated to include advice regarding working from home and how to best adapt to cope with the ongoing restrictions and changes in working environment. These initiatives were well received by occupiers.

### One Kingdom Street

Just 15 minutes to Oxford Street or Heathrow Airport, One Kingdom Street is situated in Paddington Central, a place comprised of dining, office and residential blocks, hotel, retail and entertainment amenities. The building itself features elegant glazed exteriors and a high quality functional entrance hall, while above, 265,000 sqf of superior office space is spread over nine floors. From the ingenious architectural design, a huge amount of natural light is receivable in every office to create a productive and enjoyable working environment.

One Kingdom Street offers approximately 265,000 sqf of Grade A office accommodation and some parking spaces, with a current annual rental income of approximately GBP15.4 million (2020: GBP15.0 million), equivalent to an annual yield of 5.3%. The building is fully leased to reputable major tenants.



One Kingdom Street

The Group strives to provide its tenants with a safe, secure and comfortable office environment. It takes a hands-on approach to managing its properties, stressing open and frequent communications to ensure tenant needs are met speedily and effectively. Numerous initiatives, such as newsletters, special events and other initiatives, are aimed at building a community within the property.

All live events were suspended while the nationwide lockdown continued. Various community/occupier engagement events were carried out online, including a Spanish for Business course which proved extremely popular amongst occupiers.

### Australia

In addition, the Group has expanded its asset base to Melbourne, Australia. Looking ahead, the presence in the Australian market further diversifies the Group's businesses and provides the opportunity for additional growth going forward.

### 85 Spring Street, Melbourne

The building is positioned within Melbourne's commercial and business centre where thriving cultural scenes, theatre and art facilities and shopping destinations are located within walking distance. The property has a site area of 13,358 sqf and is planned to develop into a Grade A commercial building with a lettable area of approximately 307,000 sqf. The building benefits from dual street frontages, with direct access to the Parliament Train Station. The acquisition cost amounted to AUD112 million in which the Group has a 41.9% effective interest.

### **Joint Ventures**

As at 31 December 2021, the Group has seven property projects operating through joint ventures, two projects with over 1.1 million sqf of attributable development space in London, two projects with approximately 0.4 million sqf in Hong Kong and three projects with approximately 9.4 million sqf in the PRC.

The Group's total investments in joint venture projects increased to HK\$8.7 billion as at 31 December 2021, up from HK\$5.2 billion as at 31 December 2020. The increase was largely due to the contributions to fund ongoing development expenditures, in particular for the development of Nine Elms Square and the Whiteleys Projects, and commitments made in new joint ventures in the year. Steady progress has been made with the two development projects in the UK.

### London

The Group's presence in London's development business through its ownership interests in Nine Elms Square and Whiteleys projects continues to drive value for its shareholders. Amidst the pandemic impact and travel restrictions, the Group considers the sales performance of these projects satisfactory. As at 31 December 2021, a total of 109 residential units for over GBP186 million in the Nine Elms Square project was pre-sold. Through 2021, the Group earned a total of GBP22.0 million in the Whiteleys project. The Whiteleys project pre-sold 23 residential properties, totalling approximately 34,800 sqf for an aggregate sales price of GBP113.1 million at the year end.

## Nine Elms Square

Just south of the River Thames, the 10-acre former New Covent Garden Flower Market site is now being redeveloped as Nine Elms Square, a mixed-use development featuring 12 residential buildings, ranging in height from 4 to 53 storeys, and a park that will run from the Vauxhall Bridge to the Battersea Power Station. When fully completed, Nine Elms Square comprises 1,500 luxury residential units with a total saleable area of approximately 1.7 million sqf, including three primary towers which rise up to 53 storeys above basement, providing exceptional panoramic views over London, extending from the Thames and the London Eye to the new American Embassy. Other facilities include a luxurious grand club house, landscaped gardens, restaurants, retail outlets and commercial spaces.

Construction progressed well in the year although the recent lockdown associated with the COVID-19 pandemic had required social distancing on site and slightly delayed construction. The development will be completed in phases over the coming years. Based on current working timetable, the Group anticipates Phase I of the project to be completed from the middle of 2022 to 2023. Phase I comprises 3 residential towers delivering approximately 680,000 sqf.

Presales of Phase I was started in 2020 with satisfactory response. With the successful vaccine rollout and availability of low mortgage rates, buyer demand was above average and is likely to continue into 2022. Suspension of international travel has shut out overseas buyers. As Britain reopens, this segment of the market may rise.

The Group has a 50% interests in the Nine Elms Square Project.

### Whiteleys Shopping Centre

In 2019, the Group committed to invest GBP182 million to redevelop the Whiteleys Shopping Centre which was first constructed in 1908. The building forms an important part of the wider regeneration of Queensway which is being transformed into a more pedestrian friendly passage district. The Whiteleys redevelopment project is a mixed-use scheme which secured planning permission in 2016. Under the redevelopment plans, the finished project, with about 580,000 sqf, will deliver 139 luxury residential apartments, a luxury hotel, a cinema, retail, and restaurant spaces. Completion of the redevelopment is expected around 2023, restoring Whiteleys to its prestigious position at the heart of Bayswater. As at 31 December 2021, the Group has fully paid its committed investment of GBP182 million for the development.



Whiteleys Reception Room

At Whiteleys, construction on site have been constrained during the lockdown period. However, the majority of the site works has remained on schedule. The excavation works was completed in the year. The momentum on site is being maintained with progress being made on the superstructure up to level 9 on the Central Blocks and level 7 on the Hotel. The marketing suite was opened after the Easter break, displaying the show apartment and associated technology. The formal sales launch took place in November 2021.

The Group has approximately 46% interests but 50% voting power in this project.

## Hong Kong

### Harbourside HQ

Located next to the Kai Tak Development District, Harbourside HQ is a 28-storeyed Grade A office building with a total marketable gross floor area of approximately 795,000 sqf, including retail spaces on the ground and first floor, and 285 parking spaces. Overlooking the Kai Tak and Kwun Tong Promenade, the property is situated close to both the Kowloon Bay and Ngau Tau Kok MTR stations, rendering it accessible and connected to different parts of Hong Kong. With its unique location and iconic 136.5 metre height, Harbourside HQ commands a panoramic harbour view from the Lei Yue Mun Straits to Victoria Harbour. The building is 70% leased out as at 31 December 2021. The nearby retail and commercial structures offer amenities in shopping, dining and entertainment. The cost of acquisition was HK\$7.5 billion in which the Group has a 25% interest. Refurbishment and upgrading to the entrance hall and common areas, as well as improvement to the external curtain walls are substantially completed and will attract an upscale tenant profile.



During the year, the Group entered into an agreement to participate in a 15% effective interest in a joint venture holding 100% ownership interest of KITEC at an acquisition cost of about HK\$10.48 billion. The project with a total gross floor area of about 1.8 million sqf will be positioned for commercial developments. The investment is in line with the view that the new supply and demand of commercial spaces over the next few years will be in Kowloon East as the area develops into Hong Kong's second CBD hub.



Harbourside HQ



dieeting Office Lobby of Harbourside He

### The PRC

### **Development Projects**

### Chongqing Bishan Project (重慶璧山項目)

This project is located in the Bishan District (壁山區) of Chongqing, situated on the main line of Daishan Avenue (黛山大道). Transportation facilities include high-speed railway, highways and an elevated monorail train which was constructed and was successfully launched in May 2020. The project development will comprise 7.0 million sqf of commercial, retail and residential spaces. Presales was commenced in 2020 and completion is expected in September 2022. The Group has a participation interest of 33.33% in this project.

### Jiangsu Yancheng Project (江蘇鹽城項目)

The Group entered into an agreement to participate in a 29.4% interest in a joint venture of a development project in Yancheng, Jiangsu with a planned total investment of RMB496 million. The project has a site area of about 687,000 sqf. When fully developed, it comprises 1.45 million sqf of residential and commercial saleable area. The project is located at the intersection of Yanzhen Road (鹽枕路) and Houde Road (厚德路) in close proximity to the city government office building, the airport, and railway station. Construction work commenced in June and presales commenced in September this year. Completion of the project is due at the end of 2023.

### Guangdong Jiangmen Project (廣東江門市項目)

The Group entered into an agreement during the year to take up a 34% interest in a joint venture of a development project in Jiangmen City, Guangdong Province with a total investment cost of RMB703 million. The project with a site area of about 15.5 million sqf is positioned for commercial and residential developments, providing a total GFA of about 19.6 million sqf. The project is located on the west bank of the Guangdong-Hong Kong-Macao Greater Bay Area, at the centre of the Taishan (台山) coastal resort area.

## **Treasury Investment Business**

The treasury investment segment recorded a loss of HK\$349.6 million (2020: gain of HK\$477.6 million). The dividends and interests earned from investments and loans receivable amounted to HK\$136.0 million (2020: HK\$107.8 million). The fair value losses and realized losses from its investment portfolio amounted to HK\$179.8 million and HK\$229.2 million respectively (2020: fair value gain of HK\$445.7 million and realized gain of HK\$3.9 million).

### **OUTLOOK**

The Group is well positioned to withstand the impacts from the pandemic crisis and is able to look to the future with confidence.

In respect of the implications for the Group's business, it may be related to the sustainability of the economic recovery from the pandemic, resulting in reduced demand for office space with the consequences of falling rentals and asset values. At the same time, the strength of the market still has significant momentum. The effectiveness of the vaccination programme and the eventual return to the office will strengthen demand for office space.

The Group's reasonable financial leverage is both defensive and provides capacity for growth. Its investment property portfolio is almost fully let while the Group's development pipeline has good upside potential as soon as the market resumes normality.



Whiteleys Members Club Lounge

The Group continues to evaluate opportunities to expand and diversify its property portfolio. While the Group's strategy has largely been focused on the London market, the Group continues to consider select opportunities in other geographic markets to maximize the returns to its shareholders.

### FINANCIAL REVIEW

### **Investments**

The Group regularly reviews and manages its capital structure to ensure that its financial position remains sound, so that it can continue to provide returns to shareholders while keeping financial leverage at a prudent level. The objectives of the Group's investment policy are to minimize risk while retaining liquidity, a strong balance sheet, and to achieve a competitive rate of return.

The Group invested surplus cash in a diversified portfolio of listed equity securities, unlisted investment funds and debt instruments. As at 31 December 2021, the portfolio of investments comprised of listed equity securities and unlisted investment funds with an aggregate carrying value of HK\$1,351.2 million (31 December 2020: HK\$6,023.0 million) which is listed in the table below:

	31 December 2021 HK\$' million	31 December 2020 HK\$' million
Financial assets at fair value through profit or loss		
Listed equity securities	274.7	284.4
Unlisted investment funds	1,076.5	1,850.5
Debt instruments		90.6
	1,351.2	2,225.5
Financial assets at fair value through other comprehensive income		
Listed equity securities	_	2,525.2
Debt instruments		1,272.3
	_	3,797.5
Total	1,351.2	6,023.0

In the second half of the year, the share price of Evergrande Vehicle Group Limited ("Evergrande Vehicle") has been adversely affected by the credit and liquidity crisis of its controlling shareholder, China Evergrande Group. In response to these uncertainties and the future prospect of the Group's investment in Evergrande Vehicle, the Group decided to dispose of all of its investment in Evergrande Vehicle and realized a cash gain of HK\$23.8 million.

In terms of performance, the Group recognized from its portfolio of investments during the year unrealized fair value losses of HK\$179.8 million (2020: unrealized fair value gains of HK\$445.7 million) in the consolidated statement of profit or loss. The realized losses on the portfolio of investments for the year was HK\$229.2 million (2020: realized gains of HK\$3.9 million), whereas the dividends and interest income from investments was HK\$117.9 million (2020: HK\$75.7 million). In terms of future prospects of the Group's investments, the performance of the listed equity securities and unlisted investment funds held is to a large extent subject to the performances of the relevant financial markets which are liable to change rapidly and unpredictably.

The Group will continuously adopt a prudent investment strategy and assess the performance of its portfolio of investments to make timely and appropriate adjustments to fine-tune its investments holding with a view to generating favorable returns for its shareholders.

### **Liquidity and Financial Resources**

The Group attempts to maintain a level of liquidity to ensure the Group is able to participate in investment opportunities as they arise and to withstand adverse changes in economic circumstances. The sources of liquidity include cash, undrawn committed credit facilities, construction facilities, and access to capital markets.

During the year, the Group successfully raised US\$300 million through the issue of 5.2% Guaranteed Notes due 2025 which received overwhelming response from the investors. The proceeds, after deducting the issue expenses, was used for the redemption of the Guaranteed Notes due June 2022 with the remaining proceeds earmarked for general working capital of the Group.

As at 31 December 2021, the Group had HK\$5.0 billion in cash and cash equivalents (2020: HK\$5.7 billion) and undrawn credit facility of HK\$1.0 billion, totalling HK\$6.0 billion. The Group intends to meet short-term liquidity requirements through its cash on hand, cash from operating activities and bank credit facilities. Cash from operations and recurring income will continue to provide the cash necessary to fund operating expenses and debt servicing requirements. About 53% of the Group's bank deposits and cash were denominated in HKD, 40% in USD, 4% in GBP and 3% in other currencies.

As at 31 December 2021, total debt was HK\$13.0 billion (2020: HK\$12.4 billion) with the maturity profile spreading over a period of four years with HK\$9.2 billion repayable within one year and the remaining HK\$3.8 billion payable after one year. About 66% of the Group's total debt was denominated in GBP, 18% in USD, 14% in Hong Kong dollars, and 2% in RMB. The debt to total assets ratio was 41% (2020: 36%) and is calculated as debt as a percentage to total assets.

The Group's net borrowings increased to HK\$8.0 billion at 31 December 2021, compared to HK\$6.7 billion at 31 December 2020. The increase was mainly due to the need to contribute funding to the development of the Group's property projects in the UK. As a result, the Group's net gearing ratio increased to 43.3% at 31 December 2021 from 32.6% at 31 December 2020, a level considered as healthy by the Group.

The Group's key financial ratios remain strong with the weighted average cost of debt for the year at 3.1% (2020: 3.2%). The Group continues to maintain a high level of liquidity. Total assets as at 31 December 2021 were HK\$32.0 billion, of which approximately 22% was current in nature. Net current liabilities were HK\$2.7 billion mainly due to the reclassification of the property mortgaged loan in the amount of HK\$6.5 billion from non-current liabilities to current liabilities due to its maturity date falling in 2022 and the refinancing of this loan has been completed as at the date of this report.

As at 31 December 2021, the owners' equity was HK\$18.4 billion (2020: HK\$20.4 billion) and the net assets value per share was HK\$4.75 (2020: HK\$5.26).

## **Contingent Liabilities/Financial Guarantees**

At 31 December 2021, the Group had the following contingent liabilities/financial guarantees:

Guarantee given to the vendor in connection with consideration payable for the acquisition of a freehold land held by a joint venture amounted to HK\$105 million (2020: HK\$211 million).

Guarantees given to banks in connection with facilities granted to joint ventures up to HK\$2,509 million (2020: HK\$1,042 million).

Guarantees given to banks and an independent third party in connection with facilities granted to associates up to HK\$2,172 million (2020: HK\$1,503 million).

Guarantees given to certain financial institutions in connection with the cost overrun guarantee in respect of the project development costs of the joint venture in the amount HK\$869 million respectively (2020: HK\$871 million).

### Pledge of Assets

As at 31 December 2021, investment properties, bank deposits, and property and equipment in the respective amount of HK\$15.2 billion, HK\$0.6 billion and HK\$73 million have been pledged as security for banking facilities granted to the Group.

## **Exchange Risks and Hedging**

The Group manages its treasury activities within established risk management objectives and policies. The main objectives are to manage exchange, interest rates and liquidity risks and to provide a degree of certainty in respect of costs.

The Group hedges its foreign investments with bank borrowings and/or forward currency exchange contracts to offset against any unexpected and unfavorable currency movements, which may result in a loss on translation of the net foreign investment into Hong Kong dollars. During the year, the Group has terminated the forward currency exchange contract to hedge its currency exposure for a foreign currency liability with a settlement gain of HK\$4.8 million.

### **EMPLOYEES**

As at 31 December 2021, the Group employed a total of 121 employees in Hong Kong, China, and the United Kingdom for its principal business. Remuneration cost for the year (excluding directors' emoluments) amounted to approximately HK\$139 million.

The Group's policy on remuneration is to ensure that pay levels of its employees are competitive to the market and employees are rewarded according to their merits, qualifications, performance and competence. Other benefits offered to employees include contributions of mandatory provident fund, medical insurance and training subsidies.

Employees are also eligible to be granted share options under the Company's share option scheme at the discretion of the Board. For 2020 and 2021, no equity-settled share option expense was charged off to the consolidated statement of profit or loss.

### SUBSEQUENT EVENT

Further to the announcement dated 28 January 2022 (the "Announcement"), the Group (together with the JV Partner forming the JV Company), in relation to the acquisition (the "Acquisition") of 40% equity (plus shareholders' loan) of a company (Target Company) which holds a property project on Shouson Hill Road through a wholly owned subsidiary (Property Owner), sets out below a summary of certain key financial information on the Target Company and the Property Owner (the "Target Group") on a consolidated basis for the financial years ended 31 December 2020 and 31 December 2021.

		For the financial year ended 31 December	
	<b>2020</b> HK\$'000 (Audited)	<b>2021</b> HK\$'000 (Unaudited)	
Revenue Net loss before taxation Net loss after taxation	_ (171) (171)	(71,660) (71,660)	

Based on the unaudited consolidated financial statements of the Target Group for the period commencing on 1 January 2022 and ending on 28 January 2022 (the "Financial Statements"), the unaudited consolidated net liabilities of the Target Group as at 28 January 2022 was approximately HK\$86,138,000, which mainly resulted from marketing expenses and interest expenses incurred in preparation for launching the Property for sale. The adjusted unaudited consolidated net assets of the Target Group (excluding shareholders' loans due and owing by the Target Group) as at 28 January 2022 was approximately HK\$2,417 million (the "Adjusted NAV"). The Property consisting of 15 luxury detached houses has been fully completed as at the date of the sales and purchase agreement (the "SPA").

As disclosed in the Announcement, Rapid Joy Limited, a wholly owned subsidiary of the Company, and the JV Partner had caused to be advanced to the JV Company the shareholders' loans of up to HK\$976,000,000 and HK\$244,000,000 respectively upon signing of the Shareholders' Agreement, which are in proportion to their respective interests in the JV Shares. The aggregate capital commitment of HK\$1,220 million to the JV Company was determined with reference primarily to the consideration paid for the Acquisition with an additional funding buffer for ongoing operational requirements of the JV Company.

The consideration paid for the Acquisition of approximately HK\$1,046,997,000 comprises of (i) approximately HK\$45,584,000 for the Sale Shares and (ii) approximately HK\$1,001,413,000 for the Sale Loan, and represents a slight premium to the Adjusted NAV attributable to the JV Company.

The consideration was determined after arm's length negotiation between the JV Company and Smart Launch Limited (the Vendor) on normal commercial terms with reference primarily to the assets and liabilities of the Target Group as disclosed in the Financial Statements (coupled with the reason for the unaudited consolidated net liabilities of the Target Group), and taking into account (i) the Property is already fully completed as at the date of the SPA and ready for sale soon, rendering it both time and cost-effective for the Group to expedite returns on its investment; (ii) the purpose and business of the Target Group, (iii) the effective interest in the Target Group to be acquired by the JV Company, (iv) the opportunity for the Group to further participate in property development and investment in Hong Kong through the JV Company, as well as (v) property market sentiment during the relevant time. On this basis, the Directors were of the view that the consideration for the Acquisition was fair and reasonable and in the interests of the Company and the Shareholders as a whole.

Following the SPA Completion, the Group has an effective interest of 32% in the Target Company held through the JV Company.

Note: All capitalized terms used in this section have the same meanings ascribed to them in the Announcement, unless otherwise defined.

## **Investor Relations Report**

The Group adopts a proactive approach in investor relations and strives to provide investors with updates and accurate information on the Group's latest development. The Group has an open-minded attitude and believes effective communication is two-ways and therefore also encourages investors to give feedback to the Group. To enable easy access to information on the Company's latest major development, measures have been taken to ensure all necessary information and appropriate updates are made available to investors in a timely manner through the Company's website, www.ccland.com.hk.

To enhance communications with its shareholders and the public, the Group regularly develops new or revamped websites for its flagship projects.

### **INVESTOR RELATIONS ACTIVITIES**

To facilitate on-going and timely dialogues with the investment community, the Group held analysts briefings after each results announcement. The management of the Group also participated in investment forums organized by leading international investment banks. Due to the COVID-19 outbreak, the meetings were changed to online mode in the last two years.

The Group has maintained a long-term and close relationship with the investment community, keeping an updated distribution list of investors to provide them with corporate news and announcements through e-mails. The Group believes continuous communication between investors is extremely important.

Besides the equity investors, since the issuance of its guaranteed notes in 2019, the Group also communicates and updates its latest development with bond investors regularly.

### ACHIEVEMENTS AND AWARDS

During the year, The Leadenhall Building and One Kingdom Street received various awards.

The Leadenhall Building was awarded the ISO 14001 accreditation with 100% score. This accreditation maps out a framework that a company or organization should follow to set up an effective environment management system.



ISO 14001 Certificate awarded to The Leadenhall Building

The Leadenhall Building is a Runners Up in the 2021 Premises and Facilities Management (PFM) Awards for Partners in sustainability. This is from the Management's work with occupiers and service partners in reducing energy consumption in all areas and promoting innovation in all fields of energy.

During the year, One Kingdom Street, received the Green Apple Award from the Green Organization for water savings initiatives. It further received ISO 14001 re-certification with 100% compliance in Environmental Management System.



The Green Apple Award for Environmental Best Practice received by One Kingdom Street

### 1. GOVERNANCE STRUCTURE

This ESG report is prepared in accordance with the reporting requirements of the Environmental, Social and Governance Reporting Guide (the "Guide") set out in Appendix 27 to the Listing Rules.

The Board has overall responsibility for the Group's ESG including:

- evaluating and determining the Group's ESG-related risks and opportunities;
- ensuring that appropriate and effective ESG risk management and internal control systems are in place;
- setting the Group's ESG management approach, strategy, priorities and objectives;
- reviewing the Group's performance periodically against ESG-related goals and targets; and
- approving disclosures in the Group's ESG report.

It is our primary objective in relation to ESG to promote sustainable development that meets our business goals without compromising the needs of the environment, society and economy. This coincides with our recognition that ESG issues are as important as other types of enterprise risks, which could have a material impact on the Group's ability to generate returns. The priority of the Board's oversight of ESG issues is therefore to incorporate such objective into the Group's daily operations and to devise measures and monitoring system to enhance our sustainability performance as part of our business development strategy. In meeting our objective, our ESG management approach and strategy, including the process used to evaluate, prioritise and manage material ESG-related issues (including risks to the Group's businesses) is aimed to ensure consistency and acceptable balances between our corporate actions and the interests of the environment, society and sustainable development. In evaluating progress against ESG-related goals and targets, the Board has taken into account various factors that are relevant to our business operation, industry and geographic exposure including measurement systems, external performance ratings, benchmarking, and stakeholder feedback. The main challenge for the Group in relation to ESG is to strike the right balance between economic and environmental sustainability.

### 2. REPORTING PRINCIPLES

The following reporting principles as set out in the Guide have been applied in the preparation of this ESG report:

- Materiality: The materiality of which aspects in the Guide that is sufficiently important to our business and should be disclosed in this ESG report is determined by the Board through internal assessment conducted by senior managers and key employees based on our own circumstances. Relevant factors that have been taken into account when conducting internal materiality assessment include our ESG objective, policies and strategies, impact on our business, relevant laws and regulations that are significant to our business, as well as relevant guidance and resources that are available.
- Quantitative: Targets by way of numerical figures or directional statements as required and appropriate will be set for those relevant key performance indicators ("KPIs") in accordance with the Guide.
- **Consistency:** There is no change from previous years in the methodologies or calculation methods used in preparing this ESG report.

### 3. REPORTING BOUNDARY

Unless otherwise stated, the mandatory disclosures in this ESG report cover our principal operations in Hong Kong carried out from our offices situated at leased premises located in a commercial building in Wanchai for the reporting year ended 31 December 2021.

For disclosures on our corporate governance as required under the Listing Rules, please refer to the section headed "Corporate Governance Report" on pages 25 to 31.

### 4. A. ENVIRONMENTAL

### 4.1 Aspect A1: Emissions

This aspect is determined to be not material for being irrelevant to the reporting boundary of this ESG report, and thus no emissions target has been set. Nevertheless, we are committed to reducing emissions where applicable and will continue to report on this aspect to the extent applicable in order to demonstrate how we have performed for reference.

### 4.1.1 Greenhouse Gas Emissions

Our offices do not involve any direct air and greenhouse gas ("GHG") emissions. During the reporting year, our total indirect GHG emissions were approximately 67.76 tonnes (2020: 77.94 tonnes) of carbon dioxide equivalent arising principally from our consumption of electricity, use of paper and business travel outside Hong Kong. The reduction in our indirect GHG emissions was primarily attributable to the reduction in  $CO_2$ -e per unit of electricity sold achieved by the utility company and those measures we have taken in response to the pandemic during the reporting year, resulting in fewer business trips outside Hong Kong. Details of our GHG emissions are as follows:

Sources of GHG emission	GHG emission (in tonne CO <sub>2</sub> -e)	GHG emission by scope (in tonne CO <sub>2</sub> -e)
Di 1 (0 1)		
Direct emissions (Scope 1)	_	_
Indirect emissions (Scope 2)		63.65
<ul><li>Electricity</li></ul>	63.65	
Other indirect emissions (Scope 3)		4.11
<ul> <li>Paper consumption</li> </ul>	3.80	
<ul> <li>Business travel outside Hong Kong</li> </ul>	0.31	

GHG emission is calculated according to the Reporting Guidance on Environmental key performance indicators published by the Stock Exchange.

As a green initiative, we support the "Indoor Temperature Energy Saving Charter" to improve energy efficiency of our operations. Our employees are encouraged to reduce frequency of business trips by making use of alternative facilities such as telephone and video conferencing instead of attending face-to-face meetings as and when practicable. The Group participated in the annual public event of "Hong Kong Green Building Week 2021", co-organised by Construction Industry Council and the Hong Kong Green Building Council, held from 25 September 2021 to 1 October 2021. Our employees also joined the "Biz-Green Dress Day" held on 8 September 2021. The purpose of the campaign was to allow the public through participation in the event to gain deeper understanding on the importance of building decarbonisation, and adopting low-carbon lifestyle to contribute to carbon neutrality.

### 4.1.2 Waste

Our offices do not involve the generation of any hazardous waste, and thus no emissions target has been set. Our major non-hazardous waste source pertains to general office waste including domestic waste and paper waste. Our domestic waste is disposed of by the relevant property management entities of the building in which our offices are located as part of their property management services. As a green initiative, we have set up designated collection points in the offices to collect recyclable paper waste whether generated internally or otherwise for recycling. During the reporting year, a total of 1.32 tonnes (2020: 1.09 tonnes) of recyclable paper waste had been collected. In addition to recyclable paper waste, plastic bottles and other office recyclable consumables, such as used toner cartridge will also be collected for proper recycling or disposal.

There are no particular environmental laws and regulations relating to GHG emissions, discharges into water and land, generation of hazardous and non-hazardous waste that have a significant impact on our operations in Hong Kong. We are not aware of any non-compliance with other laws or regulations generally applicable to waste disposal arising from the operation of our offices during the reporting year.

### 4.2 Aspect A2: Use of Resources

This aspect is also determined to be not material for being irrelevant to the reporting boundary of this ESG report, and thus no energy use or water efficiency target has been set. Nevertheless, we strive to use our resources, particularly energy and paper being the two major categories of resources consumed in our offices, in an efficient manner by adhering to the principles of reducing, reusing and recycling, and will continue to report on this aspect to the extent applicable in order to demonstrate how we have performed for reference.

During the reporting year, we have consumed paper equivalent to a total of 307 reams (2020: 290 reams) of A4-size paper. As part of our use of resources efficiency initiatives, we encourage our employees to use electronic copies instead of printed copies of materials and to choose double-sided printing or copying options in order to reduce the use of paper wherever permissible. In addition to our initiatives aiming to use resources efficiently, we have adopted a policy of using environmentally friendly materials where applicable. Beginning from 2016, our interim and annual reports have been printed on Forest Stewardship Council certified papers. We have also implemented a number of green initiatives to raise our staff's conservation awareness. We have introduced measures of energy savings, waste less and low carbon living style through the workplace, including displaying prominent signs in conspicuous locations to remind staff of using energy and water more efficiently or reducing the amount of services used.

During the reporting year, total annual electricity consumption of our offices was approximately 4.4 kWh per sqf (2020: 4.4 kWh per sqf) or 40.6 kWh per working hour (2020: 39.8 kWh per working hour), representing a total annual electricity consumption of approximately 89,647 kWh (2020: 88,637 kWh). Total annual electricity consumption per employee was approximately 1,338 kWh (2020: 1,406.9 kWh). The total annual electricity consumption of our offices stayed similar to last year. We also promote adoption of energy-efficient electrical appliances in our offices wherever applicable.

We use water mainly for drinking and general cleaning purposes in our offices. Total annual tap water consumption of our offices during the reporting year was approximately 710 cubic metres (2020: 697 cubic metres), representing a total annual tap water consumption per employee of approximately 10.6 cubic metres (2020: 11.1 cubic metres). Overall tap water consumption during the reporting year stayed similar to last year. We have also provided our employees with refillable bottled distilled water for drinking. During the reporting year, our offices consumed a total of approximately 0.5 cubic metre (2020: 0.5 cubic metre) of distilled water. All emptied bottles were collected by the supplier for reuse. A water filtration and purification system has been installed to provide our employees with filtered potable water as an alternative source for drinking consumption in order to reduce our reliance on bottled distilled water as part of our green initiatives. Accordingly, tap water has become the main source for our water consumption. During the reporting year, we have not encountered any issue in sourcing water that is fit for our day-to-day office use.

Our offices do not produce any finished products, and thus we do not involve in the use of any packaging materials.

## 4.3 Aspect A3: The Environment and Natural Resources

This aspect is also determined to be not material for being irrelevant to the reporting boundary of this ESG report. Nevertheless, we are committed to minimizing the impact of our operations on the environment and natural resources, and will continue to report on this aspect to the extent applicable in order to demonstrate how we have performed for reference.

We understand the inevitable impact of property development and operations on climate and local environment, and as such, we opt for environmentally friendly architectural designs and operational measures wherever practicable to improve the environmental performance of our property development and investment.

### 4.4 Aspect A4: The Climate Change

Climate change-related impacts present both physical and financial risks to a wide range of sectors in which we operate. It is our aim to identify and assess climate change risks and opportunities in order to enhance our understanding of such impacts on our operations with a view to adapting our operations to climate change. We also aim to reduce carbon emissions in our operations by encouraging the use of energy efficient and low carbon products and materials wherever practicable as a measure to mitigate potential impact of climate change. Our corporate risk management process will take into account climate change risks for the purpose of increasing our resilience to climate change wherever practicable.

As a real estate developer, investor and owner, the primary source of acute physical risks associated with significant climate-related issues that may evolve in the future and impact our operations are catastrophic events such as abnormal frequency and intensity of typhoons, earthquakes, and rising sea and land temperatures. Costs of insuring, maintaining, repairing damaged property could become costly. There are also other chronic physical risks associated with progressive climate-related issues, such as sustained higher temperatures that might cause sea level rise or chronic heat waves and could adversely affect property market development and property values. Our financial performance could also be affected by changes in water availability, sourcing and quality; food security; and extreme temperature changes affecting our premises, operations, supply chain, transport needs, and employee safety. Regulatory compliance, financing, taxes and other expenses for investment and ownership could be increased as a result of additional policies, legal, technological and market changes specifically formulated to address mitigation and adaptation requirements related to climate change for transitioning to a lower-carbon economy. Depending on the nature, speed, and focus of the changes, such transition risks might pose varying levels of financial and reputational risk to our operations in the long term.

### 5. B. SOCIAL

### 5.1 Employment and Labour Practices

### 5.1.1 Aspect B1: Employment

We believe that our employees are vital to our continual business success and are committed to the continuous development of our employees. We are committed to attracting, retaining and deploying the most suitable talent to support our growth.

We are also committed to adhering to relevant employment laws and regulations that have a significant impact on our operation relating to compensation and dismissal, recruitment and promotion, working hours, rest periods, equal opportunity, diversity, anti-discrimination, and other benefits and welfare. These include the Employment Ordinance (Cap. 57) and the Minimum Wage Ordinance (Cap. 608), Employees' Compensation Ordinance (Cap. 282), Sex Discrimination Ordinance (Cap. 480), Disability Discrimination Ordinance (Cap. 487), Family Status Discrimination Ordinance (Cap. 527), and Race Discrimination Ordinance (Cap. 602). During the reporting year, we are not aware of any non-compliance with any relevant laws and regulations.

As at 31 December 2021, the Group had 77 employees in total working in our offices in Hong Kong.

# Total workforce by gender, employment type, age group and geographical region during the reporting year

		Number of employees
Gender Female Male		32 45
<b>Employment type</b> Full-time Part-time		77 0
Age group 30 or below 31 to 50 51 or above		6 47 24
<b>Geographical region</b> Hong Kong		77
	Employee turnover rate by gender, age group and geographical region during the reporting year	
		Turnover rate (%)
<b>Gender</b> Female Male		9.38 0
Age group 30 or below 31 to 50 51 or above		0 4.26 4.17
<b>Geographical region</b> Hong Kong		3.90

We have adopted remuneration policies setting out principles and guidance on remuneration of our directors and employees and a policy setting out the approach to achieve a diverse board. Further details of the remuneration policy for our directors and board diversity policy are set out in the section headed "Corporate Governance Report" on pages 25 to 31, and those of the remuneration policy for our employees are set out in the section headed "Directors' Report" on pages 32 to 37.

Our employees' compensation also includes a range of fringe benefits including medical and dental insurance coverage, paid annual leave, maternity leave and paternity leave. During festive occasions, we offer gifts to our employees for their sharing of the festive joy with their family.

### 5.1.2 Aspect B2: Health and Safety

We strive to provide a safe working environment in our offices, free from any occupational hazards, to our employees in compliance with relevant laws and regulations relating to occupational safety and health. The relevant law that have a significant impact on our operation is mainly the Occupational Safety and Health Ordinance, which provides for the safety and health protection to employees in workplaces. During the reporting year, we are not aware of any non-compliance with the Occupational Safety and Health Ordinance.

There was no work-related fatality within the Group during the past three years including the reporting year.

There was no loss of working days of any employee resulting from work injury during the reporting year.

We have taken steps to ensure a safe working environment in our offices such as regular cleaning of air-conditioning system and disinfection treatments of carpets. Fire safety of our offices is of paramount importance to us. Our employees are made aware of the means of escape in case of fire through participation in regular fire drills organized by the building management.

During the reporting year, various temporary measures have been implemented in response to the COVID-19 pandemic by reference to government guidance including: (i) enabling flexible work arrangements such as telecommuting and shortening working hours whenever possible; (ii) distributing surgical masks and making available hand sanitizer, liquid soap and disinfecting products to employees; (iii) increasing cleaning of high-touch areas and deep-cleaning of impacted areas; and (iv) encouraging employees to stay vigilant and take all appropriate health and safety measures in coordination with their managers. We will continue to monitor the situation and adapt our measures as needed following government guidance.

### 5.1.3 Aspect B3: Development and Training

We encourage our employees to improve their knowledge and skills for discharging duties at work through external and internal training opportunities where applicable that meet the needs of our business, at the Company's expenses.

We provide our Directors with regular updates on changes to and developments of the Group's business, and on the latest developments in the laws, rules and regulations relating to directors' duties and responsibilities to help them make informed decisions and discharge their duties and responsibilities as directors of the Company. In response to the COVID-19 pandemic, we have cancelled the annual training for our Directors during the reporting year. Instead, we have provided our Directors with reading and e-learning materials on topics relevant to their duties and encouraged them to join webinars for their continuous professional development during the reporting year. We also offer subsidies to our employees who attend training courses to assist them in further developing their job-related knowledge and skills. For a summary of training received by Directors, please refer to the section headed "Corporate Governance Report" on pages 25 to 31.

The following table shows the percentage of employees of the Group located in our offices in Hong Kong trained by gender and employee category during the reporting year:

Gender and employee category	Percentage of employee trained (%)
	50.17
Male	52.17
Female	47.83
General employees	30.43
Management level	47.83
Executive Directors	21.74

During the reporting year, the average training hours completed per employee by gender and employee category are as follows:

Average training

Gender and employee category	hours completed per employee
Male	6.61
Female	3.03
General employees	0.65
Management level	10.14
Executive Directors	16.40

### 5.1.4 Aspect B4: Labour Standards

We prohibit and are against the employment of child and forced labour.

The Group's employment practices are in line with the local employment laws including the Employment Ordinance of Hong Kong and other related labour laws or regulations. To ensure the Group is legally compliant with local laws and regulations, it has implemented effective controls in the recruitment process, for example, the applicant's identity is checked, including but not limited to his or her age and eligibility for employment.

The risk of the issues of child and forced labour is minimal in our operation. All child or forced labour once identified must be reported for assessment, response (safety and protection) and prevention. It is important to act quickly and responsibly. The child or impacted adult shall be removed from all work immediately and placed in a safe place. Contact details of the child(ren) and their parents/guardian (or relatives in the case of adult(s)) shall be obtained, and the case shall be safely reported to the appropriate government agency for protective action. A risk improvement plan shall be developed to eliminate further risk of such practices.

During the reporting year, we are not aware of any non-compliance with relevant laws and regulations that have a significant impact on our operations relating to preventing child and forced labour.

### 5.2 Operating Practices

### 5.2.1 Aspect B5: Supply Chain Management

Our offices do not produce any finished products. This aspect is therefore determined to be not material for being irrelevant or immaterial to the reporting boundary of this ESG report, and thus it is not reported on.

### 5.2.2 Aspect B6: Product Responsibility

This aspect is also determined to be not material for being irrelevant or immaterial to the reporting boundary of this ESG report, and thus it is not reported on.

### 5.2.3 Aspect B7: Anti-corruption

We are committed to conducting our business in compliance with applicable laws and regulations against bribery, extortion, fraud and money laundering.

We have since 2012 put in place a code of conduct (the "Code") applicable to our directors and employees of the Group both inside and outside Hong Kong, setting out the standards of behaviour that the Company expects from them, guidelines on how they should handle different situations in business dealings with the Group, and measures on bribery. The Code is subject to review by the Board from time to time to ensure its adequacy and effectiveness.

We have also since 2012 adopted a whistle-blowing policy for employees to raise concerns about any improprieties, suspected misconduct or malpractice within the Group. The policy applies to employees at all levels and divisions of the Group. The audit committee of the board of directors has overall responsibility for monitoring and reviewing the operation of this policy and any recommendations for action resulting from investigation into complaints lies with the audit committee. In line with our commitment, we expect and encourage all our employees who have concerns about any suspected misconduct or malpractice within the Group to come forward and voice those concerns. Employees can raise their concern either verbally or in writing with their immediate manager/supervisor within the department. If they feel uncomfortable raising their concerns with the immediate manager/supervisor, they may contact the Finance Director or Managing Director of the Company directly. If the report is extremely serious or in any way involves the Finance Director or Managing Director of the Company, the employee should report it directly to the Chairman of the audit committee. The Company will evaluate in strict confidence every report received to decide if a full investigation is necessary. If an investigation is warranted, an investigator (with suitable seniority and without previous involvement in the matter) from the Finance Department will be appointed to look into the matter. Where the report discloses a possible criminal offence, we will refer the matter to the audit committee. The audit committee, in consultation with our legal advisers, will decide if the matter should be referred to the authorities for further action.

There were no legal cases regarding corrupt practices brought against the Group or its employees during the reporting year.

During the reporting year, the Group has provided our Directors and staff with reading and e-learning materials on topics relevant to anti-bribery and anti-corruption including updates on changes to and on the latest developments in the relevant laws/guidelines.

During the reporting year, we are not aware of any non-compliance with relevant laws and regulations that have a significant impact on the Group relating to bribery, extortion, fraud and money laundering, including the Anti-Money Laundering and Counter-Terrorist Financing Ordinance (Chapter 615 of the Laws of Hong Kong) and the Prevention of Bribery Ordinance (Chapter 201 of the Laws of Hong Kong).

### 5.3 Community

### 5.3.1 Aspect B8: Community Investment

We are committed to engaging in the community in which we operate so as to understand their needs and to ensure our activities taking into consideration the interests of our communities. Social welfare, culture and environmental concern are our focus areas of contribution.

We make donations to various charitable organizations. During the reporting year, we had made a total of charitable contributions amounting to HK\$245,000. We also encourage our staff to make personal donations to charities and participate in various charity events such as Dress Casual Day of The Community Chest and China Resources Building – Annual Recycling Programme.

Notwithstanding the pandemic, our London office continues to participate in charitable and event-based activities where possible and appropriate to support the local communities.

### Sculpture in the City ("SITC")

Our continued annual support of GBP40,000 for SITC has been especially important through the pandemic and a time in which the arts industry has suffered tremendously. To celebrate the 10th anniversary of SITC in 2021, "Murmurs of the Deep" by Laura Arminda Kingsley was installed under the two escalators at The Leadenhall Building, a thoughtful art piece challenging static identity whilst also bringing the space to life and encouraging a moment of reflection.



Sculpture in the City

### The Annual British BIDs Conference

In November 2021, we hosted the annual British Business Improvement Districts ("Bb") Conference at Landing 42 of The Leadenhall Building. Bb is a highly respected and long established organisation focused entirely on Business Improvement Districts (BIDs). Through the delivery of advice, training, products and services, its membership package provides access to the Bb team of BID practitioners who have a wealth of experience in the industry throughout the country.

### The Launch of Eastern City ("EC") Partnership Proposal

The EC Partnership Business Improvement Districts ("BID") proposal, the blueprint for the future of the EC area of the City of London, was officially launched in 2021. With the City of London Corporation endorsing on the proposal, we are now on track to ballot our business community on the establishment of a BID in 2022 creating UK's largest BID by income.

### The Leadenhall Building ("TLB")

As restrictions eased, we have been able to reintroduce events and activities to TLB as a positive tool in creating an enjoyable and friendly environment. Online and in-person fitness classes, and walking routes on the TLB Building app, have promoted healthy opportunities for exercise and bonding with colleagues, whilst the weekly food markets are a welcomed addition to office workers and the local community. Additionally, a piano has been added to a corner in TLB's reception for community members to play in their own time, providing a moment of calm and creative escape.

The public space continues to be an important asset for community support through events and activations. Open to the public to watch on big screen, Summer Olympics became



Food market held at the public space of The Leadenhall Building

one of the first activated public spaces in the City of London for the enjoyment of all. During Word Mental Health Week, the top of TLB was lighted up in green to show our commitment in this regard. Coming together in a show of support for further external causes, saw funds and items raised for the Poppy Appeal, Wrap Up London, The Bike Project, and Food Bank Aid. Last but not least, we were also delighted to facilitate a much anticipated local school choir visit during the Christmas period.

### One Kingdom Street

Whilst live events were suspended, a transition to online activity for the occupiers proved popular; the Spanish for Business course, in particular, has been a valuable session for group interaction and creative thinking. Taking the opportunity to effect local change and corral support for impactful causes to benefit community spirit amongst occupiers, we actively gave support for: the Great British Spring Clean Canal Clear Up to remove waste from the local canal and raise awareness for the importance of preserving the local environment; support of the Chiltern Toy fund through raising money for families of limited means and buying Christmas gifts for children; and a visit by Dogs for the Blind to raise money for the dogs' training and added benefit of interaction with the guide dogs – a well known therapy for poor mental health. Additional, small moments of interaction throughout the year included pop-up stalls in reception supporting small business enterprises.

### Paddington Central Community Fund

As one of the founding members of the Paddington Central Community Fund, C C Land contributed GBP15,000 to this initiative aimed at supporting local community-led organizations. The fund, established by The London Community Foundation and British Land in collaboration with other partners at Paddington Central, will award grants of up to GBP10,000 to registered charities, voluntary or community groups, and other not-for-profit organizations that provide projects or services benefitting the community in London Borough of Westminster, with a priority on the wards of Church Street, Westbourne and Hyde Park. In Round 1, an aggregate of GBP50,000 was donated to the following groups:—

- 1. Westminster Befriend a Family
- Paddington Arts
   Middle Eastern V
- 3. Middle Eastern Women and Society Organisation
- 4. Hammersmith Community Gardens Association
- Marylebone Bangladesh Society

The Company is committed to maintaining a high standard of corporate governance. The Board considers that sound corporate management and governance practices are essential to the Company's healthy growth under all business environments.

### CORPORATE GOVERNANCE PRACTICES

During the year, the Company has complied with the code provisions of the CG Code.

### **DIRECTORS' SECURITIES TRANSACTIONS**

The Company has adopted the Model Code as its own code of conduct regarding securities transactions by directors. Specific enquiries have been made on all directors who have confirmed that they have complied with the required standard set out in the Model Code throughout the year.

### **BOARD OF DIRECTORS**

Chaired by Mr. Cheung Chung Kiu, the Board currently consists of five executive directors and three independent non-executive directors. Names and other biographical details of the members of the Board are set out under the heading of "Directors' Profile" on pages 4 to 5. The Board determines and keeps under review the objectives of the Group. It makes decisions on overall strategies and actions necessary for achieving these objectives, monitors and controls financial and operating performance, formulates appropriate policies, and identifies and ensures best practices of corporate governance. The current structure and composition of the Board have provided it with an appropriate mix of skills, knowledge, experience and diversity. The Board reviews its structure and composition from time to time to ensure that appropriate expertise and independence are maintained.

The Company has received confirmation from each director that he has given sufficient time and attention to the affairs of the Company during the year. Directors have also disclosed to the Company the changes, if any, in the number and nature of offices they hold in public companies or organizations and other significant commitment, including the identity of the public companies or organizations and an indication of the time involved.

Set out below are details of directors' attendance of meetings in 2021:

	Attendance/Number of meetings held				
Name of Directors	Regular Board Meeting	Audit Committee Meeting	Remuneration Committee Meeting	Nomination Committee Meeting	Annual General Meeting
Executive Directors					
Cheung Chung Kiu (Chairman)	4/4	_	1/1	1/1	1/1
Lam How Mun Peter (Deputy					
Chairman & Managing Director)	4/4	_	1/1	1/1	1/1
Wong Chi Keung (Deputy Chairman)	4/4	_	_	_	1/1
Leung Chun Cheong	4/4	_	_	_	1/1
Leung Wai Fai	4/4	_	_	_	1/1
Independent Non-executive Directors					
Lam Kin Fung Jeffrey	4/4	3/3	1/1	1/1	1/1
Leung Yu Ming Steven	4/4	3/3	1/1	1/1	1/1
Wong Lung Tak Patrick	4/4	3/3	1/1	1/1	1/1

In addition to regular board meetings, one more board meeting has been held during 2021 and all directors had attended the meeting.

During 2021, the independent non-executive directors have met once with the Chairman without the presence of the executive directors, to consider and discuss various matters in respect of the management and corporate governance of the Company.

The Chairman takes the primary responsibility for ensuring that good corporate governance practices and procedures are established. He sets the agenda for the Board and takes the lead in the formulation of objectives, strategies and actions at the directorate level. He ensures that members of the Board receive accurate, timely and clear information, and that matters to be taken into consideration are given their due weight, so that sound decisions can be made. With the assistance of the Company Secretary, the Chairman ensures that the Board properly exercises its powers, holds its meetings and implements procedures in compliance with all rules and requirements, and full and proper records are maintained. Procedures are also put in place for each director to have access to supporting papers and relevant information for each scheduled meeting. All directors also have access to the services of the Company Secretary and her team, and may take independent professional advice upon request, at the Company's expense.

The day-to-day management of the Group is delegated by the Board to the Managing Director who is supported by the various committees of the Board and management of the Company for recommending strategies to the Board, and determining and implementing operational decisions. The Managing Director assumes full accountability for the day-to-day management of the Group. All committees of the Board have specific terms of reference clearly defining their respective powers and responsibilities. All committees are required by their terms of reference to report to the Board in relation to their decisions or recommendations. Through participating in the Company's board meetings and committees meetings, attending general meetings, and participating in continuous professional development, all directors are able to make contribution required from them to the Board and to the development of the Company.

The Company provides directors with regular updates on changes to and developments of the Group's business, and on the latest developments in the laws, rules and regulations relating to directors' duties and responsibilities to help them make informed decisions and discharge their duties and responsibilities as directors of the Company.

During 2021, all directors have participated in continuous professional development to develop and refresh their knowledge and skills as listed company directors. They have provided the Company with their records of the training they received for the year. A summary of the records is as follows:

Name of Directors	Training Received
Cheung Chung Kiu	E-learning/webinars regarding corporate governance, ethics and code of conduct and operation and management of listed companies; and reading materials regarding updates on rules and regulations relating to listed companies, corporate governance, operation and management of listed companies and finance
Lam How Mun Peter	E-learning/webinars regarding corporate governance, ethics and code of conduct and finance; and reading materials regarding updates on rules and regulations relating to listed companies, corporate governance, operation and management of listed companies and finance
Wong Chi Keung	E-learning/webinars regarding updates on rules and regulations relating to listed companies, corporate governance, ethics and code of conduct and relevant industry; and reading materials regarding operation and management of listed companies and relevant industry
Leung Chun Cheong	E-learning/webinars regarding updates on rules and regulations relating to listed companies, corporate governance, operation and management of listed companies, finance and relevant industry
Leung Wai Fai	E-learning/webinars regarding corporate governance, ethics and code of conduct, operation and management of listed companies, finance and relevant industry
Lam Kin Fung Jeffrey	Attending seminars regarding corporate governance, ethics and code of conduct, operation and management of listed companies, finance and relevant industry; and e-learning/ webinars regarding updates on rules and regulations relating to listed companies, corporate governance, ethics and code of conduct and finance; and reading materials regarding updates on rules and regulations relating to listed companies, corporate governance, ethics and code of conduct and finance
Leung Yu Ming Steven	E-learning/webinars regarding updates on rules and regulations relating to listed companies, corporate governance, ethics and code of conduct, operation and management of listed companies, finance and relevant industry
Wong Lung Tak Patrick	E-learning/webinars and reading materials regarding updates on rules and regulations relating to listed companies, corporate governance, ethics and code of conduct, operation and management of listed companies, finance and relevant industry

### CHAIRMAN AND MANAGING DIRECTOR

The roles of Chairman and Managing Director are separate. The main responsibility of Chairman is to lead the Board and manage its work to ensure that it effectively operates and fully discharges its responsibilities. Supported by the members of the committees of the Board, Managing Director is responsible for the day-to-day management of the Group, recommending strategies to the Board, and determining and implementing operational decisions.

### NON-EXECUTIVE DIRECTORS

The Company has received from each of the independent non-executive directors an annual written confirmation of his independence pursuant to Rule 3.13 of the Listing Rules. The Board has reviewed their independence based on such confirmation and considers all of them remaining independent. All non-executive directors are appointed for a specific term of not more than three years and are subject to retirement by rotation and re-election at the annual general meeting at least once every three years pursuant to the Bye-laws.

### **BOARD COMMITTEES**

The Board has set up the Executive Committee which comprises all executive directors on the Board. Under its terms of reference, the Executive Committee is responsible for overseeing the management and daily operations of the Group and any other matters delegated by the Board. In addition to the Executive Committee, the Board has set up the Audit Committee, the Remuneration Committee and the Nomination Committee. The Board does not have a Corporate Governance Committee and its functions would be carried out by the Board as a whole.

### **AUDIT COMMITTEE**

The Audit Committee currently comprises three independent non-executive directors, Mr. Lam Kin Fung Jeffrey, Mr. Leung Yu Ming Steven and Dr. Wong Lung Tak Patrick. It is chaired by Mr. Lam Kin Fung Jeffrey. The major roles and functions of the Audit Committee are set out in its terms of reference which include duties specified in the CG Code and are posted on the Company's website in the section of "Corporate Governance" under the column of "Corporate Disclosure" and on the Stock Exchange's website.

The Audit Committee has reviewed together with the management and independent auditors the accounting policies and practices adopted by the Group and discussed auditing, internal control and financial reporting matters, including reviewing the Group's consolidated results for the year ended 31 December 2021. When reviewing the Company's interim and annual reports, the Audit Committee has focused not only on the impact of the changes in accounting policies and practices, but also on the compliance with applicable accounting standards, the Listing Rules and relevant legal requirements. It has also reviewed the financial statements before submission to the Board.

The Audit Committee has reviewed with the management, among other matters, the risk management and internal control systems covering all material controls, including financial, operational and compliance controls and risk management functions and the arrangements for employees to raise concerns in confidence about possible improprieties in financial reporting, internal control and other matters. The Audit Committee has reviewed the engagement of independent auditors and the effectiveness of the audit process.

### REMUNERATION COMMITTEE

The Remuneration Committee currently comprises two executive directors, Mr. Cheung Chung Kiu and Dr. Lam How Mun Peter, and three independent non-executive directors, Mr. Lam Kin Fung Jeffrey, Mr. Leung Yu Ming Steven and Dr. Wong Lung Tak Patrick. It is chaired by Mr. Leung Yu Ming Steven. The major roles and functions of the Remuneration Committee are set out in its terms of reference which include duties specified in the CG Code and are posted on the Company's website in the section of "Corporate Governance" under the column of "Corporate Disclosure" and on the Stock Exchange's website.

The Remuneration Policy for executive directors of the Company is determined with reference to the Group's operating results, duties and level of responsibility of the executive directors and the prevailing market conditions which are reviewed annually in order to provide remuneration and compensation packages competitive to attract, retain and motivate high quality executives to serve the Group. The fee for non-executive directors is determined with reference to each of their duties and level of responsibility with the Company and is reviewed on an annual basis. Details of the directors' remuneration for 2021 are set out in note 9 to the financial statements on pages 77 to 78.

During 2021, the Remuneration Committee has assessed the performance of the executive directors, reviewed and discussed, among other matters, the remuneration packages (including the annual performance bonus policy) of the executive directors, the remuneration of the non-executive directors, the existing share option scheme, the retirement benefit scheme and the long-term incentive arrangement. It has also reviewed the Remuneration Policy and its implementation. Being given the delegated responsibility, the Remuneration Committee has determined the remuneration packages of the executive directors of the Company.

### NOMINATION COMMITTEE

The Nomination Committee currently comprises two executive directors, Mr. Cheung Chung Kiu and Dr. Lam How Mun Peter, and three independent non-executive directors, Mr. Lam Kin Fung Jeffrey, Mr. Leung Yu Ming Steven and Dr. Wong Lung Tak Patrick. It is chaired by Mr. Cheung Chung Kiu. The major roles and functions of the Nomination Committee are set out in its terms of reference which include duties specified in the CG Code and are posted on the Company's website in the section of "Corporate Governance" under the column of "Corporate Disclosure" and on the Stock Exchange's website.

The Nomination Committee is responsible for the nomination of directors pursuant to the Nomination Policy adopted by the Company. The Nomination Committee may identify potential candidates from any source as it may consider appropriate including without limitation its own contacts, referrals and recommendations including from other directors, members of management, the Company's advisors, and intermediary agencies retained at the Company's expense. To be eligible for consideration, a potential candidate must submit such information as may be required by the Nomination Committee for consideration. The Nomination Committee or its representatives, together with any directors the Nomination Committee considers appropriate, may interview the potential candidate identified. The Nomination Committee shall take into account all of the following criteria when evaluating an individual for nomination or appointment as director:

- i. whether the individual is qualified to serve as a director and, where applicable, will qualify as an independent non-executive director under applicable laws and regulations including the Listing Rules;
- ii. whether the individual is willing and able to serve as a director and to commit sufficient time and attention to the affairs of the Company:
- iii. whether and how the individual can contribute to the Board, taking into account such factors including without limitation the individual's business and professional experience and qualifications, skills, education, knowledge, character and integrity;
- iv. potential conflict of interests;
- v. the requirement for Board diversity in accordance with the Company's policy on Board diversity; and
- vi. such other factors as the Nomination Committee may from time to time consider appropriate and in the best interests of the Company and its shareholders as a whole.

The Nomination Committee shall select or make recommendations to the Board on the selection of the most appropriate candidates for election or appointment, including the proposed terms and conditions of appointment.

The Company has adopted a Board Diversity Policy setting out the approach to achieve a diverse Board. Taking into account factors including the size of the Board, its composition of executive and non-executive directors, and the Company's principal activities and needs, election of candidates shall be based on a range of diversity perspectives, including but not limited to gender, age, cultural and educational background, ethnicity, professional experience, skills, knowledge and length of service. All appointments will be based on meritocracy, and candidates will be considered against objective criteria, having due regard for the benefits of diversity on the Board.

During 2021, the Nomination Committee has reviewed and discussed, among other matters, (i) the structure, size and composition including the skills, knowledge, experience and diversity of the Board; (ii) the independence of independent non-executive directors of the Board; (iii) the re-appointment of directors and succession planning for directors; (iv) the recommendation for re-election of retiring directors; and (v) the Nomination Policy and the Board Diversity Policy and their implementation.

### CORPORATE GOVERNANCE FUNCTION

The Board does not have a Corporate Governance Committee. The functions that would be carried out by a Corporate Governance Committee are performed by the Board as a whole and are as follows:

- 1. to develop and review the Company's policies and practices on corporate governance;
- 2. to review and monitor the training and continuous professional development of directors and senior management;
- 3. to review and monitor the Company's policies and practices in compliance with legal and regulatory requirements:
- 4. to develop, review and monitor the code of conduct and compliance manual (if any) applicable to employees and directors; and
- 5. to review the Company's compliance with the CG Code and disclosure in the Corporate Governance Report.

The Corporate Governance Policy is formulated with an emphasis on the Board's quality, effective internal control, stringent disclosure practices and transparency and accountability to all shareholders of the Company. The Board strives to comply with the code provisions and reviews its Corporate Governance Policy regularly in order to maintain high standards of business ethics and corporate governance, and to ensure the full compliance of our operations with applicable laws and regulations.

During 2021, members of the Board have reviewed and discussed, among other things, the Company's policies and practices on corporate governance at regular board meetings. They have also reviewed and monitored the training and continuous professional development of directors, and the Company's policies and practices on compliance with legal and regulatory requirements as well as its disclosure in the Corporate Governance Report. The Board has reviewed the code of conduct applicable to employees and directors setting out the standards of behaviour that the Company expects from them and the guidelines on how they should handle different situations in business dealings with the Group.

### INDEPENDENT AUDITORS' REMUNERATION

During 2021, the remuneration paid/payable to the Company's independent auditors, Messrs. Ernst & Young amounted to a total of HK\$7,981,500, of which HK\$5,800,000 was for audit services and HK\$2,181,500 for non-audit services including agreed-upon procedures on the interim financial report and preliminary annual result announcement, review and report on the financial information and tax services.

### **COMPANY SECRETARY**

The Company Secretary has undertaken not less than 15 hours of relevant professional training during 2021.

### SHAREHOLDERS' RIGHTS

The following is a brief summary of certain rights of shareholders, which are subject to applicable laws and regulations, including without limitation, the Companies Act, the Listing Rules and the Bye-laws.

### 1. Convening special general meeting

Members of the Company may, by a written requisition, require the Directors to convene an SGM for the transaction of any business specified in such requisition. A valid requisition may be made by a member or members of the Company holding at the date of deposit of the requisition not less than one-tenth of the paid-up capital of the Company which at that date carries voting rights at general meetings of the Company. The requisition must state the purpose(s) of the requisitioned SGM, and must be signed by the requisitionist(s). The requisition may consist of several documents in like form each signed by one or more requisitionists, which must be deposited at the Company's registered office in Bermuda at Clarendon House, 2 Church Street, Hamilton HM 11, Bermuda. To ensure that it is received by the Company at the earliest opportunity, a copy of the signed requisition may also be deposited at the Company's principal place of business in Hong Kong at 25th Floor, China Resources Building, 26 Harbour Road, Wanchai, Hong Kong, for the attention of the Board or the Company Secretary.

If the Directors fail to proceed to convene an SGM within 21 days from the date of deposit of the requisition, the requisitionist(s) (or any of them representing more than one-half of their total voting rights) may himself/themselves convene an SGM, which must be held within 3 months of the date of deposit of the requisition. The SGM must be convened by the requisitionist(s) in the same manner as nearly as possible as that in which SGM is to be convened by the Directors. The requisitionist(s) is/are entitled to be repaid any reasonable expenses he/they incur(s) as a result of the failure of Directors duly to convene an SGM. These expenses will be payable by the Company and any sum so repaid shall be retained by the Company out of any sums due or to become due from the Company by way of fees or other remuneration to such defaulting Directors in respect of their services.

## 2. Putting forward proposals at shareholders' meetings

Members of the Company may by a written requisition and at their expense (unless the Company otherwise resolves) require the Company to:

- (a) give to members of the Company entitled to receive notice of the next annual general meeting notice of any resolution which may properly be moved and is intended to be moved at the next annual general meeting of the Company; and/or
- (b) circulate to members of the Company entitled to receive notice of any general meeting any statement of not more than 1,000 words with respect to the matter referred to in any proposed resolution or the business to be dealt with at that general meeting.

A valid requisition may be made by either:

- (a) any number of members of the Company representing not less than one-twentieth of the total voting rights of all the members having at the date of the requisition the right to vote at the meeting to which the requisition relates or
- (b) not less than 100 members of the Company.

The requisition signed by the requisitionists (or two or more copies which between them bear the signatures of all the requisitionists) must be deposited at the Company's registered office in Bermuda at Clarendon House, 2 Church Street, Hamilton HM 11, Bermuda. To ensure that it is received by the Company at the earliest opportunity, a copy of the signed requisition may also be deposited at the Company's principal place of business in Hong Kong at 25th Floor, China Resources Building, 26 Harbour Road, Wanchai, Hong Kong, for the attention of the Board or the Company Secretary and,

- (a) in the case of a requisition requiring notice of a resolution to be moved at an annual general meeting, not less than six weeks before the annual general meeting; and
- (b) in the case of any other requisition, not less than one week before the general meeting.

The requisitionists must deposit or tender with the requisition a sum which is reasonably sufficient to meet the Company's expenses in giving effect to the requisition.

## 3. Proposing a person for election as director

Shareholders may propose a person for election as director, the procedures for which are available on the Company's website in the section of "Corporate Governance" under the column of "Corporate Disclosure".

## 4. Sending enquiries to the Board

Shareholders may send any enquiries to the Board by mail, email or telephone to the Company's Head of Investor Relations, whose contact details are as follows:

Address: 25th Floor, China Resources Building, 26 Harbour Road, Wanchai, Hong Kong

Email: ccland@ccland.com.hk Telephone: +852 2820 7315

### **INVESTOR RELATIONS**

The Company has adopted a Shareholders Communication Policy. The use and effectiveness of such policy are monitored and reviewed regularly by the Board. The Company recognises the importance of shareholders' privacy and therefore will not disclose shareholders' information without their consent, unless required by law to do so. To achieve equal access to information on the Company's latest major developments, measures have been taken to ensure all necessary information and appropriate updates are made available to investors in a timely manner through the Company's website. In addition to financial reports, all announcements and circulars of the Company including results announcements, notices of general meetings and associated explanatory documents released by the Company to the Stock Exchange are posted on the Company's website under the column of "Corporate Disclosure". Other information such as presentation materials and press releases to be issued to shareholders and potential investors of the Company will also be made available on the Company's website. Shareholders should direct their questions about their shareholdings to the Company's share registrars. For enquiry about the information of the Company, shareholders may contact our Head of Investor Relations, whose contact details are set out under the heading of "Sending enquiries to the Board" above. Shareholders are encouraged to participate in the Company's general meetings where members of the Board will be available to answer their questions.

The Company has also adopted a Disclosure of Inside Information Policy. It sets out a framework for the release and control of inside information to ensure that the Company is able to meet its legal and regulatory obligations and requirements as a listed corporation. The Board is generally responsible for ensuring that the Group complies with its disclosure obligations regarding inside information and has established a disclosure group comprising certain directors and management to assist it in determining whether any particular information is inside information and overseeing and coordinating disclosure of inside information of the Group. Inside information should be disclosed by way of an announcement in accordance with the requirements of the SFO and the Listing Rules. Before relevant information is fully disclosed to the public, the disclosure group will help the Board to ensure that such information is kept strictly confidential.

The Company has adopted a Dividend Policy, which sets out the principle for determining the declaration or recommendation of dividends to Shareholders in such amount and manner, and at such time as may be determined or recommended by the Board from time to time but subject always to consideration of the following factors:

- (a) the requirements of the Company's constitutional documents;
- (b) the requirements of the Companies Act 1981 of Bermuda and any other applicable laws and regulations to which the Company is subject from time to time:
- (c) any banking or other funding covenants by which the Group is bound from time to time;
- (d) the operating requirements of the Group; and
- (e) the interests of Shareholders.

The Board may take into consideration one or more of the following factors in determining the operating requirements of the Group referred to above:

- (a) actual and expected financial results of the Group:
- (b) liquidity, cashflow and gearing position of the Group;
- (c) capital and other reserve requirements of the Group;
- (d) position of retained earnings and other distributable reserves of the Group;
- (e) general business conditions and strategies of the Group;
- (f) general economic conditions and other internal or external factors that may have an impact on the business or financial performance and position of the Group; and
- (g) any other factors the Board may deem relevant and/or appropriate.

The Company's constitutional documents are made available on the Company's website in the section of "Corporate Governance" under the column of "Corporate Disclosure" and on the Stock Exchange's website. During the year, there was no significant change in them.

### RISK MANAGEMENT AND INTERNAL CONTROLS

The Board is responsible for the Group's risk management and internal control systems and for reviewing their effectiveness. The Board recognizes that the Group's risk management and internal control systems play a key role in the identification, evaluation and management of risks faced by the Group, the assurance of continued compliance with laws and regulations by the Group, and the provision of reasonable assurance on the Group against material misstatement, error, loss or fraud. The Board appreciates that the Group is exposed to risks in achieving its business objectives and strives to maintain such risks at acceptable level through the design, implementation and monitoring of effective risk management and internal control systems.

The risk management and internal control systems are established within the Company and its subsidiaries for facilitating effective operations, for safeguarding assets against unauthorized use, for maintaining proper accounting records, for ensuring the reliability of financial reporting and information, and for ensuring compliance with applicable laws and regulations. The establishment of risk management and internal control systems involves identifying the key functions carried out by the Group, the individual activities undertaken within those functions, the risks associated with each activity in achieving the Group's business objectives, evaluating the potential impact and acceptable level of such risks, developing and monitoring the effectiveness of procedures to manage and to minimise the identified risks, having regard to the particular circumstances of the Group including business operations, operating environment, compliance with applicable laws and regulations and financial reporting requirements. As part of the risk management and internal control systems, functional reporting and financial reporting procedures appropriate to the business of the Company's subsidiaries are established for application within the Group. These procedures are designed to enable timely and reliable functional and financial reporting by subsidiaries of the Company, and to facilitate proper handling and dissemination of inside information. A formal annual review of these procedures is carried out by the Board. In addition, the Board also receives updates from the Internal Audit department on areas that specifically affect the Company.

The Company has maintained an internal audit function which forms part of the permanent establishment of the Group and is internally resourced and staffed by qualified accounting personnel with suitable experience. The internal audit function carries out analysis and independent appraisal on the adequacy and effectiveness of the Group's risk management and internal control systems. These procedures are designed to manage rather than eliminate risk and, by their nature, can only provide reasonable, but not absolute, assurance against material misstatement or loss. The Board is responsible for ensuring that recommendations made by the internal audit function are properly implemented.

The Audit Committee has kept under review the Group's risk management and internal control systems and the effectiveness of the internal audit function. Based on its review, the Audit Committee advises the Board on the effectiveness of the Group's risk management and internal control systems, including the adequacy of resources, staff qualifications and experience, training programmes and budget of the Company's accounting and financial reporting function.

The Board has also conducted an annual review of the effectiveness of the Group's risk management and internal control systems, and considered the work of the internal audit function and advice from the Audit Committee in this regard. During the year under review, the Board considers that the Group has complied with the provisions on risk management and internal controls as stipulated in the CG Code. The Board is satisfied that the Group's risk management and internal control systems including financial, operational and compliance controls as appropriate to the Group have been put in place, effective and adequate, and that no significant areas of improvement have been revealed.

## DIRECTORS' RESPONSIBILITY FOR PREPARING THE FINANCIAL STATEMENTS

The Board acknowledges that it is responsible for the preparation of financial statements of the Group and for ensuring that financial statements are prepared in accordance with statutory requirements and applicable accounting standards. The Board also ensures the timely publication of financial statements of the Group. The directors confirm that, to the best of their knowledge, information and belief, having made all reasonable enquiries, they are not aware of any material uncertainties relating to events or conditions that may cast significant doubt upon the Company's ability to continue as a going concern.

The statement of the independent auditors of the Company, Messrs. Ernst & Young, about their reporting responsibilities on the financial statements of the Group is set out in the Independent Auditor's Report on pages 38 to 40.

# **Directors' Report**

The Directors present their report and the audited financial statements of the Company and of the Group for the year ended 31 December 2021.

### PRINCIPAL ACTIVITIES

The principal activity of the Company is investment holding. The principal activities of its subsidiaries focus on property development and investment, as well as treasury investments, details of which are set out in note 1 to the financial statements. There were no significant changes in the nature of the Group's principal activities during the year.

### RESULTS AND DIVIDENDS

The results of the Group for the year ended 31 December 2021 and the Group's financial position at that date are set out in the financial statements on pages 41 to 121.

The Directors recommend the payment of a final dividend of HK\$0.02 per ordinary share in respect of the year to the shareholders on the Company's register of members at the close of business on 27 May 2022.

### SUMMARY FINANCIAL INFORMATION

A summary of the published results and assets and liabilities of the Group for the last five financial years, as extracted from the audited financial statements, is set out on page 122. The summary does not form part of the audited financial statements.

### **BUSINESS REVIEW**

A fair review of the business of the Group during the year and a description of possible risks and uncertainties facing the Group are set out in Chairman's Statement on pages 6 to 7 and Management Discussion and Analysis on pages 8 to 15 respectively. An indication of the likely future development in the Group's business is set out in the Chairman's Statement on pages 6 to 7 and Management Discussion and Analysis on pages 8 to 15 respectively. An analysis of the Group's performance during the year using financial key performance indicators is set out in the Financial Highlights on page 3 and the Five-Year Financial Summary on page 122. Discussions on the Group's environmental policies and performance, the Group's compliance with the relevant laws and regulations that have a significant impact on the Group, and an account of Group's key relationships with its employees, customers and suppliers and others that have a significant impact on the Group and on which the Group's success depends are set out in Management Discussion and Analysis on pages 8 to 15, Environmental, Social and Governance Report on pages 17 to 24, Corporate Governance Report on pages 25 to 31 and "Major Customers and Suppliers" of this Directors' Report on page 33.

### SHARE CAPITAL

Details of movements in the Company's share capital during the year are set out in note 30 to the financial statements.

### PRE-EMPTIVE RIGHTS

There is no pre-emptive rights provision in the Companies Act or in the Bye-laws.

### PERMITTED INDEMNITY

The Bye-laws provides that Directors and other officers shall be indemnified and secured harmless out of the assets and profits of the Company from and against all actions, costs, charges, losses, damages and expenses which they or any of them shall or may incur or sustain by or by reason of any act done, concurred in or omitted in or about the execution of their duty, or supposed duty, in their respective offices or trusts. Such provision was in force during the year. In addition, the Company has maintained appropriate directors' and officers' liability insurance in respect of relevant legal actions against the Directors and officers.

## PURCHASE, SALE OR REDEMPTION OF THE COMPANY'S LISTED SECURITIES

On 21 October 2021, the US\$250,000,000 6.35% guaranteed notes due 2022 were redeemed in full at their principal amount together with interest accrued to the redemption date, and were cancelled and delisted from the Stock Exchange on 29 October 2021.

Save as aforesaid, neither the Company nor any of its subsidiaries had purchased, sold or redeemed any of the Company's listed securities during the year.

### RESERVES

Details of movements in the reserves of the Company and of the Group during the year are set out in note 43 to the financial statements and in the consolidated statement of changes in equity respectively.

### **DISTRIBUTABLE RESERVES**

As at 31 December 2021, the Company's reserves available for distribution to shareholders, calculated in accordance with the Companies Act, amounted to HK\$96,634,000, of which HK\$77,647,000 has been proposed as a final dividend for the year. In addition, the Company's share premium account in the amount of HK\$11,977,078,000 may be distributed in the form of fully paid bonus shares.

### CHARITABLE CONTRIBUTIONS

During the year, the Group had made charitable contributions amounting to HK\$245,000.

### MAJOR CUSTOMERS AND SUPPLIERS

During the year, revenue from the Group's five largest customers accounted for 51% of the Group's revenue and revenue from the largest customer included therein amounted to 16%. There was no purchase from suppliers by the Group during the year.

During the year, none of the Directors, their close associates or shareholders, who to the knowledge of the Directors own more than 5% of the Company's issued share capital, had any interest in any of the Group's five largest customers.

A discussion on our supply chain management relating to social and environmental performance was set out in "Environmental, Social and Governance Report" on pages 17 to 24.

### **DIRECTORS**

The Directors during the year and for the period from 1 January 2022 to the date of this report were as follows:

### **Executive directors:**

Mr. Cheung Chung Kiu (Chairman)

Dr. Lam How Mun Peter (Deputy Chairman and Managing Director)

Mr. Wong Chi Keung (Deputy Chairman)

Mr. Leung Chun Cheong

Mr. Leung Wai Fai

### Independent non-executive directors:

Mr. Lam Kin Fung Jeffrey

Mr. Leung Yu Ming Steven

Dr. Wong Lung Tak Patrick

In accordance with Bye-law 87 of the Bye-laws, Mr. Cheung Chung Kiu, Mr. Leung Chun Cheong and Mr. Leung Yu Ming Steven will retire and, being eligible, have offered themselves for re-election at the AGM. All other Directors will continue to be in office.

The Company has received from each of the independent non-executive directors, Messrs. Lam Kin Fung Jeffrey, Leung Yu Ming Steven and Wong Lung Tak Patrick, an annual written confirmation of their independence pursuant to Rule 3.13 of the Listing Rules. The Board has reviewed their independence based on such confirmation and considers all of them remaining independent.

### **DIRECTORS' BIOGRAPHIES**

The Company has received the following notifications from Directors relating to the changes in their information:

Mr. Cheung Chung Kiu has since 10 November 2021 resigned as an Executive Director, the Chairman and the Managing Director of Y. T. Realty Group Limited, the shares of which are listed on the Stock Exchange (stock code: 75).

Dr. Wong Lung Tak Patrick has since 1 January 2022 ceased to be an Independent Non-executive Director of Li Bao Ge Group Limited, the shares of which are listed on the Stock Exchange (stock code: 1869).

Updated biographical details of the Directors existing as at the date of this report are set out on pages 4 to 5.

### **DIRECTORS' SERVICE CONTRACTS**

No Director offering for re-election at the AGM has a service contract with any company in the Group which is not terminable by such company within one year without payment of compensation (other than statutory compensation).

# **Directors' Report**

# DIRECTORS' MATERIAL INTERESTS IN TRANSACTIONS, ARRANGEMENTS OR CONTRACTS

No transaction, arrangement or contract of significance to the business of the Group to which the Company or any of its subsidiaries was a party and in which a Director or an entity connected with the Director is or was materially interested in, either directly or indirectly, was subsisting during the year or at the end of the year.

### MANAGEMENT CONTRACTS

No contract concerning the management and administration of the whole or any substantial part of the business of the Company was entered into or existed during the year.

### REMUNERATION DETAILS

Details of the Directors' remuneration and the five highest-paid individuals in the Group are set out in notes 9 and 10 to the financial statements respectively.

### REMUNERATION POLICY

The remuneration policy for employees of the Group is formulated based on the merit, qualifications, performance and competence of individual employee which are reviewed regularly in order to provide competitive compensation packages at market rates sufficient to reward satisfactory performance and attract, retain and motivate employees. The Company has adopted share option scheme as a long-term incentive to eligible employees and directors to recognize and reward their contribution to the Group, details of which are set out in note 32 to the financial statements. Remuneration policy for Directors is set out in Corporate Governance Report on pages 25 to 31.

### DIRECTORS' AND CHIEF EXECUTIVE'S INTERESTS AND SHORT POSITIONS

As at 31 December 2021, details of the interests and short positions of each of the Directors and the chief executive of the Company in the shares, underlying shares and debentures of the Company or any of its associated corporations (within the meaning of Part XV of the SFO) required to be recorded in the register kept by the Company under Section 352 of the SFO, or otherwise notified to the Company and the Stock Exchange pursuant to the Model Code, were as follows:

## (a) Interests in shares of the Company (long positions)

Name of directors	Capacity in which interests are held	Number of shares held	Approximate percentage 4
Cheung Chung Kiu	Interest of controlled corporation	2,724,239,906 <sup>1</sup>	70.17
Lam How Mun Peter	Beneficial owner	486,753	0.01
Leung Chun Cheong	Beneficial owner	667,000	0.02

# (b) Interests in shares and debentures of the Company's associated corporation (long positions)

### (i) Shares

Name of director	Name of associated corporation	interests are held	Shares held	Approximate percentage 4
Cheung Chung Kiu	The Cross-Harbour Holdings Limited ("CHH") (stock code: 32)	Interest of controlled corporation	258,415,585 <sup>2</sup>	69.33

### (ii) Debentures

Name of director	Name of associated corporation	Capacity in which interests are held	Amount of debentures held	debentures in same class in issue
Cheung Chung Kiu	Perfect Point Ventures Limited	Beneficial owner/ Interest of controlled corporation	US\$100,000,000 <sup>3</sup>	US\$300,000,000
Lam How Mun Peter	Perfect Point Ventures Limited	Beneficial owner	US\$500,000	US\$300,000,000

Amount of

#### Notes:

- 1. Such Shares were held directly by Fame Seeker Holdings Limited, which was wholly-owned by Windsor Dynasty Limited ("Windsor Dynasty"), which was in turn wholly-owned by Cheung Chung Kiu ("Mr. Cheung").
- 2. Such Shares were held directly by Rose Dynamics Limited, which was wholly-owned by Windsor Dynasty.
- 3. The aggregate amount of such debentures were held as to (i) USD50,000,000 in the capacity as beneficial owner and (ii) USD50,000,000 in the capacity as interest of corporation controlled by Mr. Cheung.
- 4. Approximate percentage refers to the aggregate interests of a director in the shares of such company expressed as a percentage (rounded to two decimal places) of the issued share capital of such company as at 31 December 2021.

Save as disclosed above, as at 31 December 2021, the Company had not been notified of any interests or short positions in the shares, underlying shares or debentures of the Company or any of its associated corporations (within the meaning of Part XV of the SFO) required to be recorded in the register kept by the Company under Section 352 of the SFO, or otherwise notified to the Company and the Stock Exchange pursuant to the Model Code.

### DIRECTORS' RIGHTS TO ACQUIRE SHARES OR DEBENTURES

Save as disclosed under the sections headed "Directors' and Chief Executive's Interests and Short Positions" above and "Share Options" below, and in the share option scheme disclosures set out in note 32 to the financial statements, at no time during the year was the Company, or any of its subsidiaries, a party to any arrangement to enable the Directors to acquire benefits by means of the acquisition of shares in, or debentures of, the Company or any other body corporate, and none of the Directors, or any of their associates, had any rights to subscribe for shares of the Company, or had exercised any such rights during the year.

## **SHARE OPTIONS**

On 21 May 2015, the Company adopted a share option scheme ("2015 Scheme"), details of which were disclosed in the Company's circular dated 16 April 2015 and are set out in note 32 to the financial statements. No share options have been granted under the 2015 Scheme since its adoption and up to 31 December 2021.

## **EQUITY-LINKED AGREEMENTS**

Save for the share option schemes described above, the Group has not entered into any equity-linked agreements during the year.

# DISCLOSEABLE INTERESTS AND SHORT POSITIONS OF SHAREHOLDERS UNDER THE SFO

As at 31 December 2021, details of the interests and short positions of every person, other than directors or the chief executive of the Company, in the shares and underlying shares of the Company as recorded in the register required to be kept by the Company under Section 336 of the SFO were as follows:

Name of shareholder	Capacity in which interests are held	Number of shares held	Approximate percentage <sup>2</sup>
Windsor Dynasty	Interest of controlled corporation	2,724,239,906 1	70.17

### Notes:

- 1. Please refer to Note 1 to the paragraph "Interests in shares of the Company (long positions)" of the section headed "Directors' and Chief Executive's Interests and Short Positions" above.
- 2. Approximate percentage refers to the aggregate interest which the shareholder held or had short positions in the shares of the Company expressed as a percentage (rounded to two decimal places) of the issued share capital of the Company as at 31 December 2021.
- 3. All of the interests disclosed above represent long positions.

Save as disclosed above, as at 31 December 2021, the Company had not been notified of any interests or short positions of any other person, other than directors or the chief executive of the Company, in the shares or underlying shares of the Company required to be recorded in the register kept by the Company under Section 336 of the SFO.

# **Directors' Report**

## **DIRECTORS' INTEREST IN COMPETING BUSINESS**

As far as the Directors aware, none of the Directors had any interests in business which competed or was likely to compete, either directly or indirectly, with the businesses of the Group save as disclosed below.

Mr. Cheung was an executive director and substantial shareholder of Y. T. Realty Group Limited ("YTR") (stock code: 75) until 10 November 2021. YTR is an investment holding company and the principal activities of its subsidiaries are property businesses, including property investment and property development. Mr. Cheung is a director and/or substantial shareholder in certain private companies, which together with their subsidiaries are engaged directly or indirectly in property investment and property management services businesses.

The Directors are aware of their fiduciary duties to the Company and that they must, in the performance of their duties as directors, avoid actual and potential conflicts of interest and duty, and not to profit themselves to the detriment of the Company. Further, there are provisions in the Bye-laws prohibiting a Director from voting, or being counted in the quorum, on any resolution of the Board approving any contract or arrangement or any other proposal in which the Director or any of his/her associate(s) is materially interested in except for certain permitted matters. The Board also has a sufficient number of independent non-executive directors to ensure that the interests of the general body of shareholders will be adequately represented. The Directors are therefore of the view that the Company is capable of carrying on the Group's business independently of, and at arm's length from, such business in which any Director is regarded as being interested and which may compete with the business of the Group.

#### RELATED PARTY TRANSACTIONS

During the year, the Group entered into certain transactions with parties regarded as "related parties" under the applicable accounting principles. Details of these transactions are set out in note 37 to financial statements.

# DISCLOSURE PURSUANT TO RULE 13.20 OF THE LISTING RULES

As disclosed by the Company in its announcement dated 16 September 2021 (the "Announcement"), Relevant Advance amounting to approximately HK\$4,624,003,000 had been made by the Group to the JV Group on 16 September 2021 on an interest-free and unsecured basis with no fixed repayment term in support of the obligations of the obligors (all being members of the JV Group).

As at 31 December 2021, such Relevant Advance made by the Group to the JV Group continued to exceed 8% under the assets ratio as defined under Rule 14.07(1) of the Listing Rules for the Company, and were on an interest-free and unsecured basis with no fixed repayment term as set out below:

	HK\$'000
Shareholder's loan	1,733,610
Guarantee given for the outstanding payment in connection with the acquisition of the Project by the JV Group	105,280
Guarantee and loan financing undertaking in connection with banking facilities granted to the JV Group	2,509,349
Total amount	4,348,239

Note: All capitalized terms used in this section have the same meanings ascribed to them in the Announcement.

# DISCLOSURE UNDER RULE 13.21 OF THE LISTING RULES

On 9 October 2019, the Company was granted a 36-month term loan facility for an aggregate amount of HK\$2,300,000,000 under a facility agreement, pursuant to which, it is (among other matters) an event of default if Mr. Cheung, save for certain exceptions, (i) directly or indirectly, is not or ceases to be the shareholder holding the largest shareholding of the Company; (ii) does not or ceases to hold beneficially (directly or indirectly) of 35% or more of the issued share capital of the Company (excluding any part of that issued share capital that carries no right to participate beyond a specified amount in a distribution of either profits or capital); or (iii) does not or ceases to have control of the Company. Upon the occurrence of an event of default which is continuing, commitments of the lenders or any part thereof under the facility agreement may immediately be cancelled, and/or all or any part of the loans under the facility, together with accrued interest, and all other amounts accrued or outstanding under the facility agreement and other ancillary finance documents may become immediately due and payable, and/or all or any part of the loans under the facility may become payable on demand.

# DISCLOSURE PURSUANT TO RULE 13.22 OF THE LISTING RULES

The Group had provided financial assistance to, and guarantee for, affiliated companies in the aggregate amount of HK\$10,508,528,000, which represented approximately 32.9% of the Group's total assets as at 31 December 2021.

In accordance with the requirement under Rule 13.22 of the Listing Rules, the pro forma combined balance sheet of those affiliated companies as at 31 December 2021 is presented below:

	Combined balance sheet HK\$'000
Non-current assets	3,613,445
Current assets	36,368,623
Current liabilities	(13,024,978)
Non-current liabilities	(10,731,812)
Net assets	16,225,278
Share capital	5
Reserves	16,220,380
Non-controlling interests	4,893
Total Equity	16,225,278

As at 31 December 2021, the consolidated attributable interest of the Group in these affiliated companies amounted to HK\$7,675,188,000.

#### **ISSUE OF NOTES**

During the year, the Group raised US\$300 million through the issue of 5.2% Guaranteed Notes due 2025 ("2021 Notes"). The proceeds, after deducting the issue expenses, had been used for the redemption of the Guaranteed Notes due 2022 with the remaining proceeds earmarked for general working capital of the Group. Details of the 2021 Notes are set out in note 28 to the financial statements.

#### **EVENTS AFTER THE REPORTING PERIOD**

Details of significant events which took place subsequent to the reporting period are set out in note 41 to the financial statements.

#### SUFFICIENCY OF PUBLIC FLOAT

Based on information that is publicly available to the Company and within the knowledge of the Directors, the Company has maintained a sufficient public float throughout the year and up to the date of this report as required under the Listing Rules.

#### INDEPENDENT AUDITORS

Ernst & Young will retire and a resolution for their re-appointment as independent auditors of the Company will be proposed at the AGM.

On behalf of the Board

# Cheung Chung Kiu

Chairman

Hong Kong, 22 March 2022

# **Independent Auditor's Report**



To the shareholders of C C Land Holdings Limited (Incorporated in Bermuda with limited liability)

#### OPINION

We have audited the consolidated financial statements of C C Land Holdings Limited (the "Company") and its subsidiaries (the "Group") set out on pages 41 to 121, which comprise the consolidated statement of financial position as at 31 December 2021, and the consolidated statement of profit or loss, the consolidated statement of comprehensive income, the consolidated statement of changes in equity and the consolidated statement of cash flows for the year then ended, and notes to the consolidated financial statements, including a summary of significant accounting policies.

In our opinion, the consolidated financial statements give a true and fair view of the consolidated financial position of the Group as at 31 December 2021, and of its consolidated financial performance and its consolidated cash flows for the year then ended in accordance with Hong Kong Financial Reporting Standards ("HKFRSs") issued by the Hong Kong Institute of Certified Public Accountants ("HKICPA") and have been properly prepared in compliance with the disclosure requirements of the Hong Kong Companies Ordinance.

#### **BASIS FOR OPINION**

We conducted our audit in accordance with Hong Kong Standards on Auditing ("HKSAs") issued by the HKICPA. Our responsibilities under those standards are further described in the *Auditor's responsibilities for the audit of the consolidated financial statements* section of our report. We are independent of the Group in accordance with the HKICPA's *Code of Ethics for Professional Accountants* (the "Code"), and we have fulfilled our other ethical responsibilities in accordance with the Code. We believe that the audit evidence we have obtained is sufficient and appropriate to provide a basis for our opinion.

# **KEY AUDIT MATTERS**

Key audit matters are those matters that, in our professional judgement, were of most significance in our audit of the consolidated financial statements of the current period. These matters were addressed in the context of our audit of the consolidated financial statements as a whole, and in forming our opinion thereon, and we do not provide a separate opinion on these matters. For each matter below, our description of how our audit addressed the matter is provided in that context.

We have fulfilled the responsibilities described in the *Auditor's responsibilities for the audit of the consolidated financial statements* section of our report, including in relation to these matters. Accordingly, our audit included the performance of procedures designed to respond to our assessment of the risks of material misstatement of the consolidated financial statements. The results of our audit procedures, including the procedures performed to address the matters below, provide the basis for our audit opinion on the accompanying consolidated financial statements.

#### Key audit matter

#### How our audit addressed the key audit matter

#### Valuations of investment properties

As at 31 December 2021, the Group's investment properties amounted to HK\$15,239,280,000 and were measured at fair value. The fair values of the investment properties were determined based on the valuations performed by a professional external valuer.

Significant estimation is required to determine the fair values of investment properties, which reflect market conditions at the end of the reporting period. Management engaged an external valuer to perform valuations on these investment properties at the end of the reporting period and in the absence of current prices in an active market for similar properties, the external valuer considered information from a variety of sources such as the estimated rental value of the relevant properties and made assumptions about the equivalent yield.

The accounting estimates and disclosures of the valuations of investment properties are included in notes 3 and 15 to the consolidated financial statements, respectively.

Our audit procedures to assess the valuations of investment properties included the following:

- obtaining and reviewing the valuation reports prepared by the external valuer engaged by the Group:
- assessing the external valuer's qualifications, experience and expertise and considering its objectivity and independence;
- involving our internal valuation specialists to assist us to assess the valuation methodologies applied and the key parameters and estimates including the estimated rental value and equivalent yield adopted in the valuations;
- comparing property-related data used as inputs for the valuations with underlying lease agreements and related documentation; and
- assessing the adequacy of the disclosures of the valuations of the investment properties in the consolidated financial statements.

# **Independent Auditor's Report**

# **KEY AUDIT MATTERS** (continued)

#### Key audit matter

#### How our audit addressed the key audit matter

As at 31 December 2021, the Group had amounts due from associates included in prepayments, deposits and other receivables, before impairment allowance, totalling

HK\$1,444,056,000. Impairment allowance provided for the amounts due from associates as at 31 December 2021 amounted to HK\$57,286,000.

Significant management judgement and estimates are required in determining the impairment losses for the amounts due from associates under the expected credit loss model in accordance with HKFRS 9 Financial Instruments ("HKFRS 9"). Management applied the general approach in calculating the expected credit losses under HKFRS 9 for the amounts due from associates and engaged an external valuer to assess the credit risk of each associate and prepare the expected credit loss calculations. The external valuer applied various elements, which involved forward-looking information and expected future cash flows, in assessing the expected credit losses.

The accounting judgements and estimates and disclosures of the Group's amounts due from associates are included in notes 3 and 23 to the consolidated financial statements, respectively

Impairment assessment on amounts due from associates included in prepayments, deposits and other receivables Our audit procedures to assess the impairment assessment of the amounts due from associates included the following:

- reviewing the background information and repayment capacity of the associates;
- obtaining and reviewing the expected credit loss calculations prepared by the external valuer engaged by the Group;
- assessing the external valuer's qualifications, experience and expertise and considering its objectivity and independence;
- involving our internal valuation specialists to assist us to assess the methodologies applied and the key parameters and estimates adopted in the expected credit loss calculations; and
- comparing the details of the amounts due from associates used as inputs for the expected credit loss calculations with underlying documentation. such as loan agreements.

# OTHER INFORMATION INCLUDED IN THE ANNUAL REPORT

The directors of the Company are responsible for the other information. The other information comprises the information included in the Annual Report, other than the consolidated financial statements and our auditor's report thereon.

Our opinion on the consolidated financial statements does not cover the other information and we do not express any form of assurance conclusion thereon.

In connection with our audit of the consolidated financial statements, our responsibility is to read the other information and, in doing so, consider whether the other information is materially inconsistent with the consolidated financial statements or our knowledge obtained in the audit or otherwise appears to be materially misstated. If, based on the work we have performed, we conclude that there is a material misstatement of this other information, we are required to report that fact. We have nothing to report in this regard.

# RESPONSIBILITIES OF THE DIRECTORS FOR THE CONSOLIDATED FINANCIAL **STATEMENTS**

The directors of the Company are responsible for the preparation of the consolidated financial statements that give a true and fair view in accordance with HKFRSs issued by the HKICPA and the disclosure requirements of the Hong Kong Companies Ordinance, and for such internal control as the directors determine is necessary to enable the preparation of consolidated financial statements that are free from material misstatement, whether due to fraud or error.

In preparing the consolidated financial statements, the directors of the Company are responsible for assessing the Group's ability to continue as a going concern, disclosing, as applicable, matters related to going concern and using the going concern basis of accounting unless the directors of the Company either intend to liquidate the Group or to cease operations or have no realistic alternative but to do so.

The directors of the Company are assisted by the Audit Committee in discharging their responsibilities for overseeing the Group's financial reporting process.

# AUDITOR'S RESPONSIBILITIES FOR THE AUDIT OF THE CONSOLIDATED FINANCIAL **STATEMENTS**

Our objectives are to obtain reasonable assurance about whether the consolidated financial statements as a whole are free from material misstatement, whether due to fraud or error, and to issue an auditor's report that includes our opinion. Our report is made solely to you, as a body, in accordance with section 90 of the Bermuda Companies Act 1981, and for no other purpose. We do not assume responsibility towards or accept liability to any other person for the contents of this report.

# **Independent Auditor's Report**

# AUDITOR'S RESPONSIBILITIES FOR THE AUDIT OF THE CONSOLIDATED FINANCIAL STATEMENTS (continued)

Reasonable assurance is a high level of assurance, but is not a guarantee that an audit conducted in accordance with HKSAs will always detect a material misstatement when it exists. Misstatements can arise from fraud or error and are considered material if, individually or in the aggregate, they could reasonably be expected to influence the economic decisions of users taken on the basis of these consolidated financial statements.

As part of an audit in accordance with HKSAs, we exercise professional judgement and maintain professional scepticism throughout the audit. We also:

- Identify and assess the risks of material misstatement of the consolidated financial statements, whether due to fraud or error, design and perform audit procedures responsive to those risks, and obtain audit evidence that is sufficient and appropriate to provide a basis for our opinion. The risk of not detecting a material misstatement resulting from fraud is higher than for one resulting from error, as fraud may involve collusion, forgery, intentional omissions, misrepresentations, or the override of internal control.
- Obtain an understanding of internal control relevant to the audit in order to design audit procedures that are appropriate in the circumstances, but not for the purpose of expressing an opinion on the effectiveness of the Group's internal control.
- Evaluate the appropriateness of accounting policies used and the reasonableness of accounting estimates and related disclosures made by the directors.
- Conclude on the appropriateness of the directors' use of the going concern basis of accounting and, based on the audit evidence obtained, whether a material uncertainty exists related to events or conditions that may cast significant doubt on the Group's ability to continue as a going concern. If we conclude that a material uncertainty exists, we are required to draw attention in our auditor's report to the related disclosures in the consolidated financial statements or, if such disclosures are inadequate, to modify our opinion. Our conclusions are based on the audit evidence obtained up to the date of our auditor's report. However, future events or conditions may cause the Group to cease to continue as a going concern.
- Evaluate the overall presentation, structure and content of the consolidated financial statements, including the disclosures, and whether the consolidated financial statements represent the underlying transactions and events in a manner that achieves fair presentation.
- Obtain sufficient appropriate audit evidence regarding the financial information of the entities or business activities within the Group to express an opinion on the consolidated financial statements. We are responsible for the direction, supervision and performance of the group audit. We remain solely responsible for our audit opinion.

We communicate with the Audit Committee regarding, among other matters, the planned scope and timing of the audit and significant audit findings, including any significant deficiencies in internal control that we identify during our audit.

We also provide the Audit Committee with a statement that we have complied with relevant ethical requirements regarding independence and to communicate with them all relationships and other matters that may reasonably be thought to bear on our independence, and where applicable, actions taken to eliminate threats or safeguards applied.

From the matters communicated with the Audit Committee, we determine those matters that were of most significance in the audit of the consolidated financial statements of the current period and are therefore the key audit matters. We describe these matters in our auditor's report unless law or regulation precludes public disclosure about the matter or when, in extremely rare circumstances, we determine that a matter should not be communicated in our report because the adverse consequences of doing so would reasonably be expected to outweigh the public interest benefits of such communication.

The engagement partner on the audit resulting in this independent auditor's report is Mr. CHUNG, Ho Ling.

Ernst & Young
Certified Public Accountants
27/F, One Taikoo Place
979 King's Road
Quarry Bay, Hong Kong

22 March 2022

# **Consolidated Statement of Profit or Loss**

Year ended 31 December 2021

	Notes	2021 HK\$'000	2020 HK\$'000
REVENUE: Interest income Revenue from other sources	5 5	87,113 560,938	106,403 482,412
Total revenue		648,051	588,815
Cost of services provided		(20,672)	(3,431)
Gross profit		627,379	585,384
Other income and gains, net Administrative expenses Reversal of impairment losses/(impairment losses)	5	324,424 (384,261)	781,819 (343,230)
on financial assets, net Other expenses Finance costs	8 6 7	(35,629) (408,992) (415,523)	957 (116,175) (374,096)
Share of profits and losses of: Joint ventures Associates		202,269 (2,720)	71,547 15,995
PROFIT/(LOSS) BEFORE TAX	8	(93,053)	622,201
Income tax credit/(expense)	11	583,132	(34,033)
PROFIT FOR THE YEAR ATTRIBUTABLE TO ORDINARY EQUITY HOLDERS OF THE PARENT		490,079	588,168
EARNINGS PER SHARE ATTRIBUTABLE TO ORDINARY EQUITY HOLDERS OF THE PARENT	13		
Basic and diluted		HK12.62 cents	HK15.15 cents

# Consolidated Statement of Comprehensive Income Year ended 31 December 2021

	Note	2021 HK\$'000	2020 HK\$'000
PROFIT FOR THE YEAR		490,079	588,168
OTHER COMPREHENSIVE INCOME/(LOSS)			
Other comprehensive income/(loss) that may be reclassified to profit or loss in subsequent periods:			
Debt investments at fair value through other comprehensive income: Changes in fair value Reclassification adjustment for gains/losses included		(113,124)	10,843
<ul><li>in the consolidated statement of profit or loss</li><li>impairment losses/(reversal of impairment losses), net</li><li>loss/(gain) on redemption/disposal</li></ul>	19	(10,688) 123,983	4,156 (3,875)
		171	11,124
Exchange differences on translation of foreign operations		(59,840)	500,654
Share of other comprehensive income/(loss) of joint ventures Share of other comprehensive income/(loss) of associates		(14,819) 8,337	23,265 (13,163)
Net other comprehensive income/(loss) that may be reclassified to profit or loss in subsequent periods		(66,151)	521,880
Other comprehensive income/(loss) that will not be reclassified to profit or loss in subsequent periods:			
Equity investments at fair value through other comprehensive income:  Changes in fair value		(2,320,131)	1 075 404
Net other comprehensive income/(loss) that will not be		(2,320,131)	1,875,484
reclassified to profit or loss in subsequent periods		(2,320,131)	1,875,484
OTHER COMPREHENSIVE INCOME/(LOSS) FOR THE YEAR		(2,386,282)	2,397,364
TOTAL COMPREHENSIVE INCOME/(LOSS)			
FOR THE YEAR ATTRIBUTABLE TO ORDINARY EQUITY HOLDERS OF THE PARENT		(1,896,203)	2,985,532

# **Consolidated Statement of Financial Position**

31 December 2021

	Notes	2021 HK\$'000	2020 HK\$'000
NON-CURRENT ASSETS Property and equipment	14	177,527	249,204
Investment properties Golf club membership	15	15,239,280 10,540	15,327,772 10,540
Investments in joint ventures Investments in associates	17 18	7,254,252 1,420,141	4,700,270 517,938
Financial assets at fair value through other comprehensive income Financial assets at fair value through profit or loss	19 20		2,842,090 1,850,497
Prepayments, deposits and other receivables Deferred tax assets	23 29	814,008 8,766	5,567 986
Total non-current assets		24,924,514	25,504,864
CURRENT ASSETS			
Trade receivables Loans and interest receivables	21 22	21,690 51,417	13,557 309,169
Prepayments, deposits and other receivables	23 19	586,955	1,230,374
Financial assets at fair value through other comprehensive income Financial assets at fair value through profit or loss	20	1,351,248	955,430 375,023
Prepaid income tax Pledged deposits	24	6,406 574,581	2,558 26,427
Restricted bank balances Cash and cash equivalents	24 24	88,202 4,357,747	194,475 5,528,650
Total current assets		7,038,246	8,635,663
CURRENT LIABILITIES			
Other payables and accruals Derivative financial instruments	25 26	392,932 16,766	475,018
Interest-bearing bank and other borrowings Tax payable	27	9,214,290 97,544	535,668 761,246
Total current liabilities		9,721,532	1,771,932
NET CURRENT ASSETS/(LIABILITIES)		(2,683,286)	6,863,731
TOTAL ASSETS LESS CURRENT LIABILITIES		22,241,228	32,368,595
NON-CURRENT LIABILITIES			
Interest-bearing bank borrowings	27 28	1,488,680	9,936,900
Notes payable Other payables	25	2,308,613 3,512	1,928,892 10,552
Derivative financial instruments Deferred tax liabilities	26 29	_ _	77,632 346
Total non-current liabilities	-	3,800,805	11,954,322
Net assets		18,440,423	20,414,273
EQUITY			
Issued capital Reserves	30 31	388,233 18,052,190	388,233 20,026,040
Total equity		18,440,423	20,414,273

Cheung Chung Kiu Director

Lam How Mun Peter Director

# **Consolidated Statement of Changes in Equity**Year ended 31 December 2021

				Attrib	outable to ordin	nary equity holde	ers of the Comp	any		
	Note	Issued capital HK\$'000	Share premium account HK\$'000	Exchange fluctuation reserve** HK\$'000	Cash flow hedge reserve HK\$'000	Fair value reserve (recycling) HK\$'000	Fair value reserve (non- recycling) HK\$'000	Share option reserve HK\$'000	Retained profits HK\$'000	Total equity HK\$'000
At 1 January 2020		388,233	11,977,078	83,046	-	(11,295)	468,477	138,819	4,462,030	17,506,388
Profit for the year		_	-	-	-	-	_	-	588,168	588,168
Other comprehensive income/(loss) for the year: Debt investments at fair value through other comprehensive income: Changes in fair value Reclassification adjustment for gains/losses included in the consolidated statement		-	-	-	-	10,843	-	-	-	10,843
of profit or loss  - impairment losses, net  - gain on redemption  Equity investments at fair value through other comprehensive		- -	- -	-	- -	4,156 (3,875)	- -	- -	- -	4,156 (3,875
income: Changes in fair value		-	-	-	-	-	1,875,484	-	-	1,875,48
Share of other comprehensive income of joint ventures		-	=	23,265	=	=	=	-	-	23,265
Share of other comprehensive income/(loss) of associates Exchange differences:		-	-	377	(13,540)	-	-	-	-	(13,163
Translation of foreign operations		=	-	500,654	=	=	=	=	=	500,654
Total comprehensive income/(loss) for the year Final 2019 dividend approved Lapse of share options	32	-	- - -	524,296 - -	(13,540) - -	11,124 - -	1,875,484 - -	- - (138,819)	588,168 (77,647) 138,819	2,985,532 (77,647
At 31 December 2020		388,233	11,977,078*	607,342*	(13,540)*	(171)*	2,343,961*	_*	5,111,370*	20,414,273

# Consolidated Statement of Changes in Equity Year ended 31 December 2021

		Attributable to ordinary equity holders of the Company							
	Note	Issued capital HK\$'000	Share premium account HK\$'000	Exchange fluctuation reserve** HK\$'000	Cash flow hedge reserve HK\$'000	Fair value reserve (recycling) HK\$'000	Fair value reserve (non-recycling) HK\$'000	Retained profits HK\$'000	Total equity HK\$'000
At 1 January 2021		388,233	11,977,078	607,342	(13,540)	(171)	2,343,961	5,111,370	20,414,273
Profit for the year		-	-	-	-	-	-	490,079	490,079
Other comprehensive income/(loss) for the year: Debt investments at fair value through other comprehensive income:									
Changes in fair value Reclassification adjustment for gains/losses included in the consolidated statement of profit or loss – reversal of impairment		-	-	-	-	(113,124)	-	-	(113,124
losses		-	-	-	-	(10,688)	-	-	(10,688
<ul> <li>loss on redemption/ disposal</li> </ul>		_	_	_	_	123,983	_	_	123,983
Equity investments at fair value through other comprehensive income:						,			,
Changes in fair value		-	-	-	-	-	(2,320,131)	-	(2,320,131
Share of other comprehensive loss of joint ventures		_	_	(14,819)	_	_	_	_	(14,819
Share of other comprehensive					0.227				0.007
income of associates Exchange differences:		-	-	-	8,337	-	-	-	8,337
Translation of foreign operations		-	_	(59,840)	-	-	_	-	(59,840
Total comprehensive income/(loss) for the year		_	-	(74,659)	8,337	171	(2,320,131)	490,079	(1,896,203
Final 2020 dividend approved Reclassification adjustment for a gain on disposal of equity investments		-	-	-	-	-	-	(77,647)	(77,647
at fair value through other comprehensive income	19(i)	_	-	-	-	-	(23,830)	23,830	_
At 31 December 2021		388,233	11,977,078*	532,683*	(5,203)*	_*	_*	5,547,632*	18,440,423

These reserve accounts comprise the consolidated reserves of HK\$18,052,190,000 (2020: HK\$20,026,040,000) in the consolidated statement of financial position.

The exchange fluctuation reserve comprises all foreign exchange differences arising from the translation of the financial statements of foreign operations as well as the effective portion of any foreign exchange differences arising from hedges of the net investment in these foreign operations.

# **Consolidated Statement of Cash Flows**

Year ended 31 December 2021

	Notes	2021 HK\$'000	2020 HK\$'000
CASH FLOWS FROM OPERATING ACTIVITIES			
Profit/(loss) before tax		(93,053)	622,201
Adjustments for:			
Depreciation of owned assets	8	39,845	36,437
Depreciation of right-of-use assets	8	20,961	21,307
Impairment losses/(reversal of impairment losses) on financial assets, net	8	35,629	(957)
Finance costs	7	415,523	374,096
Share of profits and losses of joint ventures	,	(202,269)	(71,547)
Share of profits and losses of associates		2,720	(15,995)
Interest income from debt investments	5	(68,961)	(74,239)
Interest income from loans receivable	5	(18,152)	(32,164)
Interest income from amounts due from associates	5	(124,990)	(97,350)
Dividend income from listed equity investments	5	(1,908)	(1,422)
Dividend income from unlisted fund investments	5	(46,986)	(47.574)
Bank interest income Fair value losses/(gains) on derivative financial instruments	5	(9,215)	(47,574)
- transactions not qualifying as hedges	5, 6	(66,671)	76,738
Fair value losses/(gains) on investment properties, net	15	(27,238)	39,437
Loss/(gain) on redemption/disposal of debt investments	10	(27,1200)	00,107
at fair value through other comprehensive income	5, 6	123,983	(3,875)
Losses on disposal of financial assets at fair value through			
profit or loss, net	6	105,223	_
Fair value losses/(gains) on financial assets at fair value			
through profit or loss, net	5, 6	179,786	(445,697)
Gain on disposal of items of property and equipment	5	(60.005)	(48)
Gain on disposal of a subsidiary	5 5	(60,925)	_
Gain on disposal of a joint venture  Lease incentives	5 15	(6,184) 67,245	43,384
Lease internityes	15	07,243	40,004
		264,363	422,732
Increase in trade receivables		(8,315)	(3,586)
Decrease in loans and interest receivables		261,934	595.115
Decrease in prepayments, deposits and other receivables		76,000	103,387
Increase in financial assets at fair value through profit or loss		· -	(497)
Decrease/(increase) in restricted bank balances		107,414	(118,458)
Increase/(decrease) in other payables and accruals		(68,151)	62,921
Cash generated from operations		633,245	1,061,614
Interest received		90,369	72,396
Dividends received		48,894	1.422
Tax paid, net		(93,783)	(50,026)
Interest paid		(337,754)	(346,556)
Net cash flows from operating activities		340,971	738,850
THE COURT HOWS HOTH OPERALING ACTIVITIES		3-10,371	750,050

# **Consolidated Statement of Cash Flows**

Year ended 31 December 2021

	Notes	2021 HK\$'000	2020 HK\$'000
Net cash flows from operating activities		340,971	738,850
CASH FLOWS FROM INVESTING ACTIVITIES Proceeds from disposal of a subsidiary Investments in joint ventures Return of capital from joint ventures Dividend received from a joint venture Repayment of an amount due from a joint venture Repayment of amounts due from associates	33	72,000 (2,490,092) 4,544 - 237,359 1,018,633	316,570 (1,842,820) 342,249 53,197 –
Investments in associates Return of capital from associates Advance to associates Decrease/(increase) in pledged deposits Additions to an investment property Purchases of items of property and equipment	15 14	(963,809) 68,047 (1,417,736) (548,240) (450)	(50,000) 109,737 (586,458) 939,979 (3,602) (1,147)
Purchases of debt investments at fair value through other comprehensive income Purchases of financial assets at fair value through profit or loss Interest received from bank deposits Proceeds from disposal of items of property and equipment Proceeds from disposal of equity investments designated at fair value through other comprehensive income		(21,029) 9,215 - 205,042	(1,066,594) (873,985) 47,574 2,290
Proceeds from redemption/disposal of debt investments at fair value through other comprehensive income		1,189,642	195,688
Proceeds from disposal of financial assets at fair value through profit or loss Proceeds from settlement of derivative financial instruments		608,280 4,803	9,301
Net cash flows used in investing activities		(2,023,791)	(2,408,021
CASH FLOWS FROM FINANCING ACTIVITIES  Net proceeds from issue of notes payable Redemption of notes payable Principal portion of lease payments Dividends paid New bank and other borrowings Repayment of bank and other borrowings	28 28	2,307,371 (1,937,500) (16,173) (77,647) 1,824,439 (1,593,795)	(18,905 (77,647 4,058,086 (2,833,080
Net cash flows from financing activities		506,695	1,128,454
NET DECREASE IN CASH AND CASH EQUIVALENTS		(1,176,125)	(540,717
Cash and cash equivalents at beginning of year		5,528,650	6,039,851
Effect of foreign exchange rate changes, net		5,222	29,516
CASH AND CASH EQUIVALENTS AT END OF YEAR		4,357,747	5,528,650
ANALYSIS OF BALANCES OF CASH AND CASH EQUIVALENTS Cash and bank balances Non-pledged time deposits with original maturity of less than		4,357,747	5,477,315
three months when acquired		-	51,335
Cash and cash equivalents as stated in the consolidated statement of cash flows		4,357,747	5,528,650

# 1. CORPORATE AND GROUP INFORMATION

C C Land Holdings Limited (the "Company") is incorporated in Bermuda as an exempted company with limited liability under the Companies Act 1981 of Bermuda (as amended). The address of the principal place of business of the Company is 25th Floor, China Resources Building, 26 Harbour Road, Wanchai, Hong Kong.

During the year, the Company and its subsidiaries (collectively referred to as the "Group") were involved in the following principal activities:

- (i) property development and investment; and
- (ii) treasury investment.

In the opinion of the directors of the Company, the immediate holding company of the Company is Fame Seeker Holdings Limited, which is incorporated in the British Virgin Islands ("BVI"), and the ultimate holding company of the Company is Windsor Dynasty Limited, which is incorporated in the BVI.

# Information about subsidiaries

Particulars of the Company's principal subsidiaries as at 31 December 2021 are as follows:

Name	Place of incorporation/ registration and business	Issued ordinary/ registered share capital	Percentage of equity attributable to the Company	Principal activities
C C Land Finance Limited	Hong Kong	Ordinary HK\$2	100	Treasury investment
C C Land Management Limited	Hong Kong	Ordinary HK\$1	100	Corporate management
C C Land Portfolio Inc.#	BVI	Ordinary US\$1	100	Treasury investment
Classical Noble Limited#	BVI	Ordinary US\$1	100	Investment holding
Fortune Point Holdings Limited*****	BVI/United Kingdom	Ordinary US\$1	100	Property investment
Fortune Sail International Limited####	BVI/United Kingdom	Ordinary US\$1	100	Property investment
Green Charm Investments Limited#####	BVI	Ordinary US\$1	100	Investment holding
Join Wise Enterprises Limited	Hong Kong	Ordinary HK\$1	100	Treasury management
Marvel Leader Investments Limited ("Marvel Leader") <sup>#</sup>	BVI	Ordinary US\$50,000	100	Investment holding
Massive Vast Group Limited#	BVI	Ordinary US\$1	100	Investment holding
Mega Star International Investment Limited	Hong Kong	Ordinary HK\$1	100	Investment holding
Mighty Gain Enterprises Limited ("Mighty Gain")#	BVI	Ordinary US\$1	100	Investment holding

# 1. CORPORATE AND GROUP INFORMATION (continued)

# **Information about subsidiaries** (continued)

Particulars of the Company's principal subsidiaries as at 31 December 2021 are as follows: (continued)

Name	Place of incorporation/ registration and business	Issued ordinary/ registered share capital	Percentage of equity attributable to the Company	Principal activities
Perfect Point Ventures Limited <sup>‡</sup>	BVI	Ordinary US\$1	100	Treasury management
Profit Vast Investment Limited	Hong Kong	Ordinary HK\$1	100	Treasury investment
Season Fit Limited#	BVI	Ordinary US\$1	100	Investment holding
Smart Harmony Developments Limited#	BVI	Ordinary US\$1	100	Investment holding
Universal Mission Limited#	BVI	Ordinary US\$1	100	Investment holding
Wealth Castle Holdings Limited#	BVI	Ordinary US\$1	100	Investment holding
Win Mount Development Limited	Hong Kong	Ordinary HK\$1	100	Investment holding
Worthwell Investments Limited	BVI/ Hong Kong	Ordinary US\$50,000	100	Treasury investment
Chengdu Hui Fan Yue Sheng Enterprise Management Consulting Co., Ltd*/### (成都滙帆悅昇企業管理有限公司)	The People's Republic of China ("PRC")/ Mainland China	RMB10,000,000	100	Investment holding
Sichuan Zhong Yu Real Estate Company Limited*/## (四川中渝置地有限公司)	PRC/Mainland China	Registered US\$15,000,000	100	Property development and investment
Tibet Huixing Yuejing Corporate Management Services Limited*### (西藏滙星悅景企業管理服務有限公司)	PRC/Mainland China	Registered RMB20,000,000	100	Investment holding and management

<sup>\*</sup> These companies have no specific principal place of operations.

Except for Marvel Leader and Mighty Gain, the equity interests of all principal subsidiaries are indirectly held by the Company.

The above table lists the subsidiaries of the Company which, in the opinion of the directors of the Company, principally affected the results for the year or formed a substantial portion of the net assets of the Group. To give details of other subsidiaries would, in the opinion of the directors of the Company, result in particulars of excessive length.

This company is registered as a wholly-foreign-owned enterprise under PRC law.

These companies are registered as limited liability companies under PRC law.

At 31 December 2021, the equity interests of these companies were pledged to certain banks to secure bank borrowings of HK\$8,079,587,000 (2020: HK\$8,177,899,000) granted to the Group (note 27).

<sup>\*</sup> The English names of these companies are not official. They are direct translations from the Chinese names and are for identification purposes only.

# **Notes to Financial Statements**

31 December 2021

#### 2.1 BASIS OF PRESENTATION

In preparing the consolidated financial statements, the directors of the Company have given due consideration to the future liquidity of the Group in light of the fact that the Group's current liabilities exceeded its current assets by HK\$2,683,286,000 as at 31 December 2021. The net current liability position was caused by reclassification of certain non-current liabilities to current due to the maturity dates of the respective bank loans.

On 1 March 2022, the Group has refinanced a 5-year syndicated loan amounting to HK\$6,373,651,000 with an investment property pledged. In addition, the Group has unutilised banking facilities of HK\$1,020,000,000 as at 31 December 2021.

In the opinion of the directors of the Company, the liquidity of the Group is well managed with the refinancing of bank loans and sources of finance available. After taking into account the cash flow projection prepared by the management, the directors of the Company consider that the Group will have adequate funds available to enable it to operate as a going concern. Accordingly, the consolidated financial statements for the year ended 31 December 2021 have been prepared on a going concern basis.

Should the Group be unable to continue as a going concern, adjustments would have to be made to restate the values of assets to their recoverable amounts and to provide for further liabilities which might arise. The consolidated financial statements do not include any adjustments that would result from the failure of the Group to continue in business as a going concern.

# 2.2 BASIS OF PREPARATION

These financial statements have been prepared in accordance with Hong Kong Financial Reporting Standards ("HKFRSs") (which include all Hong Kong Financial Reporting Standards, Hong Kong Accounting Standards ("HKASs") and Interpretations) issued by the Hong Kong Institute of Certified Public Accountants ("HKICPA"), accounting principles generally accepted in Hong Kong and the disclosure requirements of the Hong Kong Companies Ordinance. They have been prepared under the historical cost convention, except for financial assets at fair value through profit or loss, financial assets at fair value through other comprehensive income, investment properties and derivative financial instruments which have been measured at fair value. These financial statements are presented in Hong Kong dollars ("HK\$") and all values are rounded to the nearest thousand except when otherwise indicated.

# Basis of consolidation

The consolidated financial statements include the financial statements of the Company and its subsidiaries for the year ended 31 December 2021. A subsidiary is an entity (including a structured entity), directly or indirectly, controlled by the Company. Control is achieved when the Group is exposed, or has rights, to variable returns from its involvement with the investee and has the ability to affect those returns through its power over the investee (i.e., existing rights that give the Group the current ability to direct the relevant activities of the investee).

When the Company has, directly or indirectly, less than a majority of the voting or similar rights of an investee, the Group considers all relevant facts and circumstances in assessing whether it has power over an investee, including:

- (a) the contractual arrangement with the other vote holders of the investee;
- (b) rights arising from other contractual arrangements; and
- (c) the Group's voting rights and potential voting rights.

The financial statements of the subsidiaries are prepared for the same reporting period as the Company, using consistent accounting policies. The results of subsidiaries are consolidated from the date on which the Group obtains control, and continue to be consolidated until the date that such control ceases.

Profit or loss and each component of other comprehensive income are attributed to the owners of the parent of the Group and to the non-controlling interests, even if this results in the non-controlling interests having a deficit balance. All intra-group assets and liabilities, equity, income, expenses and cash flows relating to transactions between members of the Group are eliminated in full on consolidation.

The Group reassesses whether or not it controls an investee if facts and circumstances indicate that there are changes to one or more of the three elements of control described above. A change in the ownership interest of a subsidiary, without a loss of control, is accounted for as an equity transaction.

# **Notes to Financial Statements**

31 December 2021

#### 2.2 BASIS OF PREPARATION (continued)

# **Basis of consolidation** (continued)

If the Group loses control over a subsidiary, it derecognises (i) the assets (including goodwill) and liabilities of the subsidiary, (ii) the carrying amount of any non-controlling interest and (iii) the cumulative translation differences recorded in equity; and recognises (i) the fair value of the consideration received, (ii) the fair value of any investment retained and (iii) any resulting surplus or deficit in profit or loss. The Group's share of components previously recognised in other comprehensive income is reclassified to profit or loss or retained profits, as appropriate, on the same basis as would be required if the Group had directly disposed of the related assets or liabilities.

# 2.3 CHANGES IN ACCOUNTING POLICIES AND DISCLOSURES

The Group has adopted the following revised HKFRSs for the first time for the current year's financial statements.

Amendments to HKFRS 9, HKAS 39, HKFRS 7, HKFRS 4 and HKFRS 16 Amendment to HKFRS 16 Interest Rate Benchmark Reform - Phase 2

COVID-19-Related Rent Concessions beyond 30 June 2021 (early adopted)

The nature and the impact of the revised HKFRSs are described below:

(a) Amendments to HKFRS 9, HKAS 39, HKFRS 7, HKFRS 4 and HKFRS 16 address issues not dealt with in the previous amendments which affect financial reporting when an existing interest rate benchmark is replaced with an alternative risk-free rate ("RFR"). The amendments provide a practical expedient to allow the effective interest rate to be updated without adjusting the carrying amount of financial assets and liabilities when accounting for changes in the basis for determining the contractual cash flows of financial assets and liabilities, if the change is a direct consequence of the interest rate benchmark reform and the new basis for determining the contractual cash flows is economically equivalent to the previous basis immediately preceding the change. In addition, the amendments permit changes required by the interest rate benchmark reform to be made to hedge designations and hedge documentation without the hedging relationship being discontinued. Any gains or losses that could arise on transition are dealt with through the normal requirements of HKFRS 9 to measure and recognise hedge ineffectiveness. The amendments also provide a temporary relief to entities from having to meet the separately identifiable requirement when an RFR is designated as a risk component. The relief allows an entity, upon designation of the hedge, to assume that the separately identifiable requirement is met, provided the entity reasonably expects the RFR risk component to become separately identifiable within the next 24 months. Furthermore, the amendments require an entity to disclose additional information to enable users of financial statements to understand the effect of interest rate benchmark reform on an entity's financial instruments and risk management strategy.

During the year, the interest rates of certain interest-bearing bank borrowings denominated in foreign currencies were changed from the London Interbank Offered Rate ("LIBOR") to RFRs. The Group applied the above-mentioned practical expedient upon modification of these borrowings as the "economically equivalent" criterion was met. No significant modification gain or loss has arisen as a result of applying the amendments to these changes.

The Group had certain interest-bearing bank borrowings denominated in Hong Kong dollars based on the Hong Kong Interbank Offered Rate ("HIBOR") and British Pound Sterling ("GBP") based on the LIBOR as at 31 December 2021. The Group also had interest rate swaps whereby the Group pays interest at fixed rates and receives interest at variable rates based on HIBOR and LIBOR on the notional amounts. The Group expects that HIBOR will continue to exist and the interest rate benchmark reform has not had an impact on the Group's HIBOR-based borrowings and interest rate swaps. For other LIBOR-based borrowings and interest rate swaps, since the interest rates of these instruments were not replaced by RFRs during the year, the amendments did not have any impact on the financial position and performance of the Group. If the interest rates of these borrowings and interest rate swaps are replaced by RFRs in a future period, the Group will apply the above-mentioned practical expedient upon the modification of these instruments provided that the "economically equivalent" criterion is met. Additional information about the transition and the associated risks is disclosed in note 40 to the financial statements.

# 2.3 CHANGES IN ACCOUNTING POLICIES AND DISCLOSURES (continued)

(b) Amendment to HKFRS 16 issued in April 2021 extends the availability of the practical expedient for lessees to elect not to apply lease modification accounting for rent concessions arising as a direct consequence of the COVID-19 pandemic by 12 months. Accordingly, the practical expedient applies to rent concessions for which any reduction in lease payments affects only payments originally due on or before 30 June 2022, provided the other conditions for applying the practical expedient are met. The amendment is effective retrospectively for annual periods beginning on or after 1 April 2021 with any cumulative effect of initially applying the amendment recognised as an adjustment to the opening balance of retained profits at the beginning of the current accounting period. Earlier application is permitted. The Group has early adopted the amendment on 1 January 2021. However, the Group has not received COVID-19-related rent concessions and plans to apply the practical expedient when it becomes applicable within the allowed period of application.

# 2.4 ISSUED BUT NOT YET EFFECTIVE HKFRSs

The Group has not applied the following new and revised HKFRSs, that have been issued but are not yet effective, in these financial statements.

Amendments to HKFRS 3 Amendments to HKFRS 10 and HKAS 28 (2011)

HKFRS 17 Amendments to HKFRS 17 Amendment to HKFRS 17

Amendments to HKAS 1 Amendments to HKAS 1 and HKFRS Practice Statement 2 Amendments to HKAS 8 Amendments to HKAS 12

Amendments to HKAS 16

Amendments to HKAS 37
Annual Improvements to HKFRSs 2018-2020

Reference to the Conceptual Framework<sup>1</sup>
Sale or Contribution of Assets between an Investor and its
Associate or Joint Venture<sup>3</sup>
Insurance Contracts<sup>2</sup>
Insurance Contracts<sup>2, 5</sup>
Initial Application of HKFRS 17 and HKFRS 9 – Comparative
Information<sup>2</sup>
Classification of Liabilities as Current or Non-current<sup>2, 4</sup>
Disclosure of Accounting Policies<sup>2</sup>

Definition of Accounting Estimates<sup>2</sup>
Deferred Tax related to Assets and Liabilities arising from a Single Transaction<sup>2</sup>
Property, Plant and Equipment: Proceeds before Intended Use<sup>1</sup>
Onerous Contracts – Cost of Fulfilling a Contract<sup>1</sup>
Amendments to HKFRS 1, HKFRS 9, Illustrative Examples accompanying HKFRS 16, and HKAS 41<sup>1</sup>

- Effective for annual periods beginning on or after 1 January 2022
- <sup>2</sup> Effective for annual periods beginning on or after 1 January 2023
- No mandatory effective date yet determined but available for adoption
- As a consequence of the amendments to HKAS 1, Hong Kong Interpretation 5 Presentation of Financial Statements Classification by the Borrower of a Term Loan that Contains a Repayment on Demand Clause was revised in October 2020 to align the corresponding wording with no change in conclusion
- As a consequence of the amendments to HKFRS 17 issued in October 2020, HKFRS 4 was amended to extend the temporary exemption that permits insurers to apply HKAS 39 rather than HKFRS 9 for annual periods beginning before 1 January 2023

Further information about those HKFRSs that are expected to be applicable to the Group is described below.

Amendments to HKFRS 3 are intended to replace a reference to the previous Framework for the Preparation and Presentation of Financial Statements with a reference to the Conceptual Framework for Financial Reporting issued in June 2018 without significantly changing its requirements. The amendments also add to HKFRS 3 an exception to its recognition principle for an entity to refer to the Conceptual Framework to determine what constitutes an asset or a liability. The exception specifies that, for liabilities and contingent liabilities that would be within the scope of HKAS 37 or HK(IFRIC)-Int 21 if they were incurred separately rather than assumed in a business combination, an entity applying HKFRS 3 should refer to HKAS 37 or HK(IFRIC)-Int 21 respectively instead of the Conceptual Framework. Furthermore, the amendments clarify that contingent assets do not qualify for recognition at the acquisition date. The Group expects to adopt the amendments prospectively from 1 January 2022. Since the amendments apply prospectively to business combinations for which the acquisition date is on or after the date of first application, the Group will not be affected by these amendments on the date of transition.

# **Notes to Financial Statements**

31 December 2021

# 2.4 ISSUED BUT NOT YET EFFECTIVE HKFRSs (continued)

Amendments to HKFRS 10 and HKAS 28 (2011) address an inconsistency between the requirements in HKFRS 10 and in HKAS 28 (2011) in dealing with the sale or contribution of assets between an investor and its associate or joint venture. The amendments require a full recognition of a gain or loss resulting from a downstream transaction when the sale or contribution of assets between an investor and its associate or joint venture constitutes a business. For a transaction involving assets that do not constitute a business, a gain or loss resulting from the transaction is recognised in the investor's profit or loss only to the extent of the unrelated investor's interest in that associate or joint venture. The amendments are to be applied prospectively. The previous mandatory effective date of amendments to HKFRS 10 and HKAS 28 (2011) was removed by the HKICPA in January 2016 and a new mandatory effective date will be determined after the completion of a broader review of accounting for associates and joint ventures. However, the amendments are available for adoption now.

Amendments to HKAS 1 Classification of Liabilities as Current or Non-current clarify the requirements for classifying liabilities as current or non-current. The amendments specify that if an entity's right to defer settlement of a liability is subject to the entity complying with specified conditions, the entity has a right to defer settlement of the liability at the end of the reporting period if it complies with those conditions at that date. Classification of a liability is unaffected by the likelihood that the entity will exercise its right to defer settlement of the liability. The amendments also clarify the situations that are considered a settlement of a liability. The amendments are effective for annual periods beginning on or after 1 January 2023 and shall be applied retrospectively. Earlier application is permitted. The amendments are not expected to have any significant impact on the Group's financial statements.

Amendments to HKAS 1 *Disclosure of Accounting Policies* require entities to disclose their material accounting policy information rather than their significant accounting policies. Accounting policy information is material if, when considered together with other information included in an entity's financial statements, it can reasonably be expected to influence decisions that the primary users of general purpose financial statements make on the basis of those financial statements. Amendments to HKFRS Practice Statement 2 provide non-mandatory guidance on how to apply the concept of materiality to accounting policy disclosures. Amendments to HKAS 1 are effective for annual periods beginning on or after 1 January 2023 and earlier application is permitted. Since the guidance provided in the amendments to HKFRS Practice Statement 2 is non-mandatory, an effective date for these amendments is not necessary. The Group is currently assessing the impact of the amendments on the Group's accounting policy disclosures.

Amendments to HKAS 8 clarify the distinction between changes in accounting estimates and changes in accounting policies. Accounting estimates are defined as monetary amounts in financial statements that are subject to measurement uncertainty. The amendments also clarify how entities use measurement techniques and inputs to develop accounting estimates. The amendments are effective for annual reporting periods beginning on or after 1 January 2023 and apply to changes in accounting policies and changes in accounting estimates that occur on or after the start of that period. Earlier application is permitted. The amendments are not expected to have any significant impact on the Group's financial statements.

Amendments to HKAS 12 narrow the scope of the initial recognition exception so that it no longer applies to transactions that give rise to equal taxable and deductible temporary differences, such as leases and decommissioning obligations. Therefore, entities are required to recognise a deferred tax asset and a deferred tax liability for temporary differences arising from these transactions. The amendments are effective for annual reporting periods beginning on or after 1 January 2023 and shall be applied to transactions related to leases and decommissioning obligations at the beginning of the earliest comparative period presented, with any cumulative effect recognised as an adjustment to the opening balance of retained profits or other component of equity as appropriate at that date. In addition, the amendments shall be applied prospectively to transactions other than leases and decommissioning obligations. Earlier application is permitted. The amendments are not expected to have any significant impact on the Group's financial statements.

Amendments to HKAS 16 prohibit an entity from deducting from the cost of an item of property, plant and equipment any proceeds from selling items produced while bringing that asset to the location and condition necessary for it to be capable of operating in the manner intended by management. Instead, an entity recognises the proceeds from selling any such items, and the cost of those items, in profit or loss. The amendments are effective for annual periods beginning on or after 1 January 2022 and shall be applied retrospectively only to items of property, plant and equipment made available for use on or after the beginning of the earliest period presented in the financial statements in which the entity first applies the amendments. Earlier application is permitted. The amendments are not expected to have any significant impact on the Group's financial statements.

# 2.4 ISSUED BUT NOT YET EFFECTIVE HKFRSs (continued)

Amendments to HKAS 37 clarify that for the purpose of assessing whether a contract is onerous under HKAS 37, the cost of fulfilling the contract comprises the costs that relate directly to the contract. Costs that relate directly to a contract include both the incremental costs of fulfilling that contract (e.g., direct labour and materials) and an allocation of other costs that relate directly to fulfilling that contract (e.g., an allocation of the depreciation charge for an item of property, plant and equipment used in fulfilling the contract as well as contract management and supervision costs). General and administrative costs do not relate directly to a contract and are excluded unless they are explicitly chargeable to the counterparty under the contract. The amendments are effective for annual periods beginning on or after 1 January 2022 and shall be applied to contracts for which an entity has not yet fulfilled all its obligations at the beginning of the annual reporting period in which it first applies the amendments. Earlier application is permitted. Any cumulative effect of initially applying the amendments shall be recognised as an adjustment to the opening equity at the date of initial application without restating the comparative information. The amendments are not expected to have any significant impact on the Group's financial statements.

Annual Improvements to HKFRS 2018-2020 sets out amendments to HKFRS 1, HKFRS 9, Illustrative Examples accompanying HKFRS 16, and HKAS 41. Details of the amendments that are expected to be applicable to the Group are as follows:

- HKFRS 9 Financial Instruments: clarifies the fees that an entity includes when assessing whether the terms of a new or modified financial liability are substantially different from the terms of the original financial liability. These fees include only those paid or received between the borrower and the lender, including fees paid or received by either the borrower or lender on the other's behalf. An entity applies the amendment to financial liabilities that are modified or exchanged on or after the beginning of the annual reporting period in which the entity first applies the amendment. The amendment is effective for annual periods beginning on or after 1 January 2022. Earlier application is permitted. The amendment is not expected to have a significant impact on the Group's financial statements.
- HKFRS 16 Leases: removes the illustration of payments from the lessor relating to leasehold improvements
  in Illustrative Example 13 accompanying HKFRS 16. This removes potential confusion regarding the
  treatment of lease incentives when applying HKFRS 16.

#### 2.5 SUMMARY OF SIGNIFICANT ACCOUNTING POLICIES

# Investments in associates and joint ventures

An associate is an entity in which the Group has a long term interest of generally not less than 20% of the equity voting rights and over which it is in a position to exercise significant influence. Significant influence is the power to participate in the financial and operating policy decisions of the investee, but is not control or joint control over those policies.

A joint venture is a type of joint arrangement whereby the parties that have joint control of the arrangement have rights to the net assets of the joint venture. Joint control is the contractually agreed sharing of control of an arrangement, which exists only when decisions about the relevant activities require the unanimous consent of the parties sharing control.

The Group's investments in associates and joint ventures are stated in the consolidated statement of financial position at the Group's share of net assets under the equity method of accounting, less any impairment losses. Adjustments are made to bring into line any dissimilar accounting policies that may exist.

The Group's share of the post-acquisition results and other comprehensive income of associates and joint ventures is included in the consolidated statement of profit or loss and consolidated other comprehensive income, respectively. In addition, when there has been a change recognised directly in the equity of the associate or joint venture, the Group recognises its share of any changes, when applicable, in the consolidated statement of changes in equity. Unrealised gains and losses resulting from transactions between the Group and its associates or joint ventures are eliminated to the extent of the Group's investments in the associates or joint ventures, except where unrealised losses provide evidence of an impairment of the assets transferred. Goodwill arising from the acquisition of associates or joint ventures is included as part of the Group's investments in associates or joint ventures.

If an investment in an associate becomes an investment in a joint venture or vice versa, the retained interest is not remeasured. Instead, the investment continues to be accounted for under the equity method. In all other cases, upon loss of significant influence over the associate or joint control over the joint venture, the Group measures and recognises any retained investment at its fair value. Any difference between the carrying amount of the associate or joint venture upon loss of significant influence or joint control and the fair value of the retained investment and proceeds from disposal is recognised in profit or loss.

# 2.5 SUMMARY OF SIGNIFICANT ACCOUNTING POLICIES (continued)

# Business combinations and goodwill

Business combinations are accounted for using the acquisition method. The consideration transferred is measured at the acquisition date fair value which is the sum of the acquisition date fair values of assets transferred by the Group, liabilities assumed by the Group to the former owners of the acquiree and the equity interests issued by the Group in exchange for control of the acquiree. For each business combination, the Group elects whether to measure the non-controlling interests in the acquiree that are present ownership interests and entitle their holders to a proportionate share of net assets in the event of liquidation at fair value or at the proportionate share of the acquiree's identifiable net assets. All other components of non-controlling interests are measured at fair value. Acquisition-related costs are expensed as incurred.

The Group determines that it has acquired a business when the acquired set of activities and assets includes an input and a substantive process that together significantly contribute to the ability to create outputs.

When the Group acquires a business, it assesses the financial assets and liabilities assumed for appropriate classification and designation in accordance with the contractual terms, economic circumstances and pertinent conditions as at the acquisition date. This includes the separation of embedded derivatives in host contracts of the acquiree.

If the business combination is achieved in stages, the previously held equity interest is remeasured at its acquisition date fair value and any resulting gain or loss is recognised in profit or loss.

Any contingent consideration to be transferred by the acquirer is recognised at fair value at the acquisition date. Contingent consideration classified as an asset or liability is measured at fair value with changes in fair value recognised in profit or loss. Contingent consideration that is classified as equity is not remeasured and subsequent settlement is accounted for within equity.

Goodwill is initially measured at cost, being the excess of the aggregate of the consideration transferred, the amount recognised for non-controlling interests and any fair value of the Group's previously held equity interests in the acquiree over the identifiable assets acquired and liabilities assumed. If the sum of this consideration and other items is lower than the fair value of the net assets acquired, the difference is, after reassessment, recognised in profit or loss as a gain on bargain purchase.

After initial recognition, goodwill is measured at cost less any accumulated impairment losses. Goodwill is tested for impairment annually or more frequently if events or changes in circumstances indicate that the carrying value may be impaired. The Group performs its annual impairment test of goodwill as at 31 December. For the purpose of impairment testing, goodwill acquired in a business combination is, from the acquisition date, allocated to each of the Group's cash-generating units, or groups of cash-generating units, that are expected to benefit from the synergies of the combination, irrespective of whether other assets or liabilities of the Group are assigned to those units or groups of units.

Impairment is determined by assessing the recoverable amount of the cash-generating unit (group of cash-generating units) to which the goodwill relates. Where the recoverable amount of the cash-generating unit (group of cash-generating units) is less than the carrying amount, an impairment loss is recognised. An impairment loss recognised for goodwill is not reversed in a subsequent period.

Where goodwill has been allocated to a cash-generating unit (or group of cash-generating units) and part of the operation within that unit is disposed of, the goodwill associated with the operation disposed of is included in the carrying amount of the operation when determining the gain or loss on the disposal. Goodwill disposed of in these circumstances is measured based on the relative value of the operation disposed of and the portion of the cash-generating unit retained.

# Fair value measurement

The Group measures its investment properties, financial assets at fair value through profit or loss, financial assets at fair value through other comprehensive income and derivative financial instruments at fair value at the end of each reporting period. Fair value is the price that would be received to sell an asset or paid to transfer a liability in an orderly transaction between market participants at the measurement date. The fair value measurement is based on the presumption that the transaction to sell the asset or transfer the liability takes place either in the principal market for the asset or liability, or in the absence of a principal market, in the most advantageous market for the asset or liability. The principal or the most advantageous market must be accessible by the Group. The fair value of an asset or a liability is measured using the assumptions that market participants would use when pricing the asset or liability, assuming that market participants act in their economic best interest.

# 2.5 SUMMARY OF SIGNIFICANT ACCOUNTING POLICIES (continued)

#### Fair value measurement (continued)

A fair value measurement of a non-financial asset takes into account a market participant's ability to generate economic benefits by using the asset in its highest and best use or by selling it to another market participant that would use the asset in its highest and best use.

The Group uses valuation techniques that are appropriate in the circumstances and for which sufficient data are available to measure fair value, maximising the use of relevant observable inputs and minimising the use of unobservable inputs.

All assets and liabilities for which fair value is measured or disclosed in the financial statements are categorised within the fair value hierarchy, described as follows, based on the lowest level input that is significant to the fair value measurement as a whole:

Level 1 – based on quoted prices (unadjusted) in active markets for identical assets or liabilities

Level 2 – based on valuation techniques for which the lowest level input that is significant to the fair value measurement is observable, either directly or indirectly

Level 3 – based on valuation techniques for which the lowest level input that is significant to the fair value measurement is unobservable

For assets and liabilities that are recognised in the financial statements on a recurring basis, the Group determines whether transfers have occurred between levels in the hierarchy by reassessing categorisation (based on the lowest level input that is significant to the fair value measurement as a whole) at the end of each reporting period.

# Impairment of non-financial assets

Where an indication of impairment exists, or when annual impairment testing for an asset is required (other than deferred tax assets, financial assets and investment properties), the asset's recoverable amount is estimated. An asset's recoverable amount is the higher of the asset's or cash-generating unit's value in use and its fair value less costs of disposal, and is determined for an individual asset, unless the asset does not generate cash inflows that are largely independent of those from other assets or groups of assets, in which case the recoverable amount is determined for the cash-generating unit to which the asset belongs. In testing a cash-generating unit for impairment, a portion of the carrying amount of a corporate asset is allocated to an individual cash-generating unit if it can be allocated on a reasonable and consistent basis or, otherwise, to the smallest group of cash-generating units.

An impairment loss is recognised only if the carrying amount of an asset exceeds its recoverable amount. In assessing value in use, the estimated future cash flows are discounted to their present value using a pre-tax discount rate that reflects current market assessments of the time value of money and the risks specific to the asset. An impairment loss is charged to the statement of profit or loss in the period in which it arises in those expense categories consistent with the function of the impaired asset.

An assessment is made at the end of each reporting period as to whether there is an indication that previously recognised impairment losses may no longer exist or may have decreased. If such an indication exists, the recoverable amount is estimated. A previously recognised impairment loss of an asset other than goodwill is reversed only if there has been a change in the estimates used to determine the recoverable amount of that asset, but not to an amount higher than the carrying amount that would have been determined (net of any depreciation/ amortisation) had no impairment loss been recognised for the asset in prior years. A reversal of such an impairment loss is credited to the statement of profit or loss in the period in which it arises.

# Related parties

A party is considered to be related to the Group if:

- (a) the party is a person or a close member of that person's family and that person
  - (i) has control or joint control over the Group;
  - (ii) has significant influence over the Group; or
  - (iii) is a member of the key management personnel of the Group or of a parent of the Group;

or

# Related parties (continued)

- (b) the party is an entity where any of the following conditions applies:
  - (i) the entity and the Group are members of the same group;
  - (ii) one entity is an associate or joint venture of the other entity (or of a parent, subsidiary or fellow subsidiary of the other entity);
  - (iii) the entity and the Group are joint ventures of the same third party;
  - (iv) one entity is a joint venture of a third entity and the other entity is an associate of the third entity;
  - (v) the entity is a post-employment benefit plan for the benefit of employees of either the Group or an entity related to the Group;
  - (vi) the entity is controlled or jointly controlled by a person identified in (a);
  - (vii) a person identified in (a)(i) has significant influence over the entity or is a member of the key management personnel of the entity (or of a parent of the entity); and
  - (viii) the entity, or any member of a group of which it is a part, provides key management personnel services to the Group or to the parent of the Group.

# Property and equipment and depreciation

Property and equipment are stated at cost less accumulated depreciation and any impairment losses. The cost of an item of property and equipment comprises its purchase price and any directly attributable costs of bringing the asset to its working condition and location for its intended use.

Expenditure incurred after items of property and equipment have been put into operation, such as repairs and maintenance, is normally charged to the statement of profit or loss in the period in which it is incurred. In situations where the recognition criteria are satisfied, the expenditure for a major inspection is capitalised in the carrying amount of the asset as a replacement. Where significant parts of property and equipment are required to be replaced at intervals, the Group recognises such parts as individual assets with specific useful lives and depreciates them accordingly.

Depreciation is calculated on the straight-line basis to write off the cost of each item of property and equipment to its residual value over its estimated useful life. The principal annual rates used for this purpose are as follows:

#### Owned assets

Buildings 2% or over the unexpired terms of the leases if less than 50 years
Leasehold improvements 20% or over the unexpired terms of the leases if less than 5 years
Furniture, fixtures and equipment 10% to 20%
Motor vehicles 20% to 25%
Vessel and yacht 20%

#### Right-of-use assets

Leasehold land 2% or over the unexpired terms of the leases if less than 50 years Office properties Over the lease terms

# 2.5 SUMMARY OF SIGNIFICANT ACCOUNTING POLICIES (continued)

# Property and equipment and depreciation (continued)

Where parts of an item of property and equipment have different useful lives, the cost of that item is allocated on a reasonable basis among the parts and each part is depreciated separately. Residual values, useful lives and the depreciation method are reviewed, and adjusted if appropriate, at least at each financial year end.

An item of property and equipment including any significant part initially recognised is derecognised upon disposal or when no future economic benefits are expected from its use or disposal. Any gain or loss on disposal or retirement recognised in the statement of profit or loss in the year the asset is derecognised is the difference between the net sales proceeds and the carrying amount of the relevant asset.

# **Investment properties**

Investment properties are interests in land and buildings (including the leasehold property held as a right-of-use asset which would otherwise meet the definition of an investment property) held to earn rental income and/or for capital appreciation, rather than for use in the production or supply of goods or services or for administrative purposes; or for sale in the ordinary course of business. Such properties are measured initially at cost, including transaction costs. Subsequent to initial recognition, investment properties are stated at fair value, which reflects market conditions at the end of the reporting period.

Gains or losses arising from changes in the fair values of investment properties are included in the statement of profit or loss in the year in which they arise.

Any gains or losses on the retirement or disposal of an investment property are recognised in the statement of profit or loss in the year of the retirement or disposal.

# Golf club membership

Golf club membership acquired is measured on initial recognition at cost and its useful life is assessed to be indefinite.

Golf club membership is tested for impairment annually and not amortised. It is considered as having an indefinite useful life as there is no time limit for which the Group can use the membership, and therefore it will not be amortised until its useful life is determined to be finite upon reassessment annually. Accordingly, its useful life is reviewed annually to determine whether the indefinite life assessment continues to be supportable. If not, the change in the useful life assessment from indefinite to finite is accounted for on a prospective basis.

#### Leases

The Group assesses at contract inception whether a contract is, or contains, a lease. A contract is, or contains, a lease if the contract conveys the right to control the use of an identified asset for a period of time in exchange for consideration.

#### Group as a lessee

The Group applies a single recognition and measurement approach for all leases, except for short-term leases and leases of low-value assets. The Group recognises lease liabilities to make lease payments and right-of-use assets representing the right to use the underlying assets.

# (a) Right-of-use assets

Right-of-use assets are recognised at the commencement date of the lease (that is the date the underlying asset is available for use). Right-of-use assets are measured at cost, less any accumulated depreciation and any impairment losses, and adjusted for any remeasurement of lease liabilities. The cost of right-of-use assets includes the amount of lease liabilities recognised, initial direct costs incurred, and lease payments made at or before the commencement date less any lease incentives received. Right-of-use assets are depreciated on a straight-line basis as detailed in the *Property and equipment and depreciation* policy above.

If ownership of the leased asset transfers to the Group by the end of the lease term or the cost reflects the exercise of a purchase option, depreciation is calculated using the estimated useful life of the asset.

#### Leases (continued)

#### Group as a lessee (continued)

#### (b) Lease liabilities

Lease liabilities are recognised at the commencement date of the lease at the present value of lease payments to be made over the lease term. The lease payments include fixed payments (including insubstance fixed payments) less any lease incentives receivable, variable lease payments that depend on an index or a rate, and amounts expected to be paid under residual value guarantees. The lease payments also include the exercise price of a purchase option reasonably certain to be exercised by the Group and payments of penalties for termination of a lease, if the lease term reflects the Group exercising the option to terminate the lease. The variable lease payments that do not depend on an index or a rate are recognised as an expense in the period in which the event or condition that triggers the payment occurs.

In calculating the present value of lease payments, the Group uses its incremental borrowing rate at the lease commencement date because the interest rate implicit in the lease is not readily determinable. After the commencement date, the amount of lease liabilities is increased to reflect the accretion of interest and reduced for the lease payments made. In addition, the carrying amount of lease liabilities is remeasured if there is a modification, a change in the lease term, a change in lease payments (e.g., a change to future lease payments resulting from a change in an index or rate) or a change in assessment of an option to purchase the underlying asset.

The Group's lease liabilities are included in other payables and accruals.

#### (c) Short-term leases and leases of low-value assets

The Group applies the short-term lease recognition exemption to its short-term leases of office properties and staff quarters (that is those leases that have a lease term of 12 months or less from the commencement date and do not contain a purchase option). When the Group enters into a lease in respect of a low-value asset, the Group decides whether to capitalise the lease on a lease-by-lease basis.

Lease payments on short-term leases and leases of low-value assets are recognised as an expense on a straight-line basis over the lease term.

#### Group as a lessor

When the Group acts as a lessor, it classifies at lease inception (or when there is a lease modification) each of its leases as either an operating lease or a finance lease.

Leases in which the Group does not transfer substantially all the risks and rewards incidental to ownership of an asset are classified as operating leases. When a contract contains lease and non-lease components, the Group allocates the consideration in the contract to each component on a relative stand-alone selling price basis. Rental income is accounted for on a straight-line basis over the lease terms and is included in revenue in the statement of profit or loss due to its operating nature. Initial direct costs incurred in negotiating and arranging an operating lease are added to the carrying amount of the leased asset and recognised over the lease term on the same basis as rental income. Contingent rents are recognised as revenue in the period in which they are earned.

Leases that transfer substantially all the risks and rewards incidental to ownership of an underlying assets to the lessee, other than legal title, are accounted for as finance leases.

# 2.5 SUMMARY OF SIGNIFICANT ACCOUNTING POLICIES (continued)

# Investments and other financial assets

#### Initial recognition and measurement

Financial assets are classified, at initial recognition, as subsequently measured at amortised cost, fair value through other comprehensive income, and fair value through profit or loss.

The classification of financial assets at initial recognition depends on the financial asset's contractual cash flow characteristics and the Group's business model for managing them. With the exception of trade receivables that do not contain a significant financing component or for which the Group has applied the practical expedient of not adjusting the effect of a significant financing component, the Group initially measures a financial asset at its fair value plus in the case of a financial asset not at fair value through profit or loss, transaction costs. Trade receivables that do not contain a significant financing component or for which the Group has applied the practical expedient are measured at the transaction price determined under HKFRS 15 in accordance with the policies set out for "Revenue recognition" below.

In order for a financial asset to be classified and measured at amortised cost or fair value through other comprehensive income, it needs to give rise to cash flows that are solely payments of principal and interest ("SPPI") on the principal amount outstanding. Financial assets with cash flows that are not SPPI are classified and measured at fair value through profit or loss, irrespective of the business model.

The Group's business model for managing financial assets refers to how it manages its financial assets in order to generate cash flows. The business model determines whether cash flows will result from collecting contractual cash flows, selling the financial assets, or both. Financial assets classified and measured at amortised cost are held within a business model with the objective to hold financial assets in order to collect contractual cash flows, while financial assets classified and measured at fair value through other comprehensive income are held within a business model with the objective of both holding to collect contractual cash flows and selling. Financial assets which are not held within the aforementioned business models are classified and measured at fair value through profit or loss.

All regular way purchases and sales of financial assets are recognised on the trade date, that is, the date that the Group commits to purchase or sell the asset. Regular way purchases or sales are purchases or sales of financial assets that require delivery of assets within the period generally established by regulation or convention in the marketplace.

#### Subsequent measurement

The subsequent measurement of financial assets depends on their classification as follows:

# Financial assets at amortised cost (debt instruments)

Financial assets at amortised cost are subsequently measured using the effective interest method and are subject to impairment. Gains and losses are recognised in the statement of profit or loss when the asset is derecognised, modified or impaired.

# Financial assets at fair value through other comprehensive income (debt instruments)

For debt investments at fair value through other comprehensive income, interest income, foreign exchange revaluation and impairment losses or reversals are recognised in the statement of profit or loss and computed in the same manner as for financial assets measured at amortised cost. The remaining fair value changes are recognised in other comprehensive income. Upon derecognition, the cumulative fair value change recognised in other comprehensive income is recycled to the statement of profit or loss.

#### Financial assets designated at fair value through other comprehensive income (equity investments)

Upon initial recognition, the Group can elect to classify irrevocably its equity investments as equity investments designated at fair value through other comprehensive income when they meet the definition of equity under HKAS 32 *Financial Instruments: Presentation* and are not held for trading. The classification is determined on an instrument-by-instrument basis.

#### Investments and other financial assets (continued)

Financial assets designated at fair value through other comprehensive income (equity investments) (continued)

Gains and losses on these financial assets are never recycled to the statement of profit or loss. Dividends are recognised as revenue in the statement of profit or loss when the right of payment has been established, it is probable that the economic benefits associated with the dividend will flow to the Group and the amount of the dividend can be measured reliably, except when the Group benefits from such proceeds as a recovery of part of the cost of the financial asset, in which case such gains are recorded in other comprehensive income. Equity investments designated at fair value through other comprehensive income are not subject to impairment assessment.

#### Financial assets at fair value through profit or loss

Financial assets at fair value through profit or loss are carried in the statement of financial position at fair value with net changes in fair value recognised in the statement of profit or loss.

This category includes derivative instruments and equity investments which the Group had not irrevocably elected to classify at fair value through other comprehensive income. Dividends on equity investments classified as financial assets at fair value through profit or loss are also recognised as revenue in the statement of profit or loss when the right of payment has been established, it is probable that the economic benefits associated with the dividend will flow to the Group and the amount of the dividend can be measured reliably.

A derivative embedded in a hybrid contract, with a financial liability or non-financial host, is separated from the host and accounted for as a separate derivative if the economic characteristics and risks are not closely related to the host; a separate instrument with the same terms as the embedded derivative would meet the definition of a derivative; and the hybrid contract is not measured at fair value through profit or loss. Embedded derivatives are measured at fair value with changes in fair value recognised in the statement of profit or loss. Reassessment only occurs if there is either a change in the terms of the contract that significantly modifies the cash flows that would otherwise be required or a reclassification of a financial asset out of the fair value through profit or loss category.

A derivative embedded within a hybrid contract containing a financial asset host is not accounted for separately. The financial asset host together with the embedded derivative is required to be classified in its entirety as a financial asset at fair value through profit or loss.

# **Derecognition of financial assets**

A financial asset (or, where applicable, a part of a financial asset or part of a group of similar financial assets) is primarily derecognised (i.e., removed from the Group's consolidated statement of financial position) when:

- the rights to receive cash flows from the asset have expired; or
- the Group has transferred its rights to receive cash flows from the asset or has assumed an obligation to pay the received cash flows in full without material delay to a third party under a "pass-through" arrangement; and either (a) the Group has transferred substantially all the risks and rewards of the asset, or (b) the Group has neither transferred nor retained substantially all the risks and rewards of the asset, but has transferred control of the asset.

When the Group has transferred its rights to receive cash flows from an asset or has entered into a pass-through arrangement, it evaluates, if and to what extent, it has retained the risk and rewards of ownership of the asset. When it has neither transferred nor retained substantially all the risks and rewards of the asset nor transferred control of the asset, the Group continues to recognise the transferred asset to the extent of the Group's continuing involvement. In that case, the Group also recognises an associated liability. The transferred asset and the associated liability are measured on a basis that reflects the rights and obligations that the Group has retained.

Continuing involvement that takes the form of a guarantee over the transferred asset is measured at the lower of the original carrying amount of the asset and the maximum amount of consideration that the Group could be required to repay.

# Impairment of financial assets

The Group recognises an allowance for expected credit losses ("ECLs") for all debt instruments not held at fair value through profit or loss. ECLs are based on the difference between the contractual cash flows due in accordance with the contract and all the cash flows that the Group expects to receive, discounted at an approximation of the original effective interest rate. The expected cash flows will include cash flows from the sale of collateral held or other credit enhancements that are integral to the contractual terms.

# Impairment of financial assets (continued)

#### General approach

ECLs are recognised in two stages. For credit exposures for which there has not been a significant increase in credit risk since initial recognition, ECLs are provided for credit losses that result from default events that are possible within the next 12 months (a 12-month ECL). For those credit exposures for which there has been a significant increase in credit risk since initial recognition, a loss allowance is required for credit losses expected over the remaining life of the exposure, irrespective of the timing of the default (a lifetime ECL).

At each reporting date, the Group assesses whether the credit risk on a financial instrument has increased significantly since initial recognition. When making the assessment, the Group compares the risk of a default occurring on the financial instrument as at the reporting date with the risk of a default occurring on the financial instrument as at the date of initial recognition and considers reasonable and supportable information that is available without undue cost or effort, including historical and forward-looking information.

For debt investments at fair value through other comprehensive income, the Group applies the low credit risk simplification. At each reporting date, the Group evaluates whether the debt investments are considered to have low credit risk using all reasonable and supportable information that is available without undue cost or effort. In making that evaluation, the Group reassesses the external credit ratings of the debt investments. In addition, the Group considers that there has been a significant increase in credit risk when contractual payments are more than 30 days past due.

The Group considers a financial asset in default when contractual payments are 90 days past due. However, in certain cases, the Group may also consider a financial asset to be in default when internal or external information indicates that the Group is unlikely to receive the outstanding contractual amounts in full before taking into account any credit enhancements held by the Group. A financial asset is written off when there is no reasonable expectation of recovering the contractual cash flows.

Debt investments at fair value through other comprehensive income and financial assets at amortised cost are subject to impairment under the general approach and they are classified within the following stages for measurement of ECLs except for trade receivables which apply the simplified approach as detailed below.

Stage 1	_	Financial instruments for which credit risk has not increased significantly since initial
		recognition and for which the loss allowance is measured at an amount equal to 12-month
		ECLs

Stage 2 – Financial instruments for which credit risk has increased significantly since initial recognition but that are not credit-impaired financial assets and for which the loss allowance is measured at an amount equal to lifetime ECLs

Stage 3 – Financial assets that are credit-impaired at the reporting date (but that are not purchased or originated credit-impaired) and for which the loss allowance is measured at an amount equal to lifetime ECLs

# Simplified approach

For trade receivables that do not contain a significant financing component or when the Group applies the practical expedient of not adjusting the effect of a significant financing component, the Group applies the simplified approach in calculating ECLs. Under the simplified approach, the Group does not track changes in credit risk, but instead recognises a loss allowance based on lifetime ECLs at each reporting date. The Group has established a provision matrix that is based on its historical credit loss experience, adjusted for forward-looking factors specific to the debtors and the economic environment.

For trade receivables that contain a significant financing component and lease receivables, the Group chooses as its accounting policy to adopt the simplified approach in calculating ECLs with policies as described above.

#### Financial liabilities

#### Initial recognition and measurement

Financial liabilities are classified, at initial recognition, as loans and borrowings or as payables, as appropriate.

All financial liabilities are recognised initially at fair value and, in the case of loans and borrowings and payables, net of directly attributable transaction costs.

The Group's financial liabilities include financial liabilities included in other payables and accruals, financial guarantee contracts, notes payable and interest-bearing bank and other borrowings.

#### Subsequent measurement

The subsequent measurement of financial liabilities depends on their classification as follows:

#### Financial liabilities at amortised cost (loans and borrowings and notes payable)

After initial recognition, interest-bearing loans and borrowings and notes payable are subsequently measured at amortised cost, using the effective interest rate method unless the effect of discounting would be immaterial, in which case they are stated at cost. Gains and losses are recognised in the statement of profit or loss when the liabilities are derecognised as well as through the effective interest rate amortisation process.

Amortised cost is calculated by taking into account any discount or premium on acquisition and fees or costs that are an integral part of the effective interest rate. The effective interest rate amortisation is included in finance costs in the statement of profit or loss.

#### Financial guarantee contracts

Financial guarantee contracts issued by the Group are those contracts that require a payment to be made to reimburse the holder for a loss it incurs because the specified debtor fails to make a payment when due in accordance with the terms of a debt instrument. A financial guarantee contract is recognised initially as a liability at its fair value, adjusted for transaction costs that are directly attributable to the issuance of the guarantee. Subsequent to initial recognition, the Group measures the financial guarantee contracts at the higher of: (i) the ECL allowance determined in accordance with the policy as set out in "Impairment of financial assets"; and (ii) the amount initially recognised less, when appropriate, the cumulative amount of income recognised.

# **Derecognition of financial liabilities**

A financial liability is derecognised when the obligation under the liability is discharged or cancelled, or expires.

When an existing financial liability is replaced by another from the same lender on substantially different terms, or the terms of an existing liability are substantially modified, such an exchange or modification is treated as a derecognition of the original liability and a recognition of a new liability, and the difference between the respective carrying amounts is recognised in the statement of profit or loss.

# Offsetting of financial instruments

Financial assets and financial liabilities are offset and the net amount is reported in the statement of financial position if there is a currently enforceable legal right to offset the recognised amounts and there is an intention to settle on a net basis, or to realise and settle the liabilities simultaneously.

# Derivative financial instruments and hedge accounting

## Initial recognition and subsequent measurement

The Group uses derivative financial instruments, such as forward currency contracts and interest rate swaps, to hedge its foreign currency risk and interest rate risk, respectively. Such derivative financial instruments are initially recognised at fair value on the date on which a derivative contract is entered into and are subsequently remeasured at fair value. Derivatives are carried as assets when the fair value is positive and as liabilities when the fair value is negative.

Any gains or losses arising from changes in fair value of derivatives are taken directly to the statement of profit or loss, except for the effective portion of cash flow hedges, which is recognised in other comprehensive income and later reclassified to profit or loss when the hedged item affects profit or loss.

For the purpose of hedge accounting, hedges are classified as:

- fair value hedges when hedging the exposure to changes in the fair value of a recognised asset or liability or an unrecognised firm commitment; or
- cash flow hedges when hedging the exposure to variability in cash flows that is either attributable to a
  particular risk associated with a recognised asset or liability or a highly probable forecast transaction, or a
  foreign currency risk in an unrecognised firm commitment; or
- hedges of a net investment in a foreign operation.

At the inception of a hedge relationship, the Group formally designates and documents the hedge relationship to which the Group wishes to apply hedge accounting, the risk management objective and its strategy for undertaking the hedge.

The documentation includes identification of the hedging instrument, the hedged item, the nature of the risk being hedged and how the Group will assess whether the hedging relationship meets the hedge effectiveness requirements (including the analysis of sources of hedge ineffectiveness and how the hedge ratio is determined). A hedging relationship qualifies for hedge accounting if it meets all of the following effectiveness requirements:

- There is "an economic relationship" between the hedged item and the hedging instrument.
- The effect of credit risk does not "dominate the value changes" that result from that economic relationship.
- The hedge ratio of the hedging relationship is the same as that resulting from the quantity of the hedged item that the Group actually hedges and the quantity of the hedging instrument that the Group actually uses to hedge that quantity of hedged item.

# Derivative financial instruments and hedge accounting (continued)

Initial recognition and subsequent measurement (continued)

Hedges which meet all the qualifying criteria for hedge accounting are accounted for as follows:

#### Cash flow hedges

The effective portion of the gain or loss on the hedging instrument is recognised directly in other comprehensive income in the cash flow hedge reserve, while any ineffective portion is recognised immediately in the statement of profit or loss. The cash flow hedge reserve is adjusted to the lower of the cumulative gain or loss on the hedging instrument and the cumulative change in fair value of the hedged item.

The amounts accumulated in other comprehensive income are accounted for, depending on the nature of the underlying hedged transaction. If the hedged transaction subsequently results in the recognition of a non-financial item, the amount accumulated in equity is removed from the separate component of equity and included in the initial cost or other carrying amount of the hedged asset or liability. This is not a reclassification adjustment and will not be recognised in other comprehensive income for the period. This also applies where the hedged forecast transaction of a non-financial asset or non-financial liability subsequently becomes a firm commitment to which fair value hedge accounting is applied.

For any other cash flow hedges, the amount accumulated in other comprehensive income is reclassified to the statement of profit or loss as a reclassification adjustment in the same period or periods during which the hedged cash flows affect the statement of profit or loss.

If cash flow hedge accounting is discontinued, the amount that has been accumulated in other comprehensive income must remain in accumulated other comprehensive income if the hedged future cash flows are still expected to occur. Otherwise, the amount will be immediately reclassified to the statement of profit or loss as a reclassification adjustment. After the discontinuation, once the hedged cash flow occurs, any amount remaining in accumulated other comprehensive income is accounted for depending on the nature of the underlying transaction as described above.

#### Hedges of a net investment

Hedges of a net investment in a foreign operation, including a hedge of a monetary item that is accounted for as part of the net investment, are accounted for in a similar way to cash flow hedges. Gains or losses on the hedging instrument relating to the effective portion of the hedge are recognised in other comprehensive income while any gains or losses relating to the ineffective portion are recognised in the statement of profit or loss. On disposal of the foreign operation, the cumulative value of any such gains or losses recorded in equity is transferred to the statement of profit or loss.

#### Current versus non-current classification

Derivative instruments that are not designated as effective hedging instruments are classified as current or noncurrent or separated into current and non-current portions based on an assessment of the facts and circumstances (i.e., the underlying contracted cash flows).

- Where the Group expects to hold a derivative as an economic hedge (and does not apply hedge accounting)
  for a period beyond 12 months after the end of the reporting period, the derivative is classified as noncurrent (or separated into current and non-current portions) consistently with the classification of the
  underlying item.
- Embedded derivatives that are not closely related to the host contract are classified consistently with the
  cash flows of the host contract.
- Derivative instruments that are designated as, and are effective hedging instruments, are classified consistently with the classification of the underlying hedged item. The derivative instruments are separated into current portions and non-current portions only if a reliable allocation can be made.

# 2.5 SUMMARY OF SIGNIFICANT ACCOUNTING POLICIES (continued)

# Cash and cash equivalents

For the purpose of the consolidated statement of cash flows, cash and cash equivalents comprise cash on hand and demand deposits, and short term highly liquid investments that are readily convertible into known amounts of cash, are subject to an insignificant risk of changes in value, and have a short maturity of generally within three months when acquired, less bank overdrafts which are repayable on demand and form an integral part of the Group's cash management.

For the purpose of the consolidated statement of financial position, cash and cash equivalents comprise cash on hand and at banks, including term deposits, and assets similar in nature to cash, which are not restricted as to use.

# **Provisions**

A provision is recognised when a present obligation (legal or constructive) has arisen as a result of a past event and it is probable that a future outflow of resources will be required to settle the obligation, provided that a reliable estimate can be made of the amount of the obligation.

When the effect of discounting is material, the amount recognised for a provision is the present value at the end of the reporting period of the future expenditures expected to be required to settle the obligation. The increase in the discounted present value amount arising from the passage of time is included in finance costs in the statement of profit or loss.

#### Income tax

Income tax comprises current and deferred tax. Income tax relating to items recognised outside profit or loss is recognised outside profit or loss, either in other comprehensive income or directly in equity.

Current tax assets and liabilities are measured at the amount expected to be recovered from or paid to the taxation authorities, based on tax rates (and tax laws) that have been enacted or substantively enacted by the end of the reporting period, taking into consideration interpretations and practices prevailing in the countries in which the Group operates.

Deferred tax is provided, using the liability method, on all temporary differences at the end of the reporting period arising between the tax bases of assets and liabilities and their carrying amounts for financial reporting purposes.

Deferred tax liabilities are recognised for all taxable temporary differences, except:

- when the deferred tax liability arises from the initial recognition of goodwill or an asset or liability in a transaction that is not a business combination and, at the time of the transaction, affects neither the accounting profit nor taxable profit or loss; and
- in respect of taxable temporary differences associated with investments in subsidiaries, associates and joint ventures, when the timing of the reversal of the temporary differences can be controlled and it is probable that the temporary differences will not reverse in the foreseeable future.

Deferred tax assets are recognised for all deductible temporary differences, and the carryforward of unused tax credits and any unused tax losses. Deferred tax assets are recognised to the extent that it is probable that taxable profit will be available against which the deductible temporary differences, and the carryforward of unused tax credits and unused tax losses can be utilised, except:

- when the deferred tax asset relating to the deductible temporary differences arises from the initial recognition of an asset or liability in a transaction that is not a business combination and, at the time of the transaction, affects neither the accounting profit nor taxable profit or loss; and
- in respect of deductible temporary differences associated with investments in subsidiaries, associates and joint ventures, deferred tax assets are only recognised to the extent that it is probable that the temporary differences will reverse in the foreseeable future and taxable profit will be available against which the temporary differences can be utilised.

# 2.5 SUMMARY OF SIGNIFICANT ACCOUNTING POLICIES (continued)

#### Income tax (continued)

The carrying amount of deferred tax assets is reviewed at the end of each reporting period and reduced to the extent that it is no longer probable that sufficient taxable profit will be available to allow all or part of the deferred tax asset to be utilised. Unrecognised deferred tax assets are reassessed at the end of each reporting period and are recognised to the extent that it has become probable that sufficient taxable profit will be available to allow all or part of the deferred tax asset to be recovered.

Deferred tax assets and liabilities are measured at the tax rates that are expected to apply to the period when the asset is realised or the liability is settled, based on tax rates (and tax laws) that have been enacted or substantively enacted by the end of the reporting period.

Deferred tax assets and deferred tax liabilities are offset if and only if the Group has a legally enforceable right to set off current tax assets and current tax liabilities and the deferred tax assets and deferred tax liabilities relate to income taxes levied by the same taxation authority on either the same taxable entity or different taxable entities which intend either to settle current tax liabilities and assets on a net basis, or to realise the assets and settle the liabilities simultaneously, in each future period in which significant amounts of deferred tax liabilities or assets are expected to be settled or recovered.

# **Government grants**

Government grants are recognised at their fair value where there is reasonable assurance that the grant will be received and all attaching conditions will be complied with. When the grant relates to an expense item, it is recognised in profit or loss on a systematic basis over the periods that the costs, for which it is intended to compensate, are expensed.

# Revenue recognition

#### Revenue from contracts with customers

Revenue from contracts with customers is recognised when control of goods or services is transferred to the customers at an amount that reflects the consideration to which the Group expects to be entitled in exchange for those goods or services.

When the consideration in a contract includes a variable amount, the amount of consideration is estimated to which the Group will be entitled in exchange for transferring the goods or services to the customer. The variable consideration is estimated at contract inception and constrained until it is highly probable that a significant revenue reversal in the amount of cumulative revenue recognised will not occur when the associated uncertainty with the variable consideration is subsequently resolved.

When the contract contains a financing component which provides the customer with a significant benefit of financing the transfer of goods or services to the customer for more than one year, revenue is measured at the present value of the amount receivable, discounted using the discount rate that would be reflected in a separate financing transaction between the Group and the customer at contract inception. When the contract contains a financing component which provides the Group with a significant financial benefit for more than one year, revenue recognised under the contract includes the interest expense accreted on the contract liability under the effective interest method. For a contract where the period between the payment by the customer and the transfer of the promised goods or services is one year or less, the transaction price is not adjusted for the effects of a significant financing component, using the practical expedient in HKFRS 15.

#### Interest income

Interest income is recognised on an accrual basis using the effective interest method by applying the rate that exactly discounts the estimated future cash receipts over the expected life of the financial instrument to the net carrying amount of the financial asset.

# 2.5 SUMMARY OF SIGNIFICANT ACCOUNTING POLICIES (continued)

# Revenue recognition (continued)

#### Revenue from other sources

- (i) Rental income is recognised on a time proportion basis over the lease terms. Variable lease payments that do not depend on an index or a rate are recognised as income in the accounting period in which they are incurred;
- (ii) Dividend income is recognised when the shareholders' right to receive payment has been established; and
- (iii) Income from the sale of listed securities is recognised on the trade date.

# Share-based payments

The Company operates share option schemes for the purpose of providing incentives and rewards to eligible participants who contribute to the success of the Group's operations. Employees (including directors) of the Group receive remuneration in the form of share-based payments, whereby employees render services as consideration for equity instruments ("equity-settled transactions").

The cost of equity-settled transactions with employees is measured by reference to the fair value at the date at which they are granted.

The cost of equity-settled transactions is recognised in employee benefit expense, together with a corresponding increase in equity, over the period in which the performance and/or service conditions are fulfilled. The cumulative expense recognised for equity-settled transactions at the end of each reporting period until the vesting date reflects the extent to which the vesting period has expired and the Group's best estimate of the number of equity instruments that will ultimately vest. The charge or credit to the statement of profit or loss for a period represents the movement in the cumulative expense recognised as at the beginning and end of that period.

Service and non-market performance conditions are not taken into account when determining the grant date fair value of awards, but the likelihood of the conditions being met is assessed as part of the Group's best estimate of the number of equity instruments that will ultimately vest. Market performance conditions are reflected within the grant date fair value. Any other conditions attached to an award, but without an associated service requirement, are considered to be non-vesting conditions. Non-vesting conditions are reflected in the fair value of an award and lead to an immediate expensing of an award unless there are also service and/or performance conditions.

For awards that do not ultimately vest because non-market performance and/or services conditions have not been met, no expense is recognised. Where awards include a market or non-vesting condition, the transactions are treated as vesting irrespective of whether the market or non-vesting condition is satisfied, provided that all other performance and/or service conditions are satisfied.

Where the terms of an equity-settled award are modified, as a minimum an expense is recognised as if the terms had not been modified, if the original terms of the award are met. In addition, an expense is recognised for any modification that increases the total fair value of the share-based payments, or is otherwise beneficial to the employee as measured at the date of modification.

Where an equity-settled award is cancelled, it is treated as if it had vested on the date of cancellation, and any expense not yet recognised for the award is recognised immediately. This includes any award where non-vesting conditions within the control of either the Group or the employee are not met. However, if a new award is substituted for the cancelled award, and is designated as a replacement award on the date that it is granted, the cancelled and new awards are treated as if they were a modification of the original award, as described in the previous paragraph.

The dilutive effect of outstanding options is reflected as additional share dilution in the computation of earnings per share.

# 2.5 SUMMARY OF SIGNIFICANT ACCOUNTING POLICIES (continued)

# Other employee benefits

#### Pension schemes

The Group operates a defined contribution Mandatory Provident Fund retirement benefit scheme (the "MPF Scheme") under the Mandatory Provident Fund Schemes Ordinance for those employees who are eligible to participate in the MPF Scheme. Contributions are made based on a percentage of the employees' basic salaries and are charged to the statement of profit or loss as they become payable in accordance with the rules of the MPF Scheme. The assets of the MPF Scheme are held separately from those of the Group in an independently administered fund. The Group's employer contributions vest fully with the employees when contributed into the MPF Scheme, except for the Group's employer voluntary contributions, which are refunded to the Group when the employee leaves employment prior to the contributions vesting fully, in accordance with the rules of the MPF Schedule.

The employees of the Group's subsidiaries which operate in Mainland China are required to participate in central pension schemes operated by the local municipal governments. These subsidiaries are required to contribute a certain percentage of their payroll costs to the central pension schemes. The contributions are charged to the statement of profit or loss as they become payable in accordance with the rules of the central pension schemes.

#### Termination benefits

Termination benefits are recognised at the earlier of when the Group can no longer withdraw the offer of those benefits and when the Group recognises restructuring costs involving the payment of termination benefits.

# **Borrowing costs**

Borrowing costs directly attributable to the acquisition, construction or production of qualifying assets, i.e., assets that necessarily take a substantial period of time to get ready for their intended use or sale, are capitalised as part of the cost of those assets. The capitalisation of such borrowing costs ceases when the assets are substantially ready for their intended use or sale. Investment income earned on the temporary investment of specific borrowings pending their expenditure on qualifying assets is deducted from the borrowing costs capitalised. All other borrowing costs are expensed in the period in which they are incurred. Borrowing costs consist of interest and other costs that an entity incurs in connection with the borrowing of funds.

# **Dividends**

Final dividends are recognised as a liability when they are approved by the shareholders in a general meeting. Proposed final dividends are disclosed in the notes to the financial statements.

Interim dividends are simultaneously proposed and declared, because the Bye-laws grant the directors the authority to declare interim dividends. Consequently, interim dividends are recognised immediately as a liability when they are proposed and declared.

### Foreign currencies

These financial statements are presented in Hong Kong dollars, which is the Company's functional currency. Each entity in the Group determines its own functional currency and items included in the financial statements of each entity are measured using that functional currency. Foreign currency transactions recorded by the entities in the Group are initially recorded using their respective functional currency rates prevailing at the dates of the transactions. Monetary assets and liabilities denominated in foreign currencies are translated at the functional currency rates of exchange ruling at the end of the reporting period. Differences arising on settlement or translation of monetary items are recognised in the statement of profit or loss.

Differences arising on settlement or translation of monetary items are recognised in the statement of profit or loss with the exception of monetary items that are designated as part of the hedge of the Group's net investment of a foreign operation. These are recognised in other comprehensive income until the net investment is disposed of, at which time the cumulative amount is reclassified to the statement of profit or loss. Tax charges and credits attributable to exchange differences on those monetary items are also recorded in other comprehensive income.

# 2.5 SUMMARY OF SIGNIFICANT ACCOUNTING POLICIES (continued)

# Foreign currencies (continued)

Non-monetary items that are measured in terms of historical cost in a foreign currency are translated using the exchange rates at the dates of the initial transactions. Non-monetary items measured at fair value in a foreign currency are translated using the exchange rates at the date when the fair value was measured. The gain or loss arising on translation of a non-monetary item measured at fair value is treated in line with the recognition of the gain or loss on change in fair value of the item (i.e., translation difference on the item whose fair value gain or loss is recognised in other comprehensive income or profit or loss is also recognised in other comprehensive income or profit or loss, respectively).

In determining the exchange rate on initial recognition of the related asset, expense or income on the derecognition of a non-monetary asset or non-monetary liability relating to an advance consideration, the date of initial transaction is the date on which the Group initially recognises the non-monetary asset or non-monetary liability arising from the advance consideration. If there are multiple payments or receipts in advance, the Group determines the transaction date for each payment or receipt of the advance consideration.

The functional currencies of certain overseas subsidiaries, joint ventures and associates are currencies other than the Hong Kong dollar. As at the end of the reporting period, the assets and liabilities of these entities are translated into Hong Kong dollars at the exchange rates prevailing at the end of the reporting period and their statements of profit or loss are translated into Hong Kong dollars at the exchange rates that approximate to those prevailing at the dates of the transactions.

The resulting exchange differences are recognised in other comprehensive income and accumulated in the exchange fluctuation reserve. On disposal of a foreign operation, the component of other comprehensive income relating to that particular operation is recognised in the statement of profit or loss.

Any goodwill arising on the acquisition of a foreign operation and any fair value adjustments to the carrying amounts of assets and liabilities arising on acquisition are treated as assets and liabilities of the foreign operation and translated at the closing rate.

For the purpose of the consolidated statement of cash flows, the cash flows of overseas subsidiaries are translated into Hong Kong dollars at the exchange rates ruling at the dates of the cash flows. Frequently recurring cash flows of overseas subsidiaries which arise throughout the year are translated into Hong Kong dollars at the weighted average exchange rates for the year.

#### 3. SIGNIFICANT ACCOUNTING JUDGEMENTS AND ESTIMATES

The preparation of the Group's financial statements requires management to make judgements, estimates and assumptions that affect the reported amounts of revenue, expenses, assets and liabilities, and their accompanying disclosures, and the disclosures of contingent liabilities. Uncertainty about these assumptions and estimates could result in outcome that could require a material adjustment to the carrying amount of the assets or liabilities in the future.

#### **Estimation uncertainty**

The key assumptions concerning the future and other key sources of estimation uncertainty at the end of the reporting period, that have a significant risk of causing a material adjustment to the carrying amounts of assets and liabilities within the next financial year, are described below.

#### Estimation of fair value of investment properties

The fair values of the Group's investment properties are determined by independent valuers on an open market, existing use basis. In making the judgement of the determination of the fair values, consideration has been given to parameters that are mainly based on market conditions existing at the end of the reporting period, such as the estimated rental value of the relevant properties and appropriate capitalisation rates. Relevant estimates are regularly compared to actual market data. More details are given in note 15 to the financial statements.

# 3. SIGNIFICANT ACCOUNTING JUDGEMENTS AND ESTIMATES (continued)

# **Estimation uncertainty** (continued)

# Impairment assessment of amounts due from associates included in prepayments, deposits and other receivables

The measurement of impairment losses under HKFRS 9 requires judgement, in particular, the estimation of the amount and timing of future cash flows and collateral values when determining impairment losses and the assessment of a significant increase in credit risk. These estimates are driven by a number of factors, such as risks of default, losses given default and collateral recovery, changes in which can result in different levels of allowances.

The Group's expected credit loss calculations on amounts due from associates included in prepayments, deposits and other receivables are based on assumptions about risks of default and losses given default. The Group uses judgement in making these parameters and selecting the inputs to the impairment calculations, based on credit risks of the associates, existing market conditions as well as forward-looking estimates (such as gross domestic product and market volatility) at the end of each reporting period. It has been the Group's policy to regularly review its models in the context of actual loss experience and adjust when necessary.

At 31 December 2021, the carrying amount of the Group's amounts due from associates included in prepayments, deposits and other receivables, before impairment allowance, was HK\$1,444,056,000. Impairment allowance provided for the amounts due from associates as at 31 December 2021 amounted to HK\$57,286,000. Further details of the Group's amounts due from associates and the key parameters and inputs used for impairment calculations are given in note 23 to the financial statements.

# 4. OPERATING SEGMENT INFORMATION

For management purposes, the Group is organised into business units based on their products and services and has two reportable operating segments as follows:

Property development and investment segment

Development and investment of properties

Treasury investment segment

Investments in securities and notes receivable, and provision of financial services

Management monitors the results of the Group's operating segments separately for the purpose of making decisions about resource allocation and performance assessment. Segment performance is evaluated based on reportable segment profit or loss, which is a measure of adjusted profit or loss before tax. The adjusted profit or loss before tax is measured consistently with the Group's profit or loss before tax except that finance costs as well as head office and corporate expenses are excluded from such measurement.

## 4. **OPERATING SEGMENT INFORMATION** (continued)

Information regarding the reportable segments is presented below.

## Reportable segment information

Year ended 31 December 2021

	Property development and investment HK\$'000	Treasury investment HK\$'000	Total HK\$'000
Segment revenue (note 5) Revenue from external customers	512,044	136,007	648,051
Segment results	730,232	(342,033)	388,199
Corporate and unallocated expenses Finance costs		_	(65,729) (415,523)
Loss before tax		_	(93,053)
Other segment information: Share of profits/(losses) of:			
Joint ventures Associates	202,269 (2,720)	- -	202,269 (2,720)
Capital expenditure in respect of items of property and equipment  Depreciation  Fair value gains on derivative financial	450 60,806	- -	450 60,806
instruments – transactions not qualifying as hedges Fair value gains on investment properties, net Fair value losses on financial assets at fair	66,671 27,238	= =	66,671 27,238
value through profit or loss, net Reversal of impairment losses/(impairment	-	(179,786)	(179,786)
losses) on financial assets, net Investments in joint ventures Investments in associates	(53,642) 7,254,252 1,420,141	18,013 - -	(35,629) 7,254,252 1,420,141

## 4. OPERATING SEGMENT INFORMATION (continued)

## Reportable segment information (continued)

Year ended 31 December 2020

	Property development and investment HK\$'000	Treasury investment HK\$'000	Total HK\$'000
Segment revenue (note 5)			
Revenue from external customers	480,990	107,825	588,815
Segment results	574,067	485,796	1,059,863
Corporate and unallocated expenses Finance costs		_	(63,566) (374,096)
Profit before tax		_	622,201
Other segment information:			
Share of profits of:			
Joint ventures	71,547	_	71,547
Associates	15,995	_	15,995
Capital expenditure in respect of items of	1 1 4 7		1 1 4 7
property and equipment Depreciation	1,147 57,744	_	1,147 57,744
Fair value losses on derivative financial	57,744	_	57,744
instruments – transactions not qualifying	(70 700)		(76.700)
as hedges	(76,738)	_	(76,738) (39,437)
Fair value losses on investment properties, net Fair value gains on financial assets at fair	(39,437)	_	(39,437)
value through profit or loss, net	_	445,697	445,697
Reversal of impairment losses/(impairment		,	, 557
losses) on financial assets, net	(503)	1,460	957
Investments in joint ventures	4,700,270	· –	4,700,270
Investments in associates	517,938	_	517,938

## 4. OPERATING SEGMENT INFORMATION (continued)

## **Geographical information**

(a) Revenue from external customers

	2021 HK\$'000	2020 HK\$'000
United Kingdom Mainland China Hong Kong	512,044 5,125 130,882	480,990 1,290 106,535
	648,051	588,815

The revenue information above is based on the locations of the customers.

## (b) Non-current assets

	2021 HK\$'000	2020 HK\$'000
United Kingdom Mainland China Hong Kong Australia	22,250,644 37,150 1,565,478 248,468	19,705,504 70,815 699,845 329,560
	24,101,740	20,805,724

The non-current asset information above is based on the locations of the assets and excludes financial instruments and deferred tax assets.

## Information about major customers

Revenue of HK\$101,648,000, HK\$85,380,000 and HK\$64,723,000 (2020: HK\$94,938,000, HK\$79,778,000 and HK\$62,744,000) were derived from three (2020: three) tenants in the property development and investment segment.

## 5. REVENUE, OTHER INCOME AND GAINS, NET

6.

An analysis of the Group's revenue, other income and gains, net, is as follows:

	2021 HK\$'000	2020 HK\$'000
Revenue		
Interest income Interest income from debt investments Interest income from loans receivable	68,961 18,152	74,239 32,164
	87,113	106,403
Revenue from other sources Gross rental income from investment property operating leases: Variable lease payments that do not depend		F30
on an index or a rate Other lease payments, including fixed payments	512,044	539 480,451
	512,044	480,990
Dividend income from listed equity investments Dividend income from unlisted fund investments	1,908 46,986	1,422
	560,938	482,412
	648,051	588,815
Other income and gains, net Bank interest income Interest income from amounts due from associates Fair value gains on financial assets at fair value through profit or loss, net Fair value gains on investment properties, net (note 15) Fair value gains on derivative financial instruments  — transactions not qualifying as hedges Exchange gains, net Gain on redemption of debt investments at fair value through other comprehensive income Gain on disposal of a subsidiary (note 33)	9,215 124,990 - 27,238 - 66,671 29,086	47,574 97,350 445,697 - 187,229 3,875
Gain on disposal of a subsidiary (note 33)  Gain on disposal of a joint venture  Gain on disposal of items of property and equipment  Others	60,925 6,184 - 115	- 48 46
	324,424	781,819
OTHER EXPENSES  An analysis of other expenses is as follows:	2021 HK\$'000	2020 HK\$'000
Loss on redemption/disposal of debt investments at fair value through other comprehensive income	123,983	_
Losses on disposal of financial assets at fair value through profit or loss, net  Fair value losses on financial assets at fair value through	105,223	-
profit or loss, net Fair value losses on investment properties, net (note 15) Fair value losses on derivative financial instruments	179,786 -	39,437
- transactions not qualifying as hedges	_	76,738
	408,992	116,175

## 7. FINANCE COSTS

An analysis of finance costs is as follows:

	2021 HK\$'000	2020 HK\$'000
Interest on bank and other borrowings Interest on notes payable Interest on lease liabilities	271,875 142,920 728	243,643 129,126 1,327
	415,523	374,096

## 8. PROFIT/(LOSS) BEFORE TAX

The Group's profit/(loss) before tax is arrived at after charging/(crediting):

	Notes	2021 HK\$'000	2020 HK\$'000
Depreciation of owned assets Depreciation of right-of-use assets	14 14	39,845 20,961	36,437 21,307
		60,806	57,744
Lease payments not included in the measurement of lease liabilities Auditor's remuneration	16(c)	1,219 5,800	1,391 5,500
Employee benefit expense (including directors' remuneration (note 9)): Wages and salaries* Pension scheme contributions**		213,672 7,112	202,773 6,443
		220,784	209,216
Foreign exchange differences, net	5	(29,086)	(187,229)
Impairment losses/(reversal of impairment losses) on financial assets, net:  Debt investments at fair value through other comprehensive income Loans and interest receivables Prepayments, deposits and other receivables	19 22 23	(10,688) (7,031) 53,348	4,156 (5,911) 798
		35,629	(957)
Gross rental income Direct operating expenses arising from rental-earning investment properties		(512,044) 20,672	(480,990)
Net rental income		(491,372)	(477,559)

During the year ended 31 December 2020, wage subsidies of HK\$3,579,000 granted from the Employment Support Scheme under the Anti-Epidemic Fund for the use of paying wages of employees from June to November 2020 had been received. The amount was recognised in "Administrative expenses" and had been offset with the employee benefit expense. The purpose of the funding is to provide financial support to enterprises to retain their employees who would otherwise be made redundant. Under the terms of the grant, the Group is required not to make redundancies during the subsidy period and to spend all the funding on paying wages to the employees.

<sup>\*\*</sup> There are no forfeited contributions that may be used by the Group as the employer to reduce the existing level of contributions.

### 9. DIRECTORS' REMUNERATION

Directors' remuneration for the year, disclosed pursuant to the Rules Governing the Listing of Securities on The Stock Exchange of Hong Kong Limited, section 383(1)(a), (b), (c) and (f) of the Hong Kong Companies Ordinance and Part 2 of the Companies (Disclosure of Information about Benefits of Directors) Regulation, is as follows:

	2021 HK\$'000	2020 HK\$'000
Fees	2,175	2,145
Other emoluments: Salaries, allowances and benefits in kind Discretionary bonuses Pension scheme contributions	40,697 37,800 1,291	40,368 37,800 1,279
	79,788	79,447
	81,963	81,592

During the year, the Group provided a leasehold property in Hong Kong as staff quarters for one of the executive directors of the Company. The estimated monetary value of such accommodation, included in the amount disclosed above, using the rateable value as an approximation, was HK\$1,021,200 (2020: HK\$952,000).

There was no arrangement under which a director waived or agreed to waive any remuneration during the year (2020: Nil).

## (a) Independent non-executive directors

The fees paid to independent non-executive directors during the year are as follows:

	2021 HK\$'000	2020 HK\$'000
Mr. Lam Kin Fung Jeffrey Mr. Leung Yu Ming Steven Dr. Wong Lung Tak Patrick	815 680 680	805 670 670
5 5	2,175	2,145

There were no other emoluments payable to the independent non-executive directors during the year (2020: Nil).

## 9. DIRECTORS' REMUNERATION (continued)

## (b) Executive directors

Fees HK\$'000	Salaries, allowances and benefits in kind HK\$'000	Discretionary bonuses HK\$'000	Pension scheme contributions HK\$'000	Total remuneration HK\$'000
_	12,090	13,500	18	25,608
_	11,395	8,000	479	19,874
_	3,055	2,000	141	5,196
_	5,967	4,300	275	10,542
-	8,190	10,000	378	18,568
-	40,697	37,800	1,291	79,788
_	12.090	13.500	18	25,608
_	11,326	8,000	479	19,805
_	3,055	2,000	141	5,196
_	5,967	4,300	275	10,542
-	7,930	10,000	366	18,296
-	40,368	37,800	1,279	79,447
		## allowances and benefits in kind HK\$'000    -   12,090	Allowances and benefits in kind HK\$'000	Pension scheme contributions   HK\$'000

## 10. FIVE HIGHEST PAID EMPLOYEES

The five highest paid employees during the year included four (2020: four) directors, details of whose remuneration are set out in note 9 above. Details of the remuneration for the year of the remaining one (2020: one) non-director, highest paid employee are as follows:

	2021 HK\$'000	2020 HK\$'000
Salaries, allowances, and benefits in kind	4,420	4,160
Discretionary bonuses	9,500	9,500
Pension scheme contributions	204	192
	14,124	13,852

The number of non-director, highest paid employee whose remuneration fell within the following bands is as follows:

	No. of individuals	
	2021	2020
HK\$13,500,001 to HK\$14,000,000	_	1
HK\$14,000,001 to HK\$14,500,000	1	_

### 11. INCOME TAX

Hong Kong profits tax has been provided at the rate of 16.5% (2020: 16.5%) on the estimated assessable profits arising in Hong Kong during the year, except for one subsidiary of the Group which is a qualifying entity under the two-tiered profits tax rates regime. The first HK\$2,000,000 (2020: HK\$2,000,000) of assessable profits of this subsidiary are taxed at 8.25% (2020: 8.25%) and the remaining assessable profits are taxed at 16.5% (2020: 16.5%). Corporation tax in the United Kingdom ("UK") has been provided at a rate of 19% (2020: 19%) according to the requirements set forth in the relevant UK tax laws and regulations. Tax on profits assessable in Mainland China has been calculated at the applicable PRC corporate income tax rate of 25% during the year, except for one subsidiary of the Group, which is operating in Tibet and is entitled to preferential income tax rate of 15%. Taxes on profits assessable elsewhere have been calculated at the rates of tax prevailing in the jurisdictions in which the Group operates. Overprovision in prior years was mainly caused by the expiry of the retrospective period for the tax provision in relation to the Group's strategic disposal of the property projects in prior years.

	2021 HK\$'000	2020 HK\$'000
Current charge for the year		
Hong Kong	6,647	7,013
UK	13,778	18,876
Elsewhere	18,798	6,906
Overprovision in prior years	(614,777)	(106)
Deferred tax (note 29)	(7,578)	1,344
Total tax charge/(credit) for the year	(583,132)	34,033

A reconciliation of the tax expense/(credit) applicable to profit/(loss) before tax at the statutory rates for the jurisdictions in which the Company and the majority of its subsidiaries are domiciled to the tax expense/(credit) at the effective tax rates is as follows:

	2021 HK\$'000	2020 HK\$'000
	3334 555	
Profit/(loss) before tax	(93,053)	622,201
Tax at the statutory tax rates of different jurisdictions	(3,231)	119,830
Lower tax rate enacted by local authority	(4,307)	(12,758)
Adjustments in respect of current tax of previous periods	(614,777)	(106)
Profits and losses attributable to associates	449	(2,639)
Profits and losses attributable to joint ventures	(33,374)	(11,805)
Income not subject to tax	(72,654)	(144,923)
Expenses not deductible for tax	156,527	75,779
Tax losses utilised from previous periods	(28,187)	(5,951)
Tax losses not recognised	16,422	16,606
Tax charge/(credit) at the Group's effective rate	(583,132)	34,033

For the year ended 31 December 2021, the weighted average applicable tax rate was 3.5% (2020: 19.3%). The change in the weighted average applicable tax rate was caused by changes in the profitability of the Group in the respective jurisdictions.

The share of tax attributable to associates amounting to HK\$6,417,000 (2020: HK\$9,014,000) is included in "Share of profits and losses of associates" in the consolidated statement of profit or loss. No share of tax was attributable to joint ventures for the year ended 31 December 2021 (2020: Nil).

### 12. DIVIDENDS

	2021 HK\$'000	2020 HK\$'000
Proposed final – HK\$0.02 (2020: HK\$0.02) per ordinary share	77,647	77,647

The final dividend for the year ended 31 December 2021 proposed subsequent to the reporting period has not been recognised as a liability at the end of the reporting period and is subject to the approval of the Company's shareholders at the forthcoming annual general meeting.

No interim dividend was declared in respect of the years ended 31 December 2021 and 2020.

# 13. EARNINGS PER SHARE ATTRIBUTABLE TO ORDINARY EQUITY HOLDERS OF THE PARENT

The calculation of the basic earnings per share amounts is based on the profit for the year attributable to ordinary equity holders of the parent and the weighted average number of ordinary shares in issue during the year.

No adjustment has been made to the basic earnings per share amounts presented for the years ended 31 December 2021 and 2020 as the Group had no potentially dilutive ordinary shares in issue during the year.

The calculations of basic and diluted earnings per share are based on:

	2021 HK\$'000	2020 HK\$'000
Earnings Profit attributable to ordinary equity holders of the parent, used in the basic and diluted earnings per share calculation	490,079	588,168
	Num 2021	ber of shares
Shares Weighted average number of ordinary shares in issue during the year used in the basic and diluted earnings per share calculation	3,882,334,668	3,882,334,668

## 14. PROPERTY AND EQUIPMENT

	Owned assets							
	Buildings HK\$'000	Leasehold improvements HK\$'000	Furniture, fixtures and equipment HK\$'000	Motor vehicles HK\$'000	Vessel and yacht HK\$'000	Total HK\$'000	Right-of- use assets HK\$'000 (note 16(a))	Total HK\$'000
31 December 2021								
At 1 January 2021 Cost Accumulated depreciation	7,138 (1,335)	38,423 (10,435)	16,155 (5,758)	7,726 (6,422)	145,446 (50,906)	214,888 (74,856)	161,860 (52,688)	376,748 (127,544)
Net carrying amount	5,803	27,988	10,397	1,304	94,540	140,032	109,172	249,204
At 1 January 2021, net of accumulated depreciation Additions Depreciation provided during the year Disposal of a subsidiary (note 33) Exchange realignment	5,803 - (159) (1,411)	27,988 - (8,388) - (1)	10,397 450 (1,747) (15) 29	1,304 - (462) - 4	94,540 - (29,089) - -	140,032 450 (39,845) (1,426) 32	109,172 (20,961) (9,967) 40	249,204 450 (60,806) (11,393) 72
At 31 December 2021, net of accumulated depreciation	4,233	19,599	9,114	846	65,451	99,243	78,284	177,527
At 31 December 2021: Cost Accumulated depreciation	4,838 (605)	38,052 (18,453)	15,239 (6,125)	7,816 (6,970)	145,446 (79,995)	211,391 (112,148)	133,043 (54,759)	344,434 (166,907)
Net carrying amount	4,233	19,599	9,114	846	65,451	99,243	78,284	177,527
31 December 2020								
At 1 January 2020 Cost Accumulated depreciation	7,138 (1,168)	38,825 (5,579)	17,716 (4,626)	7,312 (5,743)	145,446 (21,817)	216,437 (38,933)	154,628 (30,727)	371,065 (69,660)
Net carrying amount	5,970	33,246	13,090	1,569	123,629	177,504	123,901	301,405
At 1 January 2020, net of accumulated depreciation Additions Disposals Depreciation provided during the year Exchange realignment	5,970 - - (167) -	33,246 - (425) (4,846) 13	13,090 550 (1,798) (1,464) 19	1,569 597 (19) (871) 28	123,629 - - (29,089) -	177,504 1,147 (2,242) (36,437) 60	123,901 6,355 - (21,307) 223	301,405 7,502 (2,242) (57,744) 283
At 31 December 2020, net of accumulated depreciation	5,803	27,988	10,397	1,304	94,540	140,032	109,172	249,204
At 31 December 2020: Cost Accumulated depreciation	7,138 (1,335)	38,423 (10,435)	16,155 (5,758)	7,726 (6,422)	145,446 (50,906)	214,888 (74,856)	161,860 (52,688)	376,748 (127,544)
Net carrying amount	5,803	27,988	10,397	1,304	94,540	140,032	109,172	249,204

At 31 December 2021, one of the Group's buildings with a carrying amount of HK\$4,233,000 (2020: HK\$4,354,000) and its leasehold land, which is included in right-of-use assets, with a carrying amount of HK\$68,854,000 (2020: HK\$70,821,000) were pledged to secure general banking facilities granted to the Group (note 27).

#### 15. INVESTMENT PROPERTIES

	2021 HK\$'000	2020 HK\$'000
Carrying amount at 1 January	15,327,772	14,902,298
Additions	-	3,602
Lease incentives	(67,245)	(43,384)
Net gain/(loss) from fair value adjustments (notes 5 and 6)	27,238	(39,437)
Exchange realignment	(48,485)	504,693
Carrying amount at 31 December	15,239,280	15,327,772

The Group's investment properties consist of two commercial properties in the UK. The directors of the Company have determined that the investment properties consist of one class of asset, i.e., commercial, based on the nature, characteristics and risks of each property. The Group's investment properties were revalued on 31 December 2021 based on valuations performed by Knight Frank Petty Limited, a firm of independent professionally qualified valuers, at HK\$15,239,280,000. Each year, the management of the Group decides to appoint which external valuer to be responsible for the external valuations of the Group's properties. Selection criteria include market knowledge, reputation, independence and whether professional standards are maintained. The Group's senior personnel from the finance department review the valuations performed by the external valuer for financial reporting purposes and reports directly to senior management. Discussions of valuation processes, assumptions and results are held between the Group's finance personnel and the external valuer twice a year when the valuations are performed for interim and annual financial reporting.

The investment properties are leased to third parties under operating leases, further summary details of which are included in note 16 to the financial statements.

At 31 December 2021, the Group's investment properties with an aggregate carrying value of HK\$15,239,280,000 (2020: HK\$15,327,772,000) were pledged to secure general banking facilities granted to the Group (note 27).

Further particulars of the Group's investment properties are included on page 123.

### Fair value hierarchy

The recurring fair value measurement for all the commercial properties of the Group uses significant unobservable inputs (Level 3) and details of their movements are disclosed below.

During the year, there were no transfers of fair value measurements between Level 1 and Level 2 and no transfers into or out of Level 3 (2020: Nil).

Reconciliation of fair value measurements categorised within Level 3 of the fair value hierarchy:

	Commercial properties HK\$'000
Carrying amount at 1 January 2020 Additions Lease incentives Net loss from fair value adjustments (note 6) Exchange realignment	14,902,298 3,602 (43,384) (39,437) 504,693
Carrying amount at 31 December 2020 and 1 January 2021 Lease incentives Net gain from fair value adjustments (note 5) Exchange realignment	15,327,772 (67,245) 27,238 (48,485)
Carrying amount at 31 December 2021	15,239,280

### 15. INVESTMENT PROPERTIES (continued)

## Fair value hierarchy (continued)

Below is a summary of the valuation technique used and the key inputs to the valuation of investment properties:

			Ra	inge
	Valuation technique	Significant unobservable inputs	2021	2020
Commercial properties	Income capitalisation approach	Estimated rental value (per square foot per annum)	GBP60 to GBP110	GBP60 to GBP125
		Equivalent yield	3.56% to 4.67%	3.73% to 4.79%

The fair value of the investment properties which are classified as Level 3 of the fair value hierarchy is determined by using the income capitalisation approach based on capitalisation of net income with due allowance of outgoings and reversionary income potential. Measurement of the fair value is positively correlated to the estimated rental value and inversely correlated to the equivalent yield rate.

#### 16. LEASES

## The Group as a lessee

The Group has lease contracts for leasehold land and office properties used in its operations. Lump sum payments were made upfront to acquire the leasehold land in Hong Kong with lease periods of 40 years, and no ongoing payments will be made under the terms of these land leases. Leases of office properties generally have lease terms between 2 and 4 years. Generally, the Group is restricted from assigning and subleasing the leased assets outside the Group.

## (a) Right-of-use assets

The carrying amounts of the Group's right-of-use assets and the movements during the year are as follows:

	Leasehold land HK\$'000	Office properties HK\$'000	Total HK\$'000
As at 1 January 2020	83,351	40,550	123,901
Additions	-	6,355	6,355
Depreciation charge	(2,292)	(19,015)	(21,307)
Exchange realignment	-	223	223
As at 31 December 2020 and 1 January 2021 Depreciation charge Disposal of a subsidiary Exchange realignment	81,059	28,113	109,172
	(2,238)	(18,723)	(20,961)
	(9,967)	-	(9,967)
	-	40	40
As at 31 December 2021	68,854	9,430	78,284

## 16. LEASES (continued)

## The Group as a lessee (continued)

#### (b) Lease liabilities

The carrying amount of lease liabilities (included under other payables and accruals) and the movements during the year are as follows:

	2021 HK\$'000	2020 HK\$'000
		00.050
Carrying amount at 1 January	26,707	39,050
New leases	_	6,355
Accretion of interest recognised during the year (note 7)	728	1,327
Payments	(16,901)	(20,232)
Exchange realignment	2	207
Carrying amount at 31 December	10,536	26,707
Analysed into:		
Current portion	7,024	16,155
Non-current portion	3,512	10,552
Non-current portion	3,312	10,332
	10,536	26,707

The maturity analysis of lease liabilities is disclosed in note 40 to the financial statements.

(c) The amounts recognised in the statement of profit or loss in relation to leases are as follows:

	2021 HK\$'000	2020 HK\$'000
Interest on lease liabilities Depreciation charge of right-of-use assets Expense relating to short-term leases (included in	728 20,961	1,327 21,307
administrative expenses)	1,219	1,391
Total amount recognised in the statement of profit or loss	22,908	24,025

(d) The total cash outflow for leases is disclosed in note 34(c) to the financial statements.

## The Group as a lessor

The Group leases its investment properties (note 15) consisting of two commercial properties in UK under operating lease arrangements. The terms of the leases generally (i) require tenants to pay rent in advance on a quarterly basis; (ii) provide for rent review; (iii) grant certain lessees a tenant exercisable break clause; and (iv) require certain tenants to pay security deposits. As at 31 December 2021, security deposits received from tenants and held by the Group's property manager on trust for both the Group and the Group's tenants amounted to HK\$50,448,000 (2020: HK\$53,916,000). Rental income recognised by the Group during the year was HK\$512,044,000 (2020: HK\$480,990,000), details of which are included in note 5 to the financial statements.

## 16. LEASES (continued)

## The Group as a lessor (continued)

At 31 December 2021, the undiscounted lease payments receivable by the Group in future periods, calculated on the assumption that no tenant exercisable break clause will be exercised, under non-cancellable operating leases with its tenants are as follows:

	2021 HK\$'000	2020 HK\$'000
Within and year	597 204	ECO DEE
Within one year	587,204	560,255
After one year but within two years	506,063	563,186
After two years but within three years	457,491	504,278
After three years but within four years	401,801	451,042
After four years but within five years	364,310	392,612
After five years	1,888,743	2,231,711
	4,205,612	4,703,084

### 17. INVESTMENTS IN JOINT VENTURES

	2021 HK\$'000	2020 HK\$'000
Share of net assets	7,254,252	4,700,270

Particulars of the Group's material joint ventures are as follows:

		Place of	Per	centage of	
Name	Particulars of issued shares held	incorporation/ registration and business	Ownership interest	Voting power	Profit sharing
Instant Glory International Limited ("Instant Glory")	Ordinary shares of US\$1 each	BVI	50	50	50
Whiteley JV S.à r.l. ("Whiteley JV")	Ordinary shares of GBP1 each	Grand Duchy of Luxembourg	46.08	50	46.08
Ocean Beyond Investments Limited ("Ocean Beyond")	Ordinary shares of US\$1 each	BVI	42.5	33.33	42.5

All these joint ventures are unlisted and indirectly held by the Company. These joint ventures, together with their subsidiaries, principally engaged in the property development and investment in UK and Australia and are accounted for using the equity method.

## 17. INVESTMENTS IN JOINT VENTURES (continued)

The following tables illustrate the summarised financial information in respect of Instant Glory, Whiteley JV and Ocean Beyond and reconciled to the carrying amount in the consolidated financial statements:

## **Instant Glory**

	2021 HK\$'000	2020 HK\$'000
Cash and cash equivalents Other current assets	1,541,640 12,324,365	36,045 8,956,859
Current assets	13,866,005	8,992,904
Non-current assets	20,880	12,693
Current financial liabilities, excluding trade and other payables Other current liabilities	_ (765,408)	(2,085,557) (416,488)
Current liabilities	(765,408)	(2,502,045)
Non-current financial liabilities, excluding trade and other payables Other non-current liabilities	(3,472,850) (93,893)	- (299,259)
Non-current liabilities	(3,566,743)	(299,259)
Net assets	9,554,734	6,204,293
Reconciliation to the Group's interests Proportion of the Group's ownership Group's share of net assets Carrying amount of the investment	50% 4,777,367 4,777,367	50% 3,102,147 3,102,147
Interest expense Loss for the year Total comprehensive loss for the year	(2,296) (50,183) (50,183)	(7,830) (41,769) (41,769)

## 17. INVESTMENTS IN JOINT VENTURES (continued)

## Whiteley JV

	2021 HK\$'000	2020 HK\$'000
Cash and cash equivalents Other current assets	179,636 4,475,612	31,705 3,553,982
Current assets	4,655,248	3,585,687
Non-current assets	1,050,033	806,200
Current liabilities	(475,053)	(122,536)
Non-current financial liabilities, excluding trade and other payables and provisions Other non-current liabilities	(2,461,388) (21,121)	(1,453,406) (55,036)
Non-current liabilities	(2,482,509)	(1,508,442)
Net assets	2,747,719	2,760,909
Reconciliation to the Group's interests Proportion of the Group's ownership Group's share of net assets Paid-up capital contributed by joint venture partner disproportionate to its shareholding Loss not shared by the Group Share of preferential return Exchange realignment Carrying amount of the investment	46.08% 1,266,149 - 659,168 317,072 (13,972) 2,228,417	46.08% 1,272,227 (393,162) 308,186 81,344 - 1,268,595
Other income Depreciation and amortisation Interest expense Income tax expense Loss for the year Total comprehensive loss for the year	74,374 (10,322) (18,425) (533) (761,679) (761,679)	1,216 - (247,567) - (646,633) (646,633)

## 17. INVESTMENTS IN JOINT VENTURES (continued)

## Ocean Beyond

26,485 688 27,173 712,631 (147,467) (2,813)	46,078 610 46,688 752,535 (1,360)
712,631 (147,467)	752,535 (1,360)
(147,467)	(1,360)
	(7,285)
(150,280)	(8,645)
-	(136,302)
589,524 (4,893)	654,276 (5,864)
584,631	648,412
42.5% 248,468 248,468	42.5% 275,575 275,575
7 1,347 (30,421) (33,359)	6 29,933 19,244 54,706 73,950
	(4,893) 584,631 42.5% 248,468 248,468 7 1,347 (30,421)

The following table illustrates the aggregate financial information of the Group's joint ventures that are not individually material:

	2021 HK\$'000	2020 HK\$'000
Share of the joint ventures' profit for the year Share of the joint ventures' other comprehensive income/(loss) Share of the joint ventures' total comprehensive income Aggregate carrying amount of the Group's investments	4,562 (641) 3,921	2,908 15 2,923
in joint ventures	-	53,953

### 18. INVESTMENTS IN ASSOCIATES

	2021 HK\$'000	2020 HK\$'000
Share of net assets Amounts due from associates	514,132 906,009	457,398 60,540
	1,420,141	517,938

The amounts due from associates are unsecured, interest-free and repayable on demand. In the opinion of the directors of the Company, the amounts are unlikely to be repaid in the foreseeable future and are considered as part of the Group's net investments in the related associates. There was no recent history of default and past due for the amounts due from the associates. As at 31 December 2021 and 2020, the loss allowance was assessed to be minimal.

Particulars of the material associates are as follows:

Name	Place of incorporation/ registration and business	Particulars of shares held	Percent of owner intere attributa to the G	ship st able roup	Principal activities
			2021	2020	
Champion Maker Limited ("Champion Maker")*	BVI	Ordinary shares of US\$1 each	30%	30%	Investment holding
Clear Dynamic Limited ("Clear Dynamic")	BVI	Ordinary shares of US\$1 each	50%	-	Investment holding
Modern Crescent Limited ("Modern Crescent")	BVI	Ordinary shares of US\$1 each	25%	25%	Investment holding

<sup>\*</sup> In the opinion of the directors of the Company, Champion Maker is no longer considered as a material associate of the Group for the year ended 31 December 2021 and therefore, summarised financial information of this associate for the year ended 31 December 2021 is not presented in the financial statements.

The Group's shareholdings in these associates comprise equity shares held through subsidiaries of the Company. These associates, together with their subsidiaries, principally engaged in property development and investment holding in Hong Kong and the PRC and are accounted for using the equity method.

## 18. INVESTMENTS IN ASSOCIATES (continued)

The following table illustrates the summarised financial information in respect of Champion Maker, Clear Dynamic and Modern Crescent and reconciled to the carrying amount in the consolidated financial statements:

## **Champion Maker**

	2020 HK\$'000
Current assets Current liabilities	218,726 (289)
Net assets	218,437
Reconciliation to the Group's interest: Proportion of the Group's ownership Group's share of net assets Carrying amount of the investment	30% 65,531 65,531
Profit for the year Total comprehensive income for the year	33,285 33,285
Clear Dynamic	
	2021 HK\$'000
Non-current assets	1,817,479
Net assets	1,817,479
Reconciliation to the Group's interest: Proportion of the Group's ownership Group's share of net assets Carrying amount of the investment	50% 908,740 908,740
Profit for the year Total comprehensive income for the year	5,461 5,461

## 18. INVESTMENTS IN ASSOCIATES (continued)

## **Modern Crescent**

	2021 HK\$'000	2020 HK\$'000
Current assets	7,770,965	7,783,020
Non-current assets	12,288	
Current liabilities	(2,063,933)	(2,091,732)
Non-current liabilities	(3,821,459)	(3,885,140)
Net assets	1,897,861	1,806,148
Reconciliation to the Group's interest:		
Proportion of the Group's ownership	25%	25%
Group's share of net assets	474,465	451,537
Carrying amount of the investment	474,465	451,537
Revenue	164,239	160,012
Loss for the year	(32,022)	(41,692)
Other comprehensive income/(loss) for the year	33,348	(54,160)
Total comprehensive income/(loss) for the year	1,326	(95,852)

The following table illustrates the aggregate financial information of the Group's associates that are not individually material:

	2021 HK\$'000	2020 HK\$'000
Share of the associates' profit for the year Share of the associates' other comprehensive income Share of the associates' total comprehensive income	2,555 - 2,555	16,432 377 16,809
Aggregate carrying amount of the Group's investments in associates	36,936	870

# 19. FINANCIAL ASSETS AT FAIR VALUE THROUGH OTHER COMPREHENSIVE INCOME

	Notes	2021 HK\$'000	2020 HK\$'000
Fauity investments designated at fair value through			
Equity investments designated at fair value through other comprehensive income	(i)	_	2,525,173
Debt investments at fair value through other comprehensive income	(ii), (iii)		1,272,347
		-	3,797,520
Portion classified as current assets			(955,430)
Portion classified as non-current assets		-	2,842,090

#### Notes:

- (i) The above equity investments are investments in companies listed on The Stock Exchange of Hong Kong Limited (the "Stock Exchange") and were irrevocably designated at fair value through other comprehensive income as the Group considers these investments to be strategic in nature.
  - During the year, the Group disposed of all of its equity investments. The fair value of the related shares on the date of sale was HK\$205,042,000 and the accumulated gain recognised in other comprehensive income of HK\$23,830,000 was transferred to retained earnings.
- (ii) At 31 December 2020, the Group held three senior notes with an aggregate principal of US\$170,000,000 (equivalent to HK\$1,317,500,000) issued by certain companies listed on the Stock Exchange (the "Issuers"). These senior notes bear interest at rates ranging from 8.75% to 12.375% per annum, payable semi-annually and will mature in 2021 to 2025. The Issuers may redeem all or any part of the senior notes prior to the maturity at redemption prices applicable from time to time. These senior notes have been redeemed/disposed of during the year.
- (iii) Impairment assessment of debt investments at fair value through other comprehensive income
  - As at 31 December 2020, none of the debt investments were overdue and all the debt investments were categorised within Stage 1 for the measurement of ECLs. An impairment analysis is performed at each reporting date by considering the ECLs, which are estimated by applying the probability of default approach with reference to the risk of default of the Issuers or comparable companies. As at 31 December 2020, the probability of default applied was 0.81% and the loss given default was estimated to be approximately 63%.

The movements in the loss allowance for the impairment of debt investments at fair value through other comprehensive income are as follows:

	2021 HK\$'000	2020 HK\$'000
At 1 January Impairment losses/(reversal of impairment losses), net (note 8)	10,688	6,532
Changes in risk parameters	_	(1,597)
New senior notes purchased	_	9,151
Redemption/disposal of senior notes	(10,688)	(3,398)
	(10,688)	4,156
At 31 December	_	10,688

### 20. FINANCIAL ASSETS AT FAIR VALUE THROUGH PROFIT OR LOSS

	Notes	2021 HK\$'000	2020 HK\$'000
Listed equity investments Other unlisted investments	(i) (ii)	274,768 1,076,480	284,382 1,941,138
Portion classified as current assets	(iii)	1,351,248 (1,351,248)	2,225,520 (375,023)
Portion classified as non-current assets		_	1,850,497

- (i) The above listed equity investments were classified as financial assets at fair value through profit or loss as they were held for trading.
- (ii) The above unlisted investments at 31 December 2021 were fund investments (2020: fund investments and convertible loans). They were mandatorily classified as financial assets at fair value through profit or loss as their contractual cash flows are not solely payments of principal and interest.
- (iii) Due to volatility of the stock market and changing market and economic conditions, the directors of the Company have reassessed the performance of the Group's investment portfolio and adjusted the investment strategy and may dispose of the investments from time to time. As such, the directors of the Company are of the view of classifying all the other unlisted investments to the current portion.
- (iv) Assuming the portfolio of the Group's listed equity investments remained unchanged, the market value of the Group's listed equity investments at fair value through profit or loss at the date of approval of these financial statements was HK\$248,092,000.

### 21. TRADE RECEIVABLES

	2021 HK\$'000	2020 HK\$'000
Trade receivables	21,690	13,557

The trade receivables primarily include rental receivables which are normally billed in advance and due on the first day of the billing period. Certain tenants are required to pay security deposits which are held by the property manager on trust for both the Group and the Group's tenants. The Group seeks to maintain strict control over its outstanding receivables and overdue balances are reviewed regularly by senior management.

An ageing analysis of the trade receivables at the end of the reporting period, based on the invoice date, is as follows:

	2021 HK\$'000	2020 HK\$'000
Within 1 month 1 to 3 months 3 to 6 months 6 to 12 months Over 12 months	7,476 6,780 5,484 1,950	5,092 1,084 3,561 3,820
	21,690	13,557

The Group's tenants normally settle their bills in a timely manner and more than 90% of the Group's trade receivables as at the end of the reporting period aged less than twelve months. As such, the Group's exposure to credit risk is insignificant and the directors of the Company were of the opinion that the ECLs of these rental receivables are minimal.

### 22. LOANS AND INTEREST RECEIVABLES

	Notes	2021 HK\$'000	2020 HK\$'000
Loans receivable – unsecured Interest receivable	(i)	49,020 3,449	310,815 6,455
Less: Impairment allowance	(ii)	52,469 (1,052)	317,270 (8,101)
		51,417	309,169

As at 31 December 2021, the loan receivable relates to a borrower.

As at 31 December 2020, the loans receivable relate to a number of different borrowers, the directors of the Company are of the opinion that there is no significant concentration of credit risk over these loans receivable.

The carrying amounts of these loans receivable approximate to their fair values.

#### Notes:

- (i) The loans receivable were stated at amortised cost with fixed interest rate. The credit term of the loans receivable was 1 year (2020: 3 months to 1 year).
- (ii) The movements in the loss allowance for the impairment of loans and interest receivables are as follows:

	2021 HK\$'000	2020 HK\$'000
At 1 January Impairment losses/(reversal of impairment losses), net (note 8)	8,101	14,012
Loans repaid/derecognised	(8,083)	(14,012)
New loans granted	1,052	8,101
Exchange realignment	(7,031) (18)	(5,911)
At 31 December	1,052	8,101

As at 31 December 2021, loans and interest receivables of HK\$52,469,000 (2020: HK\$317,270,000), before impairment allowance, were within its credit period and all these balances were categorised within Stage 1 for the measurement of ECLs.

An impairment analysis is performed at each reporting date by considering the ECLs, which are estimated by applying the probability of default approach with reference to the risks of default of the borrowers or comparable companies. As at 31 December 2021, the probability of default applied was 3.58% (2020: ranged from 1.98% to 5.29%) and the loss given default was estimated to be approximately 62% (2020: 62%).

## 23. PREPAYMENTS, DEPOSITS AND OTHER RECEIVABLES

	Notes	2021 HK\$'000	2020 HK\$'000
	'		
Prepayments		4,155	7,108
Deposits and other receivables		10,038	40,302
Due from a joint venture	(a)	_	236,416
Due from associates	(b)	1,444,056	954,648
Total prepayments, deposits and other receivables		1,458,249	1,238,474
Less: Impairment allowance		(57,286)	(2,533)
		1,400,963	1,235,941
Less: Portion classified as non-current assets	(b)	(814,008)	(5,567)
Portion classified as current assets		586,955	1,230,374

#### Notes:

- (a) As at 31 December 2020, the amount due from a joint venture is unsecured, interest-free and repayable on demand. The balance was fully repaid during the year.
- (b) As at 31 December 2021, the amounts due from associates were stated at amortised cost with an aggregate principal amount of RMB1,169,054,000 (equivalent to HK\$1,432,682,000) and relevant interest receivable from associates. The amounts due from associates bear interest rates ranging from 9% to 9.39% per annum and were repayable in 1 to 2 years. As at 31 December 2020, the amount due from an associate was stated at amortised cost with a principal amount of RMB800,000,000 and an effective interest rate of 11% per annum with a maturity date on 14 January 2021. The balance was fully repaid during the year.

Deposits and other receivables mainly represent consideration receivables, rental deposits, deposits with vendors and receivables from counterparties which have no history of default. The financial assets included in the above balances and the amounts due from associates and a joint venture were not overdue. Where applicable, an impairment analysis is performed at each reporting date by considering the ECLs, which are estimated by applying the probability of default approach with reference to the risks of default of the counterparties. As at 31 December 2021, except for the amounts due from associates with a gross amount of HK\$1,444,056,000 (2020: Nil) which were categorised within Stage 2 for the assessment of ECLs, all of them were categorised within Stage 1 for the measurement of ECLs. The probability of default applied ranged from 0.33% to 9.51% (2020: 0.31% to 0.81%) and the loss given default was estimated to be approximately 62% (2020: 62%).

The movements in the loss allowance for the impairment of financial assets included in prepayments, deposits and other receivables are as follows:

	2021 HK\$'000	2020 HK\$'000
At 1 January Impairment losses, net (note 8) Exchange realignment	2,533 53,348 1,405	1,735 798 -
At 31 December	57,286	2,533

### 24. CASH AND CASH EQUIVALENTS AND PLEDGED DEPOSITS

	Notes	2021 HK\$'000	2020 HK\$'000
Cash and bank balances		4,387,599	5,687,950
Time deposits		_	51,335
Deposits with brokerage companies		632,931	10,267
		5,020,530	5,749,552
		3,020,330	3,743,332
Less: Pledged deposits	(a)	(574,581)	(26,427)
Restricted bank balances	(b)	(88,202)	(194,475)
Cash and cash equivalents		4,357,747	5,528,650

#### Notes:

- (a) As at 31 December 2021, the bank balances amounting to HK\$548,240,000 (2020: Nil) were pledged to banks to secure bank borrowings granted to the Group (note 27(b)) and bank balances amounting to HK\$26,341,000 (2020: HK\$26,427,000) were pledged to a bank for a banking facility granted to a joint venture (note 37(b)).
- (b) The restricted bank balances as at 31 December 2021 and 2020 represented rent collection accounts at banks and will be unrestricted periodically after the payments of certain obligations under loan facilities granted by certain banks

At the end of the reporting period, the cash and bank balances of the Group denominated in Renminbi ("RMB") amounted to HK\$89,914,000 (2020: HK\$137,744,000). RMB is not freely convertible into other currencies, however, under Mainland China's Foreign Exchange Control Regulations and Administration of Settlement, Sale and Payment of Foreign Exchange Regulations, the Group is permitted to exchange RMB for other currencies through banks authorised to conduct foreign exchange business.

Cash at banks earns interest at floating rates based on daily bank deposit rates. Short term time deposits are made for varying periods of between one week and six months depending on the immediate cash requirements of the Group, and earn interest at the respective short term time deposit rates. The bank balances and time deposits are deposited with creditworthy banks with no recent history of default. Deposits with brokerage companies are carried at an average interest rate of 0.002% per annum (2020: 0.002% per annum).

#### 25. OTHER PAYABLES AND ACCRUALS

	Notes	2021 HK\$'000	2020 HK\$'000
Receipts in advance		52,781	113,767
Other payables	(a)	106,334	100,009
Accruals		95,892	87,254
Due to joint ventures	(b)	130,901	157,833
Lease liabilities	16(b)	10,536	26,707
Total other payables and accruals		396,444	485,570
Less: Lease liabilities classified as non-current liabilities	16(b)	(3,512)	(10,552)
Portion classified as current liabilities		392,932	475,018

### Notes:

- (a) Other payables are non-interest-bearing and are normally settled within one year.
- (b) The amounts due to joint ventures are unsecured, interest-free and repayable on demand.

#### 26. DERIVATIVE FINANCIAL INSTRUMENTS

	2021 Liabilities HK\$'000	2020 Liabilities HK\$'000
Interest rate swaps Less: Portion classified as non-current liabilities	16,766 -	77,632 (77,632)
Portion classified as current liabilities	16,766	_

#### Interest rate swaps

At 31 December 2021, the Group had several interest rate swaps with notional amounts of GBP498,000,000 and HK\$1,840,000,000 (2020: GBP498,000,000 and HK\$2,300,000,000). For the interest rate swaps with a notional amount of GBP498,000,000, the Group pays interest at a fixed rate of approximately 0.72% (2020: 0.72%) and receives interest at a variable rate based on LIBOR on the notional amount. For the interest rate swaps with an aggregate notional amount of HK\$1,840,000,000, the Group pays interest at fixed rates ranging from 0.305% to 0.995% (2020: from 0.305% to 0.995%) and receives interest at a variable rate of HIBOR. These interest rate swaps will mature within one year (2020: 2 years) and are used to manage its interest rate exposures arising from bank loans at floating rates.

These interest rate swaps are not designated for hedge purposes and are measured at fair value through profit or loss. Fair value gain on the non-hedging interest rate swaps amounting to HK\$61,868,000 was credited to profit or loss during the year (2020: fair value loss of HK\$76,738,000 was charged to profit or loss).

#### Forward Currency Contract

A forward currency contract a notional amount of USD250,000,000 was entered into by the Group during the year to mitigate its currency exposure for a foreign currency liability. The forward currency contract is not designated for hedge purposes and is measured at fair value through profit or loss. The forward currency contract was terminated in August 2021. Fair value gain on the non-hedging forward currency contract amounting to HK\$4,803,000 (2020: Nil) was credited to profit or loss during the year.

## 27. INTEREST-BEARING BANK AND OTHER BORROWINGS

	2021			2020		
	Contractual interest rate	Maturity	HK\$'000	Contractual interest rate	Maturity	HK\$'000
Current Bank loans – secured	HIBOR+1%/ Sterling Overnight Index Average ("SONIA") +0.5%	On demand	536,900	N/A	N/A	-
	LIBOR+1.5%	2022	6,531,111	N/A	N/A	-
Bank loans – unsecured	HIBOR+1.85%	2022	1,829,127	N/A	N/A	-
Long term bank loans repayable on demand – secured	N/A	N/A	-	HIBOR+1%	On demand	22,750
Current portion of long term bank loans – secured – unsecured	SONIA +1.5% N/A	2022 N/A	59,796 -	LIBOR+1.35% HIBOR+1.85%	2021 2021	70,126 442,792
Other loan – unsecured	3.85%	2022	257,356	N/A	N/A	
			9,214,290			535,668
Non-current Bank loans - secured - unsecured	SONIA+1.5% N/A	2023 to 2024 N/A	1,488,680	LIBOR+1.35% to +1.5% HIBOR+1.85%	2022	8,107,773 1,829,127
			1,488,680			9,936,900
			10,702,970			10,472,568
Analysed into: Bank loans repayable: On demand (Note (a)) Within one year In the second year In the third to fifth years, in	nclusive		536,900 8,420,034 59,884 1,428,796			22,750 512,918 9,936,900 
			10,445,614			10,472,568
Other loan repayable: Within one year			257,356			
			10,702,970			10,472,568

## **Notes to Financial Statements**

31 December 2021

## 27. INTEREST-BEARING BANK AND OTHER BORROWINGS (continued)

Notes:

(a) As at 31 December 2020, the Group's term loans with an aggregate amount of HK\$22,750,000 containing a repayment on demand clause have been classified as current liabilities and analysed into bank loans repayable on demand in the above analysis. Details are further explained in note 40 to the financial statements.

At the end of the reporting period, the maturity profile of interest-bearing bank and other borrowings based on the scheduled repayment dates set out in the loan agreements is as follows:

	2021 HK\$'000	2020 HK\$'000
Bank loans repayable: Within one year In the second year In the third to fifth years, inclusive	8,956,934 59,884 1,428,796	525,168 9,947,400 -
	10,445,614	10,472,568
Other loan repayable: Within one year	257,356	
	10,702,970	10,472,568

(b) Certain of the Group's bank borrowings are secured by certain of the Group's assets with aggregate carrying amounts as listed below:

	Notes	2021 HK\$'000	2020 HK\$'000
Property and equipment Investment properties Pledged deposits	14 15 24(a)	73,087 15,239,280 548,240	75,175 15,327,772

- (c) As at 31 December 2021, except for the other loan of HK\$257,356,000 (2020: Nil) which bears interest at fixed rate, all bank borrowings bear interest at floating interest rates.
- (d) The carrying amounts of the Group's bank and other borrowings which are denominated in the following currencies are as follows:

	2021 HK\$'000	2020 HK\$'000
HK\$ GBP RMB	1,839,627 8,605,987 257,356	2,294,669 8,177,899
	10,702,970	10,472,568

(e) The Group's bank borrowings of HK\$8,079,587,000 (2020: HK\$8,177,899,000) are secured by pledges over the equity interests of certain subsidiaries of the Group (note 1).

#### 28. NOTES PAYABLE

	Principal at original currency	Contractual interest rate (%) per annum	Maturity	2021 HK\$'000	2020 HK\$'000
2019 Notes	US\$250,000,000	6.35	2022	-	1,928,892
2021 Notes	US\$300,000,000	5.20	2025	2,308,613	
				2,308,613	1,928,892

In June 2019, the Group issued guaranteed notes with an aggregate principal amount of U\$\$250,000,000 (equivalent to HK\$1,937,500,000) at a coupon rate of 6.35% per annum, which are listed on the Stock Exchange (the "2019 Notes"). The net proceeds, after deducting the issuance expenses, amounted to HK\$1,919,392,000. The 2019 Notes are guaranteed by the Company and will mature in June 2022. On 21 October 2021, the Group redeemed all the outstanding 2019 Notes due in June 2022 before maturity at a redemption price equal to 100% of the principal amount plus accrued and unpaid interest.

In September 2021, the Group issued another guaranteed notes with an aggregate principal amount of US\$300,000,000 (equivalent to HK\$2,325,000,000) at a coupon rate of 5.2% per annum, which are listed on the Stock Exchange (the "2021 Notes"). The net proceeds, after deducting the issuance expenses, amounted to HK\$2,307,371,000. The 2021 Notes are guaranteed by the Company and will mature in September 2025.

The Group, at its option, can redeem the 2021 Notes in whole, but not in part, at any time prior to the maturity date at the redemption prices (principal amount) plus accrued interest up to the redemption date, as set forth in the written agreement between the Group and the trustees of the 2021 Notes.

At 31 December 2021, the fair value of the 2021 Notes was HK\$2,289,753,000 (31 December 2020: fair value of the 2019 Notes was HK\$1,944,281,000), which is based on a market price from a financial institution at the reporting date.

## 29. DEFERRED TAX

The movements in deferred tax liabilities and assets during the year are as follows:

### **Deferred tax liabilities**

	Depreciation allowance in excess of related depreciation HK\$'000
At 1 January 2020	328
Deferred tax charged to the statement of profit or loss during the year (note 11)	18
At 31 December 2020 and 1 January 2021	346
Disposal of a subsidiary (note 33)	(346)
At 31 December 2021	-

## **Notes to Financial Statements**

31 December 2021

### 29. **DEFERRED TAX** (continued)

### **Deferred tax assets**

	Impairment losses on financial assets HK\$'000
At 1 January 2020	2,312
Deferred tax charged to the statement of profit or loss during the year (note 11)	(1,326)
At 31 December 2020 and 1 January 2021	986
Deferred tax credited to the statement of profit or loss during the year (note 11)	7,578
Exchange realignment	202
At 31 December 2021	8,766

Pursuant to the PRC Corporate Income Tax Law, a 10% withholding tax is levied on dividends declared to foreign investors from the foreign investment enterprises established in Mainland China. The requirement is effective from 1 January 2008 and applies to earnings after 31 December 2007. A lower withholding tax rate may be applied if there is a tax treaty between Mainland China and the jurisdiction of the foreign investors. For the Group, the applicable rate is 5% or 10%. The Group is therefore liable for withholding taxes on dividends distributed by those subsidiaries and associates established in Mainland China in respect of earnings generated from 1 January 2008.

As at 31 December 2021, no deferred tax has been recognised for withholding taxes that would be payable on the unremitted earnings that are subject to withholding taxes of the Group's subsidiaries established in Mainland China. In the opinion of the directors of the Company, it is not probable that these subsidiaries will distribute such earnings in the foreseeable future. The aggregate amount of temporary differences associated with investments in these subsidiaries in Mainland China for which deferred tax liabilities have not been recognised amounted to HK\$554,567,000 as at 31 December 2021 (2020: HK\$463,592,000).

The Group has tax losses arising in Hong Kong and UK of HK\$210,425,000 (2020: HK\$112,253,000) and HK\$51,656,000 (2020: HK\$198,067,000), subject to the agreement by the Hong Kong Inland Revenue Department and HM Revenue & Customs, respectively, that are available indefinitely for offsetting against future taxable profits of the companies in which the losses arose. Deferred tax assets had not been recognised in respect of these losses as it was not considered probable that taxable profits would be available against which the tax losses can be utilised.

There are no income tax consequences attaching to the payment of dividends by the Company to its shareholders.

#### 30. SHARE CAPITAL

#### **Shares**

	2021 HK\$'000	2020 HK\$'000
Authorised: 20,000,000,000 (2020: 20,000,000,000) ordinary shares of HK\$0.10 (2020: HK\$0.10) each	2,000,000	2,000,000
Issued and fully paid: 3,882,334,668 (2020: 3,882,334,668) ordinary shares of HK\$0.10 (2020: HK\$0.10) each	388,233	388,233

## Share options

Details of the Company's share option schemes are set out in note 32 to the financial statements.

#### 31. RESERVES

The amounts of the Group's reserves and the movements therein for the current and the prior years are presented in the consolidated statement of changes in equity on pages 44 to 45.

#### 32. SHARE OPTION SCHEMES

## (A) 2005 Scheme

The Company adopted a share option scheme on 29 April 2005 ("2005 Scheme") which expired on 29 April 2015. Summary of the 2005 Scheme is set out below:

For the purpose of section (A) 2005 Scheme, reference to the "Eligible Group" means (i) the Company and each of its substantial shareholders; (ii) each associate or substantial shareholder or direct or indirect associated company or joint venture of the Company or any substantial shareholder referred to in (i) above; (iii) each associate or substantial shareholder or direct or indirect associated company or joint venture of any of the foregoing entities referred to in (ii) above; (iv) each associate or substantial shareholder or direct or indirect associated company or joint venture of any of the foregoing entities referred to in (iii) above; and (v) each associate or substantial shareholder or direct or indirect associated company or joint venture of any of the foregoing entities referred to in (iv) above; and reference to "Employee" means any full-time or part-time employee (including any executive and non-executive director, proposed executive and non-executive director) of any member of the Eligible Group.

### **Purposes**

The purposes of the 2005 Scheme are to recognise the contribution of and to motivate Employees and other person(s) who may make a contribution to the Group, to provide incentives and to help the Group retain its existing Employees and recruit additional Employees and to provide them with a direct economic interest in attaining the long-term business objectives of the Group.

#### **Participants**

The participants include any director, officer and Employee of any member of the Eligible Group; and any executive, officer or employee of any business, consultant, professional and other advisers to any member of the Eligible Group or any person proposed to be appointed to any of the aforesaid positions who, in the sole opinion of the Board, has contributed or is expected to contribute to the Group.

Total number of shares available for issue and the percentage of the issued shares that it represents as at the date of this report

As at the date of this report, there was no share available for issue under the 2005 Scheme as the scheme expired on 29 April 2015.

### 32. SHARE OPTION SCHEMES (continued)

## (A) 2005 Scheme (continued)

### Maximum entitlement of each participant

Unless approved by the shareholders of the Company at a general meeting, the total number of shares issued and to be issued upon the exercise of options granted to each participant (including exercised, cancelled and outstanding options) in any 12-month period shall not exceed 1% of the issued share capital of the Company.

#### Period within which the shares must be taken up under an option

An option may be exercised in accordance with the terms of the 2005 Scheme at any time during a period to be notified by the Board to each grantee. Such period of time shall not exceed 10 years from the date of grant of the option.

#### Minimum period for which an option must be held before exercise

Such period as may be determined by the Board pursuant to the terms of the 2005 Scheme.

The amount, if any, payable on application or acceptance of the option and the period within which payments or calls must or may be made or loans for such purposes must be repaid

A consideration of HK\$1 is payable on acceptance of the offer of grant of an option.

#### Basis of determining the exercise price

The exercise price per share shall be determined by the Board and shall be at least the higher of:

- (i) the closing price of shares as stated in the daily quotation sheet of the Stock Exchange on the date on which the option is offered, which must be a trading day;
- (ii) the average closing price of shares as stated in the daily quotation sheets of the Stock Exchange for the five trading days immediately preceding the date as mentioned in (i) above; and
- (iii) the nominal value of the shares.

#### Life of the 2005 Scheme

The 2005 Scheme shall remain in force for a period of 10 years from 29 April 2005 to 28 April 2015.

## (B) 2015 Scheme

On 21 May 2015, the Company adopted a share option scheme ("2015 Scheme"). Summary of the 2015 Scheme is set out below:

For the purpose of section (B) 2015 Scheme, reference to the "Eligible Group" means (i) the Company and each of its substantial shareholders; and (ii) each associate or substantial shareholder or direct or indirect subsidiary, associated company or joint venture of any of the Company or of a substantial shareholder referred to in (i) above; and (iii) each associate or substantial shareholder or direct or indirect subsidiary, associated company or joint venture of any of the foregoing entities referred to in (ii) above; and (iv) each associate or substantial shareholder or direct or indirect subsidiary, associated company or joint venture of any of the foregoing entities referred to in (iii) above; and (v) each associate or substantial shareholder or direct or indirect subsidiary, associated company or joint venture of any of the foregoing entities referred to in (iv) above.

### 32. SHARE OPTION SCHEMES (continued)

## (B) 2015 Scheme (continued)

#### **Purposes**

To provide the Company with a flexible means of giving incentive to, rewarding, remunerating, compensating and/or providing benefits to the participants and to serve such other purposes as the Board may approve from time to time.

#### **Participants**

Any director (or any persons proposed to be appointed as such, whether executive or non-executive), officer or employee (whether full-time or part-time) of each member of the Eligible Group; any business consultant, professional or other advisers (in the areas of legal, technical, financial or corporate managerial) (including any executive, officer or employee of such business consultant, professional and other advisers) to each member of the Eligible Group (or persons proposed to be appointed as such) who has rendered service or will render service to the Group, as absolutely determined by the Board.

# Total number of shares available for issue and the percentage of the issued shares that it represents as at the date of this report

258,822,311 shares, representing 6.67% of the issued shares as at 22 March 2022.

#### Maximum entitlement of each participant

Subject to the terms of the 2015 Scheme, not exceeding 1% of the total number of issued shares in any 12-month period.

#### Period within which the shares must be taken up under an option

Such period as determined by the Board pursuant to the 2015 Scheme, which shall expire not later than 10 years from the date of grant of the option.

#### Minimum period for which an option must be held before exercise

Such period as may be determined by the Board pursuant to the terms of the 2015 Scheme.

The amount, if any, payable on application or acceptance of the option and the period within which payments or calls must or may be made or loans for such purposes must be repaid

HK\$1.00, if demanded by the Company, within 7 days of the date of the demand.

#### Basis of determining the exercise price

Subject to the terms of the 2015 Scheme, the exercise price shall be a price solely determined by the Board and shall not less than the highest of:

- (i) the closing price of the Shares as stated in the Stock Exchange's daily quotations sheet on the date of grant of the option which must be a business day;
- (ii) the average closing price of the Shares as stated in the Stock Exchange's daily quotations sheets for the five consecutive business days immediately preceding the date of grant of the option; and
- (iii) the nominal value of a Share on the date of grant of the option.

#### Life of the 2015 Scheme

Subject to the terms of the 2015 Scheme, 10 years commencing on 21 May 2015.

## 32. SHARE OPTION SCHEMES (continued)

No share options were granted under the 2015 Scheme since its adoption and up to 31 December 2021. The movement of share options under the 2005 Scheme during the year is as follows:

	202: Weighted average exercise price HK\$ per share	Number of options '000	202 Weighted average exercise price HK\$ per share	Number of options '000
At 1 January Lapsed during the year	N/A N/A	=	3.26 3.26	46,305 (46,305)
At 31 December	N/A	_	N/A	_

There were no share options exercised under the 2005 Scheme during the years ended 31 December 2021 and 2020.

No share option expense was recognised by the Group during the year (2020: Nil).

At the end of the reporting period, the Company had no share options outstanding under the 2005 Scheme (2020: Nil).

#### 33. DISPOSAL OF A SUBSIDIARY

### Year ended 31 December 2021

The Group disposed of its 100% equity interest in Global Palace Investments Limited ("Global Palace") to an independent third party for a consideration of HK\$72,000,000 on 6 November 2021. Global Palace was principally engaged in property holding in Hong Kong.

Details of the net assets of Global Palace and the financial impact are summarised below:

Notes	HK\$'000
14	11,393
00	28
29	(346
	11,075
5	60,925
	72,000
	14 29

An analysis of the net inflow of cash and cash equivalents for the year in respect of the disposal of Global Palace is as follows:

	HK\$'000
Cash consideration	72,000
Net inflow of cash and cash equivalents included in cash flows from investing activities	72,000

## 33. DISPOSAL OF A SUBSIDIARY (continued)

## Year ended 31 December 2020

The Group disposed of its 100% equity interest in Delight Universe Limited together with its sole subsidiary to an independent third party for a consideration of HK\$316,570,000 on 30 December 2019. The consideration was settled during the year ended 31 December 2020.

## 34. NOTES TO THE CONSOLIDATED STATEMENT OF CASH FLOWS

## (a) Major non-cash transactions

During the year ended 31 December 2020, the Group had non-cash additions to right-of-use assets and lease liabilities of HK\$6,355,000 and HK\$6,355,000, respectively, in respect of lease arrangements for office properties.

## (b) Changes in liabilities arising from financing activities

	Notes payable HK\$'000	Lease liabilities included in other payables and accruals HK\$'000	Interest- bearing bank and other borrowings HK\$'000
At 1 January 2020 Changes from financing cash flows Amortisation of loan procurement fee New leases Interest expense Interest paid classified as operating cash flows Foreign exchange movement	1,922,845 - 6,047 - - -	39,050 (18,905) - 6,355 1,327 (1,327) 207	8,947,931 1,225,006 31,529 - - 268,102
At 31 December 2020 and 1 January 2021 Changes from financing cash flows Amortisation of loan procurement fee Interest expense Interest paid classified as operating cash flows Foreign exchange movement	1,928,892 369,871 9,850 - -	26,707 (16,173) - 728 (728) 2	10,472,568 230,644 36,029 - (36,271)
At 31 December 2021	2,308,613	10,536	10,702,970

## (c) Total cash outflow for leases

The total cash outflow for leases included in the statement of cash flows is as follows:

	2021 HK\$'000	2020 HK\$'000
Within operating activities Within financing activities	1,947 16,173	2,718 18,905
	18,120	21,623

#### 35. COMMITMENTS

The Group had the following commitments at the end of the reporting period:

	2021 HK\$'000	2020 HK\$'000
Contracted, but not provided for:		
Property and equipment	_	5,952
Capital contributions payable to joint ventures	_	2,043,291
Capital contributions payable to an associate	8,252	3,975
	8,252	2,053,218

In addition, the Group's share of the joint ventures' own capital commitments, which are not included in the above, is as follows:

	2021 HK\$'000	2020 HK\$'000
Contracted, but not provided for	2,481,401	3,460,755

## 36. FINANCIAL GUARANTEES

- (a) As at 31 December 2021, the Group has given a guarantee to a vendor in connection with consideration payable for the acquisition of a freehold land held by a joint venture amounting to HK\$105,280,000 (2020: HK\$211,250,000).
- (b) As at 31 December 2021, the Group has given a guarantee to banks in connection with a facility granted to a joint venture up to HK\$2,509,349,000 (2020: HK\$1,042,375,000), and the related banking facility was utilised to the extent of HK\$1,782,197,000 (2020: HK\$1,042,375,000).
- (c) As at 31 December 2021, the Group has given guarantees to banks and an independent third party in connection with facilities granted to associates up to HK\$2,172,125,000 (2020: HK\$1,502,750,000), and the related facilities were fully utilised as at 31 December 2021 and 2020.
- (d) As at 31 December 2021, the Group has given guarantees to certain financial institutions in connection with the cost overrun guarantee in respect of the project development costs of a joint venture up to HK\$868,560,000 (2020: HK\$871,406,000). As at 31 December 2020, the Group has given guarantees to certain financial institutions in connection with the Group's equity contribution commitment in a joint venture up to HK\$735,123,000.

The Group did not recognise any liabilities in respect of such financial guarantees as the directors of the Company consider that the fair values of these financial guarantee contracts at their initial recognition and at the end of the reporting period are insignificant.

## 37. RELATED PARTY TRANSACTIONS

- (a) Details of the Group's balances with joint ventures and associates as at the end of the reporting period are set out in notes 23 and 25 to the financial statements.
- (b) As at 31 December 2021, the Group has given guarantees to (i) a vendor in connection with consideration payable for the acquisition of a freehold land held by a joint venture; (ii) banks in connection with banking facilities granted to a joint venture and associates; (iii) independent third parties in connection with loan facilities granted to an associate; and (iv) certain financial institutions in connection with the Group's cost overrun guarantee in respect of the project development costs of a joint venture, and the Group has placed a pledged deposit in a bank in connection with a banking facility granted to a joint venture. Details of the financial guarantees given by the Group to its joint ventures and associates are set out in note 36 to the financial statements. Details of the pledged deposits placed in a bank by the Group are set out in note 24 to the financial statements.
- (c) Compensation of key management personnel of the Group:

	2021 HK\$'000	2020 HK\$'000
Short term employee benefits paid to key management personnel	81,963	81,592

Further details of directors' emoluments are included in note 9 to the financial statements.

(d) Purchase of guaranteed notes by the directors of the Company

As at 31 December 2021, the directors held 2021 Notes of principal US\$100,500,000 (2020: 2019 Notes of principal US\$18,000,000) with interest expenses of HK\$19,556,000 (2020: HK\$1,477,000) for the year ended 31 December 2021. The contractual interest rates of 2021 Notes and 2019 Notes were 5.20% and 6.35%, respectively.

## 38. FINANCIAL INSTRUMENTS BY CATEGORY

The carrying amounts of each of the categories of financial instruments as at the end of the reporting period are as follows:

#### 31 December 2021

#### Financial assets

	Financial assets at fair value through profit or loss designated as such upon initial recognition HK\$'000	Financial assets at amortised cost HK\$'000	Total HK\$'000
Trade receivables	_	21,690	21,690
Loans and interest receivables	-	51,417	51,417
Financial assets included in prepayments, deposits and other receivables	_	1,396,808	1,396,808
Financial assets at fair value through profit or loss	1,351,248	_	1,351,248
Pledged deposits	· -	574,581	574,581
Restricted bank balances	-	88,202	88,202
Cash and cash equivalents	-	4,357,747	4,357,747
	1,351,248	6,490,445	7,841,693

## 38. FINANCIAL INSTRUMENTS BY CATEGORY (continued)

## 31 December 2021 (continued)

## Financial liabilities

	Financial liabilities at fair value through profit or loss HK\$'000	Financial liabilities at amortised cost HK\$'000	Total HK\$'000
Interest-bearing bank and other borrowings	_	10,702,970	10,702,970
Lease liabilities	_	10,536	10,536
Notes payable	_	2,308,613	2,308,613
Derivative financial instruments Financial liabilities included in other payables and	16,766		16,766
accruals (excluding lease liabilities)	-	237,235	237,235
	16,766	13,259,354	13,276,120

## 31 December 2020

## Financial assets

	Financial assets at fair value through other comprehensive income HK\$'000	Financial assets at fair value through profit or loss designated as such upon initial recognition HK\$'000	Financial assets at amortised cost HK\$'000	Total HK\$'000
Equity investments designated at fair value				
through other comprehensive income	2,525,173	_	_	2,525,173
Debt investments at fair value through				
other comprehensive income	1,272,347	_	_	1,272,347
Trade receivables	_	_	13,557	13,557
Loans and interest receivables	_	-	309,169	309,169
Financial assets included in prepayments,			1 000 000	1 000 000
deposits and other receivables	_	_	1,228,833	1,228,833
Financial assets at fair value through profit or loss		2,225,520		2,225,520
Pledged deposits	_	2,223,320	26,427	26,427
Restricted bank balances	_	_	194,475	194,475
Cash and cash equivalents	_	_	5,528,650	5,528,650
oush and oush equivalents			5,520,030	5,525,656
	3,797,520	2,225,520	7,301,111	13,324,151

## 38. FINANCIAL INSTRUMENTS BY CATEGORY (continued)

## 31 December 2020 (continued)

#### Financial liabilities

	Financial liabilities at fair value through profit or loss HK\$'000	Financial liabilities at amortised cost HK\$'000	Total HK\$'000
Interest-bearing bank borrowings Lease liabilities Notes payable Derivative financial instruments Financial liabilities included in other payables and	- - 77,632	10,472,568 26,707 1,928,892	10,472,568 26,707 1,928,892 77,632
accruals (excluding lease liabilities)		257,842 12,686,009	257,842 12,763,641

#### 39. FAIR VALUE AND FAIR VALUE HIERARCHY OF FINANCIAL INSTRUMENTS

Management has assessed that the fair values of cash and cash equivalents, pledged deposits, restricted bank balances, trade receivables, financial assets included in prepayments, deposits and other receivables, loans and interest receivables, the current portion of financial liabilities included in other payables and accruals and the current portion of interest-bearing bank and other borrowings approximate to their carrying amounts largely due to the short term maturities of these instruments.

The Group's finance department headed by the directors of the Company is responsible for determining the policies and procedures for the fair value measurement of financial instruments. The financial controller reports directly to the directors of the Company and the audit committee. At each reporting date, the finance department analyses the movements in the values of financial instruments and determines the major inputs applied in the valuation. The valuation is reviewed and approved by the directors of the Company. The valuation process and results are discussed with the audit committee twice a year for interim and annual financial reporting.

The fair values of the financial assets and liabilities are included at the amount at which the instrument could be exchanged in a current transaction between willing parties, other than in a forced or liquidation sale. The following methods and assumptions were used to estimate the fair values:

The fair value of the non-current portion of interest-bearing bank and other borrowings, notes payable and the non-current portion of financial liabilities included in other payables have been calculated by discounting the expected future cash flows using rates currently available for instruments with similar terms, credit risk and remaining maturities. The Group's own non-performance risk for interest-bearing bank and other borrowings, notes payable and financial liabilities included in other payables as at 31 December 2021 was assessed to be insignificant. Management has assessed that the fair values of the non-current portion of interest-bearing bank and other borrowings, notes payable and financial liabilities included in other payables approximate to their carrying amounts.

The fair values of listed equity investments and debt investments are based on quoted market prices. The fair values of unlisted fund investments are derived from the net asset value per share of the investments or latest transaction prices. The fair value of the convertible loans has been estimated by using valuation technique based on assumptions that are not supported by observable market prices or rates. The directors of the Company believe that the estimated fair values which are recorded in the consolidated statement of financial position with net changes in fair value recognised in the statement of profit or loss or other comprehensive income, as appropriate, in the year ended 31 December 2021, are reasonable, and that they were the most appropriate values at the end of the reporting period.

The Group enters into derivative financial instruments with various counterparties, principally financial institutions with credit ratings ranging from A- to AA-. Derivative financial instruments, being interest rate swaps, are measured using valuation techniques similar to swap models, using present value calculations. The models incorporate various market observable inputs including the credit quality of counterparties and interest rate curves. The carrying amounts of interest rate swaps are the same as their fair values.

## 39. FAIR VALUE AND FAIR VALUE HIERARCHY OF FINANCIAL INSTRUMENTS

(continued)

As at 31 December 2021, the mark-to-market value of the derivative liability position is net of a credit valuation adjustment attributable to derivative counterparty default risk. The changes in counterparty credit risk had no material effect on the financial instruments recognised at fair value.

## Fair value hierarchy

The following tables illustrate the fair value measurement hierarchy of the Group's financial instruments:

	Fair va	lue measurement u	sing	
	Quoted prices in active markets (Level 1) HK\$'000	Significant observable inputs (Level 2) HK\$'000	Significant unobservable inputs (Level 3) HK\$'000	Total HK\$'000
Assets measured at fair value:				
As at 31 December 2021				
Financial assets at fair value through profit or loss: Listed equity investments	274,768	_	_	274,768
Unlisted fund investments		1,076,480	_	1,076,480
	274,768	1,076,480		1,351,248
As at 31 December 2020				
Financial assets at fair value through				
other comprehensive income: Listed equity investments Debt investments Financial assets at fair value through	2,525,173 -	_ 1,272,347	- -	2,525,173 1,272,347
profit or loss: Listed equity investments Unlisted fund investments Convertible loans	284,382 - -	1,850,497 -	- - 90,641	284,382 1,850,497 90,641
	2,809,555	3,122,844	90,641	6,023,040

#### 39. FAIR VALUE AND FAIR VALUE HIERARCHY OF FINANCIAL INSTRUMENTS

(continued)

Fair value hierarchy (continued)

Fair value measurement using significant observable inputs (Level 2) HK\$'000

77,632

#### Liabilities measured at fair value:

As at 31 December 2021

Derivative financial instruments

16,766

As at 31 December 2020

Derivative financial instruments

During the year, there were no transfers of fair value measurements between Level 1 and Level 2 for both financial

During the year, there were no transfers of fair value measurements between Level 1 and Level 2 for both financial assets and financial liabilities and no transfers into or out of Level 3 for both financial assets and financial liabilities (2020: Nil).

The movements in fair value measurements within Level 3 during the year are as follows:

	2021 HK\$'000	2020 HK\$'000
Financial assets at fair value through profit or loss:		
At 1 January Disposal	90,641 (64.690)	77,419 (9,301)
Total gains/(losses) recognised in the statement of profit or loss included in other income/expenses	(25,951)	22,523
At 31 December		90,641

## 40. FINANCIAL RISK MANAGEMENT OBJECTIVES AND POLICIES

The Group's principal financial instruments include financial assets at fair value through profit or loss, financial assets at fair value through other comprehensive income, derivative financial instruments, loans and interest receivables, trade receivables, deposits and other receivables, other payables, interest-bearing bank and other borrowings, notes payable, pledged deposits, restricted bank balances and cash and cash equivalents. Details of the major financial instruments and the Group's relevant accounting policies are disclosed in note 2.5 to the financial statements.

The main risks arising from the Group's financial instruments are interest rate risk, foreign currency risk, credit risk, equity price risk and liquidity risk. The directors of the Company review and agree policies for managing each of these risks and they are summarised below.

## 40. FINANCIAL RISK MANAGEMENT OBJECTIVES AND POLICIES (continued)

#### Interest rate risk

The Group's exposure to the risk of changes in market interest rates relates primarily to the Group's pledged deposits, restricted bank balances, cash and cash equivalents and bank and other borrowings with floating interest rates. The Group monitors the movement in interest rates on an ongoing basis and evaluates the exposure and the costs of available hedging for its debt obligations.

To manage its interest cost, the Group entered into interest rate swaps in which the Group agrees to exchange, at specified intervals, the difference between fixed and variable rate interest amounts calculated by reference to an agreed-upon notional principal amount. At 31 December 2021, after taking into the effect of the interest rate swaps, approximately 68% (2020: 72%) of the Group's interest-bearing bank and other borrowings bore interest at fixed rates.

The following table demonstrates the sensitivity to a reasonably possible change in interest rates, with all other variables held constant, of the Group's profit/loss before tax (through the impact on pledged deposits, restricted bank balances, cash and cash equivalents and bank and other borrowings with floating rates held by the Group at the end of the reporting period after taking into account the effect of the interest rate swaps). There is no material impact on other components of the Group's equity.

	Increase/ (decrease) in basis points	Decrease/ (increase) in loss before tax HK\$'000
<b>2021</b> HK\$ US\$ RMB GBP	100 100 100 100	26,138 20,175 899 (31,404)
HK\$ US\$ RMB GBP	(100) (100) (100) (100)	(26,138) (20,175) (899) 31,404
	Increase/ (decrease) in basis points	Increase/ (decrease) in profit before tax HK\$'000
2020 HK\$ US\$ RMB GBP	100 100 100 100	34,133 11,111 1,377 (18,353)
HK\$ US\$ RMB GBP	(100) (100) (100) (100)	(34,133) (11,111) (1,377) 18,353

## Foreign currency risk

The Group is exposed to currency risks primarily through business activities which give rise to receivables, payables and cash and bank balances that are denominated in currencies other than the functional currency of the operations to which the transactions relate.

The following table demonstrates the sensitivity at the end of the reporting period to a reasonably possible change in the exchange rates of currencies other than the functional currency of the operations, with all other variables held constant, of the Group's profit/loss before tax (due to changes in the fair values of monetary assets and liabilities).

	Increase/ (decrease) in rates	Decrease/ (increase) in loss before tax HK\$'000
2021  If HK\$ weakens against RMB  If HK\$ strengthens against RMB  If HK\$ weakens against GBP  If HK\$ strengthens against GBP  If HK\$ weakens against AUD  If HK\$ strengthens against AUD	10% (10%) 10% (10%) 10% (10%)	64,205 (64,205) (65,242) 65,242 6,621 (6,621)
	Increase/ (decrease) in rates	Increase/ (decrease) in profit before tax HK\$'000
2020 If HK\$ weakens against RMB If HK\$ strengthens against RMB If HK\$ weakens against GBP If HK\$ strengthens against GBP If HK\$ weakens against AUD If HK\$ strengthens against AUD	10% (10%) 10% (10%) 10% (10%)	67,351 (67,351) 47,476 (47,476) 9,065 (9,065)

Results of the analysis as presented in the above table represent the effects on profit/loss before tax of each of the Group's entities measured in the respective functional currencies, translated into Hong Kong dollars at the exchange rate ruling at the end of the reporting period for presentation purposes.

The sensitivity analysis assumes that the change in foreign exchange rates had been applied to re-measure those monetary assets and liabilities held by the Group which expose the Group to foreign currency risk at the end of the reporting period, including inter-company payables and receivables within the Group which are denominated in a currency other than the functional currencies of the lender or the borrower. The analysis excludes differences that would result from the translation of the financial statements of foreign operations into the Group's presentation currency.

## Credit risk

#### Maximum exposure and year-end staging

The tables below show the credit quality and the maximum exposure to credit risk based on the Group's credit policy, which is mainly based on past due information unless other information is available without undue cost or effort, and year-end staging classification as at 31 December. For listed debt investments, the Group also monitors them by using external credit ratings. The amounts presented are gross carrying amounts for financial assets.

As at 31 December 2021

	12-month ECLs		Lifetime ECLs		
	Stage 1 HK\$'000	Stage 2 HK\$'000	Stage 3 HK\$'000	Simplified approach HK\$'000	Total HK\$'000
Trade receivables Loans and interest receivables Financial assets included in prepayments,	52,469	- -	- -	21,690 -	21,690 52,469
deposits and other receivables  – Normal*	10,038	_	_	_	10,038
– Doubtful*	_	1,444,056	_	_	1,444,056
Pledged deposits	574,581	_	-	-	574,581
Restricted bank balances Cash and cash equivalents	88,202 4,357,747	_	_	_	88,202 4,357,747
Gash and each equivalence	1,007,717				1,007,717
	5,083,037	1,444,056	-	21,690	6,548,783
As at 31 December 2020	12-month ECLs		Lifetime ECLs		
	Stage 1 HK\$'000	Stage 2 HK\$'000	Stage 3 HK\$'000	Simplified approach HK\$'000	Total HK\$'000
Debt investments at fair value through other comprehensive income  – Credit rating of B  Trade receivables  Loans and interest receivables	1,272,347 - 317,270	-	- - -	13,557	1,272,347 13,557 317,270
Financial assets included in prepayments, deposits and other receivables  - Normal*	1,231,366				1,231,366
Pledged deposits	26,427	_	_	_	26,427
Restricted bank balances	194,475	_	_	_	194,475
Cash and cash equivalents	5,528,650	_		_	5,528,650
	8,570,535	_	-	13,557	8,584,092

<sup>\*</sup> The credit quality of the financial assets included in prepayments, deposits and other receivables is considered to be "normal" when they are not past due and there is no information indicating that the financial assets had a significant increase in credit risk since initial recognition. Otherwise, the credit quality of the financial assets is considered to be "doubtful".

## 40. FINANCIAL RISK MANAGEMENT OBJECTIVES AND POLICIES (continued)

## **Equity price risk**

Equity price risk is the risk that the fair values of equity securities decrease as a result of changes in the levels of equity indices and the value of individual securities. The Group is exposed to equity price risk arising from individual listed equity investments included in financial assets at fair value through profit or loss (note 20) and financial assets at fair value through other comprehensive income (note 19) as at 31 December 2021. The Group's listed investments are listed on the Stock Exchange and are valued at quoted market prices at the end of the reporting period.

The market equity index for the Stock Exchange at the close of business of the nearest trading day in the year to the end of the reporting period, and its respective highest and lowest points during the year are as follows:

	31 December 2021	High/low 2021	31 December 2020	High/low 2020
Hong Kong – Hang Seng Index	23,398	31,183/22,665	27,231	29,175/21,139

The following table demonstrates the sensitivity to every 10% decrease (2020: 10% decrease) in the fair values of the listed equity investments, with all other variables held constant and before any impact on tax, based on their carrying amounts at the end of the reporting period. For the purpose of this analysis, for the listed equity investments included in financial assets at fair value through other comprehensive income, the impact is deemed to be on the fair value reserve (non-recycling).

		Carrying amount of equity investments	Increase in loss before tax
		HK\$'000	HK\$'000
2021			
Equity investments listed in Hong Kong:  - Financial assets at fair value through profit or loss		274,768	(27,477)
	Carrying amount of equity investments HK\$'000	Decrease in profit before tax HK\$'000	Decrease in other components of equity HK\$'000
2020			
Equity investments listed in Hong Kong:  - Financial assets at fair value through profit or loss  - Financial assets at fair value through other	284,382	(28,438)	-
comprehensive income	2,525,173		(252,517)
Total	2,809,555	(28,438)	(252,517)

The Group's management manages the above exposure by maintaining a well-diversified investment portfolio.

## Liquidity risk

Management of the Group aims to maintain sufficient cash and cash equivalents and available funding through an adequate amount of committed credit facilities to meet its projected cash flows from operations.

The maturity profile of the Group's non-derivative financial liabilities as at the end of the reporting period, based on the contractual undiscounted payments (including interest payments computed using contractual rates or, if floating, based on rates current at the end of the reporting period) and the earliest date the Group can be required to pay, was as follows:

2021				
On demand HK\$'000	Within 1 year HK\$'000	1 to 2 years HK\$'000	3 to 5 years HK\$'000	Total HK\$'000
536,900 - -	8,817,186 7,253 120,900	86,692 1,538 120,900	1,444,040 2,178 2,566,800	10,884,818 10,969 2,808,600
130,901	106,334	-	-	237,235
667,801	9,051,673	209,130	4,013,018	13,941,622
5,655,314	-	-	-	5,655,314
		2020		
On demand HK\$'000	Within 1 year HK\$'000	1 to 2 years HK\$'000	3 to 5 years HK\$'000	Total HK\$'000
22,750 - -	699,211 16,880 123,031	10,071,345 7,258 1,999,016	3,728 -	10,793,306 27,866 2,122,047
157,833	100,009	-	_	257,842
180,583	939,131	12,077,619	3,728	13,201,061
4,362,904	-	-	-	4,362,904
	HK\$'000  536,900   130,901  667,801  5,655,314  On demand HK\$'000  22,750   157,833  180,583	On demand HK\$'000  536,900 8,817,186 - 7,253 - 120,900  130,901 106,334  667,801 9,051,673  5,655,314  On demand HK\$'000  22,750 699,211 - 16,880 - 123,031  157,833 100,009  180,583 939,131	On demand HK\$'000         Within 1 year HK\$'000         1 to 2 years HK\$'000           536,900         8,817,186 7,253 1,538 120,900         120,900           130,901         106,334 -         -           667,801         9,051,673         209,130           5,655,314         -         -           On demand HK\$'000         1 year years HK\$'000         HK\$'000           22,750         699,211 16,880 7,258 123,031 1,999,016         1,999,016           157,833         100,009         -           180,583         939,131         12,077,619	On demand HK\$'000         Within 1 year years years HK\$'000         1 year years HK\$'000         3 to 5 years years years HK\$'000           536,900         8,817,186

#### Note:

As at 31 December 2021, included in interest-bearing bank and other borrowings of the Group are term loan of principal amount of HK\$10,500,000 and revolving loan of principal amount of HK\$526,400,000, of which the respective loan agreements contain a repayment on demand clause giving the banks the unconditional right to call in the loans at any time and therefore, for the purpose of the above maturity profile, the total amount is classified as "on demand" and these loans will be repaid within one year in accordance with the maturity dates as set out in the respective loan agreements.

As at 31 December 2020, included in interest-bearing bank borrowings of the Group are term loans with an aggregate principal amount of HK\$22,750,000, of which the respective loan agreements contain a repayment on demand clause giving the banks the unconditional right to call in the loans at any time and therefore, for the purpose of the above maturity profile, the total amount is classified as "on demand". Notwithstanding the above clause, the directors do not believe that these bank loans will be called in their entirety within 12 months, and they consider that the loans will be repaid in accordance with the maturity dates as set out in the respective loan agreements. This evaluation was made considering: the financial position of the Group at the date of approval of the consolidated financial statements; the Group's compliance with the loan covenants; the lack of events of default, and the fact that the Group has made all previously scheduled repayments on time.

## Liquidity risk (continued)

Note: (continued)

In accordance with the terms of the bank loans, the contractual undiscounted payments (including interest payments computed using contractual rates or, if floating, based on rates current at the end of the reporting period) are as follows:

	Within 1 year HK\$'000	1 to 2 years HK\$'000	3 to 5 years HK\$'000	Total HK\$'000
31 December 2021	537,251	-	_	537,251
31 December 2020	12,475	10,551	_	23,026

## Interest rate benchmark reform

As at 31 December 2021, the Group had certain interest-bearing bank borrowings and interest rate swaps denominated in GBP. The interest rates of these instruments are based on LIBOR, which will cease to be published in the future. Replacement of the benchmark rates of these instruments from LIBOR to an RFR is expected upon the refinancing of corresponding bank borrowings. During the transition, the Group is exposed to the following risks:

- Parties to the contract may not reach agreement in a timely manner as any changes to the contractual terms require the agreement of all parties to the contract;
- Additional time may be needed for the parties to the contract to reach agreement as they may renegotiate
  terms which are not part of the interest rate benchmark reform (e.g., changing the credit spread of the bank
  borrowings due to changes in credit risk of the Group); and
- The existing fallback clause included in the instruments may not be adequate to facilitate a transition to a suitable RFR.

The Group will continue to monitor the development of the reform and take proactive measures for a smooth transition.

The information about financial instruments based on an interbank offered rate that has yet to transition to an alternative benchmark rate is as follows:

## As at 31 December 2021

	Non-derivative financial liabilities – carrying value HK\$'000	Derivatives – nominal amount HK\$'000
Interest-bearing bank borrowings  – GBP LIBOR	6,531,111	-
Interest rate swap – GBP LIBOR	-	5,242,944
	6,531,111	5,242,944

## Capital management

The primary objective of the Group's capital management is to ensure that it maintains a strong credit rating and healthy capital ratios in order to support its business and maximise shareholders' value.

The Group manages its capital structure and makes adjustments to it in light of changes in economic conditions. To maintain or adjust the capital structure, the Group may adjust the dividend payment to shareholders or issue new shares. No changes were made in the objectives, policies or processes for managing capital during the years ended 31 December 2021 and 2020.

The Group monitors capital using a net gearing ratio, which is net debts divided by equity attributable to owners of the parent. Net debts include interest-bearing bank and other borrowings and notes payable, less cash and bank balances and time deposits. The net gearing ratios as at the end of the reporting periods were as follows:

	2021 HK\$'000	2020 HK\$'000
Interest-bearing bank and other borrowings (note 27) Notes payable (note 28) Less: Cash and bank balances, time deposits and	10,702,970 2,308,613	10,472,568 1,928,892
deposits with brokerage companies (note 24)	(5,020,530)	(5,749,552)
Net debts	7,991,053	6,651,908
Equity attributable to ordinary equity holders of the parent	18,440,423	20,414,273
Net gearing ratio	43.3%	32.6%

#### 41. EVENTS AFTER REPORTING PERIOD

- (a) On 1 March 2022, the Group has refinanced a loan of HK\$6,373,651,000 pledged by an investment property with banks for a period of five years.
- (b) On 28 January 2022, Rapid Joy Limited, an indirect wholly-owned subsidiary of the Company, entered into a shareholders' agreement with Ultimate Solution Holdings Limited, an indirect wholly-owned subsidiary of CSI Properties Limited ("CSI"), to form a joint venture company, Land Magic Investments Limited ("Land Magic"). The Company and CSI owns 80% and 20% of the issued shares of Land Magic respectively.

On the same day, Land Magic as purchaser, and the Company and CSI as the purchaser's guarantors entered into a sale and purchase agreement for the acquisition of (i) 40% of the entire issued share capital ("Sale Shares") of Superb Land Limited ("Superb Land"), which indirectly holds 15 Shouson Hill Road West, Hong Kong; and (ii) the shareholders' loan owed by Superb Land to Shimao HK Management Company Limited amounted to HK\$1,001,413,000 ("Sale Loan"). The consideration for the Sale Shares and Sale Loan amounted to HK\$1,046,997,000. The Company also executed a deed of guarantee in favour of a bank to guarantee up to 32%, which is the indirect interest in the Superb Land, of term loan facilities and revolving credit facility in an aggregate amount of approximately HK\$2,330 million. Further details of the proposed transaction are set out in the Company's announcement dated on 28 January 2022.

#### 42. COMPARATIVE AMOUNTS

Certain comparative amounts have been reclassified and re-presented to conform with the current year's presentation and disclosures.

# **Notes to Financial Statements**

31 December 2021

## 43. STATEMENT OF FINANCIAL POSITION OF THE COMPANY

Information about the statement of financial position of the Company at the end of the reporting period is as follows:

	2021 HK\$'000	2020 HK\$'000
NON-CURRENT ASSETS		
Property and equipment	22	29
Golf club membership	10,540	10,540
Investments in subsidiaries	1,000,390	1,000,390
Total non-current assets	1,010,952	1,010,959
CURRENT ASSETS		
Prepayments, deposits and other receivables	938	744
Due from subsidiaries	13,327,135	13,929,656
Cash and cash equivalents	281	154
Total current assets	13,328,354	13,930,554
CURRENT LIABILITIES	49.224	4C E2C
Other payables and accruals Interest-bearing bank borrowings	48,234 1,829,127	46,536 442,792
Therest searing sam somewings	1,023,127	112,732
Total current liabilities	1,877,361	489,328
NET CURRENT ASSETS	11,450,993	13,441,226
HET CORREINT ASSETS	11,430,333	15,441,220
TOTAL ASSETS LESS CURRENT LIABILITIES	12,461,945	14,452,185
NON CURRENT LIABILITIES		
NON-CURRENT LIABILITIES Interest-bearing bank borrowings	_	1,829,127
interest-bearing bank borrowings	<del>_</del>	1,025,127
Net assets	12,461,945	12,623,058
EQUITY		
Issued capital	388,233	388.233
Reserves (Note)	12,073,712	12,234,825
Total equity	12,461,945	12,623,058

Cheung Chung Kiu Director

**Lam How Mun Peter** *Director* 

## 43. STATEMENT OF FINANCIAL POSITION OF THE COMPANY (continued)

Note:

A summary of the Company's reserves is as follows:

	Share premium account HK\$'000	Share option reserve HK\$'000	Retained profits HK\$'000	Total HK\$'000
At 1 January 2020	11,977,078	138,819	278,029	12,393,926
Total comprehensive loss for the year Final 2019 dividend approved Lapse of share options	- - -	- - (138,819)	(81,454) (77,647) 138,819	(81,454) (77,647)
At 31 December 2020 and 1 January 2021	11,977,078	-	257,747	12,234,825
Total comprehensive loss for the year Final 2020 dividend approved	- -	- -	(83,466) (77,647)	(83,466) (77,647)
At 31 December 2021	11,977,078	_	96,634	12,073,712

The share option reserve comprises the fair value of share options granted which are yet to be exercised, as further explained in the accounting policy for share-based payments in note 2.5 to the financial statements. The amount will either be transferred to the share premium account when the related options are exercised, or be transferred to retained profits should the related options expire or be forfeited after the vesting period.

## 44. APPROVAL OF THE FINANCIAL STATEMENTS

The financial statements were approved and authorised for issue by the Board on 22 March 2022.

# **Five-Year Financial Summary**

A summary of the results and of the assets and liabilities of the Group for the last five financial years as extracted from the published audited financial statements is set out below.

## **RESULTS**

Year ended 31 December				
2021	2020	2019	2018	2017
HK\$'000	HK\$'000	HK\$'000	HK\$'000	HK\$'000
648,051	588,815	564,636	651,104	464,561
(93,053)	622,201	401,766	190,570	303,493
583,132	(34,033)	12,257	(19,471)	(11,617)
490.079	588.168	414.023	171.099	291,876
	HK\$'000 648,051 (93,053)	2021 2020 HK\$'000 HK\$'000 648,051 588,815 (93,053) 622,201 583,132 (34,033)	2021 2020 2019 HK\$'000 HK\$'000 HK\$'000 648,051 588,815 564,636 (93,053) 622,201 401,766 583,132 (34,033) 12,257	2021       2020       2019       2018         HK\$'000       HK\$'000       HK\$'000       HK\$'000         648,051       588,815       564,636       651,104         (93,053)       622,201       401,766       190,570         583,132       (34,033)       12,257       (19,471)

## **ASSETS AND LIABILITIES**

	At 31 December				
	2021	2020	2019	2018	2017
	HK\$'000	HK\$'000	HK\$'000	HK\$'000	HK\$'000
	Τπιφ σσσ	ΤΠΦ 000	ΤΠΦ 000	ΤΠΦ 000	1114 000
Property and equipment	177,527	249.204	301,405	105.681	99,815
Investment properties	15,239,280	15,327,772	14.902.298	14,394,511	15,228,933
Golf club membership			14,902,298	14,394,511	10,540
The state of the s	10,540	10,540	- /	- /	
Investments in joint ventures	7,254,252	4,700,270	2,589,186	2,736,999	3,358,046
Investments in associates	1,420,141	517,938	574,221	914,929	227,116
Financial assets at fair value through					
other comprehensive income	-	2,842,090	816,872	1,291,140	_
Financial assets at fair value through					
profit or loss	-	1,850,497	605,720	1,445,963	_
Available-for-sale investments	_	_	_	_	2,687,399
Prepayments, deposits and					
other receivables	814,008	5,567	8,052	280,808	_
Derivative financial instruments	_	_	3,247	72,394	44,739
Deferred tax assets	8,766	986	2,312	4,938	,
Non-current assets	24,924,514	25,504,864	19,813,853	21,257,903	21,656,588
Trem darrent desets		20,001,001	13,010,000	21,207,300	
Current assets	7,038,246	8,635,663	9,665,082	7,180,954	10,514,449
Current liabilities	, ,		, ,	, ,	
Current habilities	(9,721,532)	(1,771,932)	(2,134,276)	(3,567,258)	(8,837,617)
Net current assets/(liabilities)	(2,683,286)	6,863,731	7,530,806	3,613,696	1,676,832
Non-current liabilities	(3,800,805)	(11,954,322)	(9,838,271)	(7,748,109)	(6,487,671)
Equity attributable to ordinary equity					
holders of the parent	18,440,423	20,414,273	17,506,388	17,123,490	16,845,749
	, ,				

# **Property Portfolio**

## PROPERTY INTEREST HELD BY THE GROUP FOR INVESTMENT

		Attributable				
Property Name	Property Location	Usage	Area (sqf)	Tenure	Interest	
One Kingdom Street	One Kingdom Street, London W2 6BD, United Kingdom	Office and Car parking spaces	265,000	Freehold Interest	100%	
The Leadenhall Building	122 Leadenhall Street, London EC3V 4AB, United Kingdom	Office, Retail and Car parking spaces	610,000	Freehold Interest	100%	

## **Definitions**

"AGM" the annual general meeting of the Company to be held on 19 May 2022

"AUD" Australian dollars, the lawful currency of Australia

"Australia" the Commonwealth of Australia

"Board" the board of Directors

"Bye-laws" the bye-laws of the Company

"CG Code" Corporate Governance Code as set out in Appendix 14 to the Listing Rules

"Companies Act" Companies Act 1981 of Bermuda as amended from time to time

"Company" C C Land Holdings Limited

"Director(s)" the director(s) of the Company

"ESG" Environmental, Social and Governance

"GBP" British Pound Sterling, the lawful currency of the United Kingdom of Great

Britain and Northern Ireland

"Group" the Company and its subsidiaries

"HIBOR" Hong Kong Interbank Offered Rate

"HK\$" or "HKD" Hong Kong dollars, the lawful currency of Hong Kong

"Hong Kong" or "HKSAR" the Hong Kong Special Administrative Region of the PRC

"kWh" Kilowatt hour

"LIBOR" London Interbank Offered Rate

"Listing Rules" the Rules Governing the Listing of Securities on the Stock Exchange

"Model Code" Model Code for Securities Transactions by Directors of Listed Issuers as set out

in the Appendix 10 to the Listing Rules

"PRC" or "China" or The People's Republic of China

"Mainland China"

"RMB" Renminbi, the lawful currency of the PRC

"SFO" Securities and Futures Ordinance (Chapter 571 of the Laws of Hong Kong)

"SGM" the special general meeting of the Company

"sqf" square feet

"Stock Exchange" The Stock Exchange of Hong Kong Limited

"UK" United Kingdom, the United Kingdom of Great Britain and Northern Ireland

"US\$" or "USD" United States dollars, the lawful currency of the United States of America

"%" per cent